

।। सिध्दिरनेकान्तात्।।

Anekant Education Society's

# **TULJARAM CHATURCHAND COLLEGE**

of Arts, Science and Commerce, Baramati - 413102.

Dist. Pune. Maharashtra, India.

**Empowered Autonomous Status** 

E-mail: principal.tccollege@gmail.com

Religious Minority Institute

NAAC Reaccredited 'A+' Grade, CGPA 3.55

NAAC-SSR

Cycle IV

2019 - 2024

Criterion-VI: Governance, leadership, and management

6.5.2 Q<sub>1</sub>M The institution reviews its teaching-learning process, structures and methodologies of operation and learning outcomes at periodic intervals through its IQAC as per norms

Attainment of Learning Outcomes 2022-23



# Tuljaram Chaturchand College of Arts, Science & Commerce, Baramati (Autonomous) Course and Program Outcome Attainment

### Department of BBA

**Under Graduate Program: BBA** 

| Sem | Course<br>Code | Course Title                             | Total No.of<br>Students | % of<br>Students<br>above 60<br>%<br>in ESE | Level of<br>Attainment<br>ESE | 60 %<br>Attainment<br>Level in<br>end⊪term<br>exam (I) | % of<br>Students<br>above 60<br>% in CIA | Level of<br>Attain<br>ment<br>CIA | 40 %<br>Attainment<br>Level in<br>CIA<br>exam (II) | Attain<br>ment of<br>Course<br>(I+II) |
|-----|----------------|--|-------------------------|---|-------------------------------|--|--|-----------------------------------|--|---------------------------------------|
| V   | BBA3501        | SUPPLY CHAIN LOGISTIC MANAGEMENT         | 71                      | 59.15                                       | 2                             | 1.2  | 97.18                                    | 3                                 | 1.2  | 2.4                                   |
|     | BBA3502        | ENTREPRENEURSHIP DEVELOPMENT             | 71                      | 52.11                                       | 2                             | 1.2  | 78.87                                    | 3                                 | 1.2  | 2.4                                   |
|     | BBA3503        | BUSINESS LAW                             | 71                      | 16.9  | 1                             | 0.6  | 76.06                                    | 3                                 | 1.2  | 1.8                                   |
|     | BBA3504        | RESEARCH METHODOLOGY                     | 71                      | 69.01                                       | 3                             | 1.8  | 98.59                                    | 3                                 | 1.2  | 3                                     |
|     | BBA3505(A)     | HUMAN RESOURCE MANAGEMENT-I              | 20                      | 65  | 3                             | 1.8  | 80                                       | 3                                 | 1.2  | 3                                     |
|     | BBA3505(B)     | FINANCIAL MANAGEMENT-I                   | 33                      | 42.42                                       | 2                             | 1.2  | 96.97                                    | 3                                 | 1.2  | 2.4                                   |
|     | BBA3505(C)     | MARKETING MANAGEMENT-I                   | 18                      | 61.11                                       | 3                             | 1.8  | 100                                      | 3                                 | 1.2  | 3                                     |
|     | BBA3506(A)     | HUMAN RESOURCE MANAGEMENT-II             | 20                      | 45  | 2                             | 1.2  | 95                                       | 3                                 | 1.2  | 2.4                                   |
|     | BBA3506(B)     | FINANCIAL MANAGEMENT-II                  | 33                      | 63.64                                       | 3                             | 1.8  | 96.97                                    | 3                                 | 1.2  | 3                                     |
|     | BBA3506(C)     | MARKETING MANAGEMENT-II                  | 18                      | 50  | 2                             | 1.2  | 55.56                                    | 2                                 | 0.8  | 2                                     |
|     | BBA3507(A)     | HUMAN RESOURCE MANAGEMENT PROJECT        | 20                      | 100   | 3                             | 1.8  | NA                                       | NA                                | NA   | 1.8                                   |
|     | BBA3507(B)     | FINANCE PROJECT                          | 33                      | 100   | 3                             | 1.8  | NA                                       | NA                                | NA   | 1.8                                   |
|     | BBA3507(C)     | MARKETING PROJECT                        | 18                      | 94.44                                       | 3                             | 1.8  | NA                                       | NA                                | NA   | 1.8                                   |
| VI  | BBA3601        | BUSINESS PLANNING AND PROJECT MANAGEMENT | 71                      | 49.3  | 2                             | 1.2  | 95.77                                    | 3                                 | 1.2  | 2.4                                   |
|     | BBA3602        | MANAGEMENT CONTROL SYSTEM                | 71                      | 57.75                                       | 2                             | 1.2  | 67.61                                    | 3                                 | 1.2  | 2.4                                   |
|     | BBA3603        | E- BUSINESS                              | 71                      | 42.25                                       | 2                             | 1.2  | 84.51                                    | 3                                 | 1.2  | 2.4                                   |
|     | BBA3604        | BUSINESS ANALYTICS                       | 71                      | 78.87                                       | 3                             | 1.8  | 98.59                                    | 3                                 | 1.2  | 3                                     |
|     | BBA3605(A)     | HUMAN RESOURCE MANAGEMENT-I              | 20                      | 15  | 1                             | 0.6  | 80                                       | 3                                 | 1.2  | 1.8                                   |
|     | BBA3605(B)     | FINANCIAL MANAGEMENT-I                   | 33                      | 75.76                                       | 3                             | 1.8  | 100                                      | 3                                 | 1.2  | 3                                     |
|     |                |  |                         |   |                               |  |  |                                   |  |                                       |

| VI | BBA3605(C) | MARKETING MANAGEMENT-I            | 18    | 50      | 2    | 1.2  | 94.44  | 3    | 1.2  | 2.4  |
|----|------------|-----------------------------------|-------|---------|------|------|--------|------|------|------|
|    | BBA3606(A) | HUMAN RESOURCE MANAGEMENT-II      | 20    | 15      | 1    | 0.6  | 80     | 3    | 1.2  | 1.8  |
|    | BBA3606(B) | FINANCIAL MANAGEMENT-II           | 33    | 93.94   | 3    | 1.8  | 72.73  | 3    | 1.2  | 3    |
|    | BBA3606(C) | MARKETING MANAGEMENT-II           | 18    | 72.22   | 3    | 1.8  | 50     | 2    | 0.8  | 2.6  |
|    | BBA3607(A) | HUMAN RESOURCE MANAGEMENT PROJECT | 20    | 100     | 3    | 1.8  | NA     | NA   | NA   | 1.8  |
|    | BBA3607(B) | FINANCIAL PROJECT                 | 33    | 100     | 3    | 1.8  | NA     | NA   | NA   | 1.8  |
|    | BBA3607(C) | MARKETING PROJECT                 | 18    | 94.44   | 3    | 1.8  | NA     | NA   | NA   | 1.8  |
|    |            | Total                             | 994   | 1663.31 | 63   | 37.8 | 698.85 | 58   | 23.2 | 61   |
|    |            | Average                           | 38.23 | 63.97   | 2.42 | 1.45 | 65.34  | 2.23 | 0.89 | 2.35 |



|         | Levels of End Semester Examination                      |  |  |  |  |  |
|---------|---|--|--|--|--|--|
| Level 1 | Below 40 % of students scoring more than average marks  |  |  |  |  |  |
| Level 2 | 40-59.99 % of students scored more than average marks   |  |  |  |  |  |
| Level 3 | 60 % and above students scoring more than average marks |  |  |  |  |  |
|         | Levels of Continuous Internal Assessment                |  |  |  |  |  |
| Level 1 | Below 40 % of students scoring more than average marks  |  |  |  |  |  |
| Level 2 | 40-59.99 % of students scoring more than average marks  |  |  |  |  |  |
| Level 3 | 60 % and above students scoring more than average marks |  |  |  |  |  |

| Average<br>Attainment by<br>Direct Method | Average<br>Attainment by<br>Indirect Method | 70% of<br>Average<br>Attainment by<br>direct method | 30 % of Average<br>Attainment by<br>indirect method | Average | Attainment Level |
|---|---|---|---|---------|------------------|
| 2.35                                      | 3   | 1.64  | 0.9   | 2.54    | 5                |

| Program<br>Outcome Level | Target<br>Attainment |
|--------------------------|----------------------|
| Level 1                  | 0.5 - 1.0            |
| Level 2                  | 1.0 - 1.5            |
| Level 3                  | 1.5 - 2.0            |
| Level 4                  | 2.0 - 2.5            |
| Level 5                  | 2.5 - 3.0            |



# Tuljaram Chaturchand College of Arts, Science & Commerce, Baramati (Autonomous) Course and Program Outcome Attainment

# Department of BCA

#### **Under Graduate Program : BCA**


#### Attainment of Course Outcomes (Direct Attainment) for Academic Year 2022 - 2023

| Sem | Course<br>Code | Course Title                    | Total No.of<br>Students | % of<br>Students<br>above 60<br>%<br>in ESE | Level of<br>Attainment<br>ESE | 60 %<br>Attainment<br>Level in<br>endliterm<br>exam (I) | % of<br>Students<br>above 60<br>% in CIA | Level of<br>Attain<br>ment<br>CIA | 40 %<br>Attainment<br>Level in<br>CIA<br>exam (II) | Attain<br>ment of<br>Course<br>(I+II) |
|-----|----------------|---------------------------------|-------------------------|---|-------------------------------|---|--|-----------------------------------|--|---------------------------------------|
| ٧   | BCA3501        | ANDROID APPLICATION PROGRAMMING | 73                      | 9.59  | 1                             | 0.6   | 57.53                                    | 2                                 | 0.8  | 1.4                                   |
|     | BCA3502        | .NET PROGRAMMING                | 73                      | 9.59  | 1                             | 0.6   | 94.52                                    | 3                                 | 1.2  | 1.8                                   |
|     | BCA3503(A)     | CLOUD COMPUTING                 | 73                      | 2.74  | 1                             | 0.6   | 42.47                                    | 2                                 | 0.8  | 1.4                                   |
|     | BCA3504(B)     | MACHINE LEARNING                | 73                      | 9.59  | 1                             | 0.6   | 91.78                                    | 3                                 | 1.2  | 1.8                                   |
|     | BCA3505        | PROJECT                         | 73                      | 100   | 3                             | 1.8   | NA                                       | NA                                | NA   | 1.8                                   |
|     | BCA3506        | PRACTICAL-I                     | 73                      | 71.23                                       | 3                             | 1.8   | 57.53                                    | 2                                 | 0.8  | 2.6                                   |
|     | BCA3507        | PRACTICAL – II                  | 73                      | 76.71                                       | 3                             | 1.8   | 50.68                                    | 2                                 | 0.8  | 2.6                                   |
|     | BCA3508        | PRACTICAL-III                   | 73                      | 75.34                                       | 3                             | 1.8   | 87.67                                    | 3                                 | 1.2  | 3                                     |
| VI  | BCA3601        | DATA ANALYTICS USING PYTHON     | 73                      | 5.48  | 1                             | 0.6   | 86.3                                     | 3                                 | 1.2  | 1.8                                   |
|     | BCA3602        | NOSQL DATABASES                 | 73                      | 20.55                                       | 1                             | 0.6   | 89.04                                    | 3                                 | 1.2  | 1.8                                   |
|     | BCA3603(A)     | BIG DATA                        | 73                      | 15.07                                       | 1                             | 0.6   | 80.82                                    | 3                                 | 1.2  | 1.8                                   |
|     | BCA3604(A)     | DATA MINING                     | 73                      | 23.29                                       | 1                             | 0.6   | 54.79                                    | 2                                 | 0.8  | 1.4                                   |
|     | BCA3605        | PROJECT                         | 73                      | 98.63                                       | 3                             | 1.8   | NA                                       | NA                                | NA   | 1.8                                   |
|     | BCA3606        | PRACTICAL - I                   | 73                      | 95.89                                       | 3                             | 1.8   | 91.78                                    | 3                                 | 1.2  | 3                                     |
|     | BCA3607        | PRACTICAL – II                  | 73                      | 82.19                                       | 3                             | 1.8   | 80.82                                    | 3                                 | 1.2  | 3                                     |
|     |                | Total                           | 1095                    | 695.89                                      | 29                            | 17.4  | 965.73                                   | 34                                | 13.6   | 31                                    |
|     |                | Average                         | 73                      | 46.39                                       | 1.93                          | 1.16  | 64.38                                    | 2.27                              | 0.91   | 2.07                                  |

|         | Levels of End Semester Examination                         |  |  |  |  |  |
|---------|--|--|--|--|--|--|
| Level 1 | I 1 Below 40 % of students scoring more than average marks |  |  |  |  |  |
| Level 2 | 40-59.99 % of students scored more than average marks      |  |  |  |  |  |
| Level 3 | 60 % and above students scoring more than average marks    |  |  |  |  |  |
|         | Levels of Continuous Internal Assessment                   |  |  |  |  |  |
| Level 1 | Below 40 % of students scoring more than average marks     |  |  |  |  |  |
| Level 2 | 40-59.99 % of students scoring more than average marks     |  |  |  |  |  |
| Level 3 | 60 % and above students scoring more than average marks    |  |  |  |  |  |

| Average<br>Attainment by<br>Direct Method | Average<br>Attainment by<br>Indirect Method | 70% of<br>Average<br>Attainment by<br>direct method | 30 % of Average<br>Attainment by<br>indirect method | Average | Attainment Level |
|---|---|---|---|---------|------------------|
| 2.07                                      | 3   | 1.45  | 0.9   | 2.35    | 4                |

| Program<br>Outcome Level | Target<br>Attainment |
|--------------------------|----------------------|
| Level 1                  | 0.5 - 1.0            |
| Level 2                  | 1.0 - 1.5            |
| Level 3                  | 1.5 - 2.0            |
| Level 4                  | 2.0 - 2.5            |
| Level 5                  | 2.5 - 3.0            |



### Tuljaram Chaturchand College of Arts, Science & Commerce, Baramati (Autonomous)

## **Course and Program Outcome Attainment**

#### **Department of Dairy Technology**

# **Under Graduate Program : B.Voc. Dairy Technology**


| Sem | Course<br>Code | Course Title                             | Total No.of<br>Students | % of<br>Students<br>above 60<br>%<br>in ESE | Level of<br>Attainment<br>ESE | 60 %<br>Attainment<br>Level in<br>enditerm<br>exam (I) | % of<br>Students<br>above 60<br>% in CIA | Level of<br>Attain<br>ment<br>CIA | 40 %<br>Attainment<br>Level in<br>CIA<br>exam (II) | Attain<br>ment of<br>Course<br>(I+II) |
|-----|----------------|--|-------------------------|---|-------------------------------|--|--|-----------------------------------|--|---------------------------------------|
| ٧   | DT-501 T       | QUALITY ASSURANCE AND WASTE MANAGEMENT   | 45                      | 53.33                                       | 2                             | 1.2  | 84.44                                    | 3                                 | 1.2  | 2.4                                   |
|     | DT-502 T       | FAT RICH MILK PRODUCTS                   | 45                      | 71.11                                       | 3                             | 1.8  | 88.89                                    | 3                                 | 1.2  | 3                                     |
|     | DT-503 T       | DAIRY PLANT MANAGEMENT                   | 45                      | 35.56                                       | 1                             | 0.6  | 42.22                                    | 2                                 | 0.8  | 1.4                                   |
|     | DT-5.1 P       | QUALITY ASSURANCE AND WASTE MANAGEMENT-I | 45                      | 66.67                                       | 3                             | 1.8  | 51.11                                    | 2                                 | 0.8  | 2.6                                   |
|     | DT-5.2 P       | FAT RICH MILK PRODUCTS-I                 | 45                      | 68.89                                       | 3                             | 1.8  | 64.44                                    | 3                                 | 1.2  | 3                                     |
|     | DT-5.3 P       | PROJECT                                  | 45                      | 91.11                                       | 3                             | 1.8  | 62.22                                    | 3                                 | 1.2  | 3                                     |
| VI  | DT-601 T       | DAIRY PRODUCT DEVELOPMENT                | 45                      | 84.44                                       | 3                             | 1.8  | 73.33                                    | 3                                 | 1.2  | 3                                     |
|     | DT-602 T       | PACKAGING TECHNOLOGY                     | 45                      | 53.33                                       | 2                             | 1.2  | 44.44                                    | 2                                 | 0.8  | 2                                     |
|     | DT-603 T       | ENTREPRENEURSHIP DEVELOPMENT             | 45                      | 77.78                                       | 3                             | 1.8  | 82.22                                    | 3                                 | 1.2  | 3                                     |
|     | DT-6.1 P       | DAIRY PRODUCT DEVELOPMENT-I              | 45                      | 84.44                                       | 3                             | 1.8  | 53.33                                    | 2                                 | 0.8  | 2.6                                   |
|     | DT-6.2 P       | PACKAGING TECHNOLOGY-I                   | 45                      | 26.67                                       | 1                             | 0.6  | 28.89                                    | 1                                 | 0.4  | 1                                     |
|     | DT-6.3 P       | IN-PLANT TRAINING                        | 45                      | 95.56                                       | 3                             | 1.8  | 84.44                                    | 3                                 | 1.2  | 3                                     |
|     |                | Total                                    | 540                     | 808.89                                      | 30                            | 18   | 759.97                                   | 30                                | 12   | 30                                    |
|     |                | Average                                  | 45                      | 67.41                                       | 2.5                           | 1.5  | 63.33                                    | 2.5                               | 1  | 2.5                                   |



|         | Levels of End Semester Examination                      |  |  |  |  |  |
|---------|---|--|--|--|--|--|
| Level 1 | Below 40 % of students scoring more than average marks  |  |  |  |  |  |
| Level 2 | 40-59.99 % of students scored more than average marks   |  |  |  |  |  |
| Level 3 | 60 % and above students scoring more than average marks |  |  |  |  |  |
|         | Levels of Continuous Internal Assessment                |  |  |  |  |  |
| Level 1 | Below 40 % of students scoring more than average marks  |  |  |  |  |  |
| Level 2 | 40-59.99 % of students scoring more than average marks  |  |  |  |  |  |
| Level 3 | 60 % and above students scoring more than average marks |  |  |  |  |  |

| Average<br>Attainment by<br>Direct Method | Average<br>Attainment by<br>Indirect Method | 70% of<br>Average<br>Attainment by<br>direct method | 30 % of Average<br>Attainment by<br>indirect method | Average | Attainment Level |
|---|---|---|---|---------|------------------|
| 2.5                                       | 3   | 1.75  | 0.9   | 2.65    | 5                |

| Program<br>Outcome Level | Target<br>Attainment |
|--------------------------|----------------------|
| Level 1                  | 0.5 - 1.0            |
| Level 2                  | 1.0 - 1.5            |
| Level 3                  | 1.5 - 2.0            |
| Level 4                  | 2.0 - 2.5            |
| Level 5                  | 2.5 - 3.0            |





# Tuljaram Chaturchand College of Arts, Science & Commerce, Baramati (Autonomous)

# Course and Program Outcome Attainment

# **Department of Electronics**

# **Under Graduate Program : B.Sc.Electronics**

| Sem | Course<br>Code | Course Title   | Total No.of<br>Students | % of<br>Students<br>above 60<br>%<br>in ESE | Level of<br>Attainment<br>ESE | 60 %<br>Attainment<br>Level in<br>end⊪term<br>exam (I) | % of<br>Students<br>above 60<br>% in CIA | Level of<br>Attain<br>ment<br>CIA | 40 %<br>Attainment<br>Level in<br>CIA<br>exam (II) | Attain<br>ment of<br>Course<br>(I+II) |
|-----|----------------|--|-------------------------|---|-------------------------------|--|--|-----------------------------------|--|---------------------------------------|
| V   | ELE3501        | ADVANCED DIGITAL SYSTEM DESIGN USING VERILOG             | 10                      | 10  | 1                             | 0.6  | 100                                      | 3                                 | 1.2  | 1.8                                   |
|     | ELE3502        | 8051 MICROCONTROLLER                                     | 10                      | 10  | 1                             | 0.6  | 100                                      | 3                                 | 1.2  | 1.8                                   |
|     | ELE3503        | ANALOG CIRCUIT DESIGN AND APPLICATIONS OF LINEAR ICS     | 10                      | 10  | 1                             | 0.6  | 100                                      | 3                                 | 1.2  | 1.8                                   |
|     | ELE3504        | PRINCIPLES OF SEMICONDUCTOR DEVICES                      | 10                      | 10  | 1                             | 0.6  | 100                                      | 3                                 | 1.2  | 1.8                                   |
|     | ELE3505        | FUNDAMENTALS OF 'C' PROGRAMMING                          | 10                      | 10  | 1                             | 0.6  | 100                                      | 3                                 | 1.2  | 1.8                                   |
|     | ELE3506        | OPTICAL FIBER COMMUNICATION                              | 10                      | 10  | 1                             | 0.6  | 100                                      | 3                                 | 1.2  | 1.8                                   |
|     | ELE3507        | ELECTRONICS PRACTICAL-I                                  | 10                      | 100   | 3                             | 1.8  | 100                                      | 3                                 | 1.2  | 3                                     |
|     | ELE3508        | ELECTRONICS PRACTICAL – II                               | 10                      | 80  | 3                             | 1.8  | 100                                      | 3                                 | 1.2  | 3                                     |
|     | ELE3509        | ELECTRONICS PRACTICAL – III (PROJECT)                    | 10                      | 90  | 3                             | 1.8  | 100                                      | 3                                 | 1.2  | 3                                     |
| VI  | ELE3601        | ADVANCED COMMUNICATION SYSTEMS                           | 10                      | 30  | 1                             | 0.6  | 100                                      | 3                                 | 1.2  | 1.8                                   |
|     | ELE3602        | 8051 'C' PROGRAMMING AND EMBEDDED SYSTEMS                | 10                      | 10  | 1                             | 0.6  | 100                                      | 3                                 | 1.2  | 1.8                                   |
|     | ELE3603        | POWER DEVICES AND CIRCUITS                               | 10                      | 20  | 1                             | 0.6  | 100                                      | 3                                 | 1.2  | 1.8                                   |
|     | ELE3604        | FOUNDATION OF NANO ELECTRONICS                           | 10                      | 30  | 1                             | 0.6  | 100                                      | 3                                 | 1.2  | 1.8                                   |
|     | ELE3605        | MATHEMATICAL METHODS AND CIRCUIT SIMULATION USING MATLAB | 10                      | 30  | 1                             | 0.6  | 100                                      | 3                                 | 1.2  | 1.8                                   |
|     | ELE3606        | INDUSTRIAL AUTOMATION                                    | 10                      |   |                               |  | 100                                      | 3                                 | 1.2  | 1.2                                   |
|     | ELE3607        | ELECTRONICS PRACTICAL - I                                | 10                      | 100   | 3                             | 1.8  | 100                                      | 3                                 | 1.2  | 3                                     |
|     | ELE3608        | ELECTRONICS PRACTICAL – II                               | 10                      | 100   | 3                             | 1.8  | 100                                      | 3                                 | 1.2  | 3                                     |
|     | ELE3609        | ELECTRONICS PRACTICAL – III (PROJECT)                    | 10                      | 100   | 3                             | 1.8  | 100                                      | 3                                 | 1.2  | 3                                     |
|     |                |  |                         |   |                               |  |  |                                   |  |                                       |

| Total   | 180 | 730   | 27  | 16.2 | 1800 | 54 | 21.6 | 37.8 |
|---------|-----|-------|-----|------|------|----|------|------|
| Average | 10  | 40.56 | 1.5 | 0.9  | 100  | 3  | 1.2  | 2.1  |



|         | Levels of End Semester Examination                      |  |  |  |  |  |  |
|---------|---|--|--|--|--|--|--|
| Level 1 | Below 40 % of students scoring more than average marks  |  |  |  |  |  |  |
| Level 2 | 40-59.99 % of students scored more than average marks   |  |  |  |  |  |  |
| Level 3 | 60 % and above students scoring more than average marks |  |  |  |  |  |  |
|         | Levels of Continuous Internal Assessment                |  |  |  |  |  |  |
| Level 1 | Below 40 % of students scoring more than average marks  |  |  |  |  |  |  |
| Level 2 | 40-59.99 % of students scoring more than average marks  |  |  |  |  |  |  |
| Level 3 | 60 % and above students scoring more than average marks |  |  |  |  |  |  |

| Average<br>Attainment by<br>Direct Method | Average<br>Attainment by<br>Indirect Method | 70% of<br>Average<br>Attainment by<br>direct method | 30 % of Average<br>Attainment by<br>indirect method | Average | Attainment Level |
|---|---|---|---|---------|------------------|
| 2.1                                       | 3   | 1.47  | 0.9   | 2.37    | 4                |

| Program<br>Outcome Level | Target<br>Attainment |
|--------------------------|----------------------|
| Level 1                  | 0.5 - 1.0            |
| Level 2                  | 1.0 - 1.5            |
| Level 3                  | 1.5 - 2.0            |
| Level 4                  | 2.0 - 2.5            |
| Level 5                  | 2.5 - 3.0            |





# Tuljaram Chaturchand College of Arts, Science & Commerce, Baramati (Autonomous) Course and Program Outcome Attainment

# **Department of Environment**

#### **Under Graduate Program : B.Sc.Environment**

| Sem | Course<br>Code | Course Title                                 | Total No.of<br>Students | % of<br>Students<br>above 60<br>%<br>in ESE | Level of<br>Attainment<br>ESE | 60 %<br>Attainment<br>Level in<br>end∄term<br>exam (I) | % of<br>Students<br>above 60<br>% in CIA | Level of<br>Attain<br>ment<br>CIA | 40 %<br>Attainment<br>Level in<br>CIA<br>exam (II) | Attain<br>ment of<br>Course<br>(I+II) |
|-----|----------------|--|-------------------------|---|-------------------------------|--|--|-----------------------------------|--|---------------------------------------|
| V   | EVS3501        | ECOSYSTEM MANAGEMENT                         | 3                       | 66.67                                       | 3                             | 1.8  | 100                                      | 3                                 | 1.2  | 3                                     |
|     | EVS3502        | WILDLIFE BIOLOGY                             | 3                       | 66.67                                       | 3                             | 1.8  | 100                                      | 3                                 | 1.2  | 3                                     |
|     | EVS3503        | GEOSCIENCE                                   | 3                       | 66.67                                       | 3                             | 1.8  | 100                                      | 3                                 | 1.2  | 3                                     |
|     | EVS3504        | NATURE CONSERVATION                          | 3                       | 66.67                                       | 3                             | 1.8  | 100                                      | 3                                 | 1.2  | 3                                     |
|     | EVS3505        | ENVIRONMENTAL GOVERNANCE, LAWS AND ETHICS    | 3                       | 66.67                                       | 3                             | 1.8  | 100                                      | 3                                 | 1.2  | 3                                     |
|     | EVS3506        | ENVIRONMENTAL BIOTECHNOLOGY                  | 3                       | 66.67                                       | 3                             | 1.8  | 100                                      | 3                                 | 1.2  | 3                                     |
|     | EVS3507        | ENVIRONMENTAL SCIENCE PRACTICAL-I            | 3                       | 66.67                                       | 3                             | 1.8  | 66.67                                    | 3                                 | 1.2  | 3                                     |
|     | EVS3508        | ENVIRONMENTAL SCIENCE PRACTICAL – II         | 3                       | 66.67                                       | 3                             | 1.8  | 66.67                                    | 3                                 | 1.2  | 3                                     |
|     | EVS3509        | ENVIRONMENTAL SCIENCE PRACTICAL – III        | 3                       | 100   | 3                             | 1.8  | 66.67                                    | 3                                 | 1.2  | 3                                     |
| VI  | EVS3601        | CLIMATE CHANGE                               | 3                       | 66.67                                       | 3                             | 1.8  | 100                                      | 3                                 | 1.2  | 3                                     |
|     | EVS3602        | ANALYTICAL METHODS                           | 3                       | 100   | 3                             | 1.8  | 100                                      | 3                                 | 1.2  | 3                                     |
|     | EVS3603        | SUSTAINABLE DEVELOPMENT                      | 3                       | 100   | 3                             | 1.8  | 100                                      | 3                                 | 1.2  | 3                                     |
|     | EVS3604        | ENVIRONMENTAL STATISTICS                     | 3                       | 66.67                                       | 3                             | 1.8  | 100                                      | 3                                 | 1.2  | 3                                     |
|     | EVS3605        | ENVIRONMENTAL RISK AND ASSESSMENT MANAGEMENT | 3                       | 66.67                                       | 3                             | 1.8  | 100                                      | 3                                 | 1.2  | 3                                     |
|     | EVS3606        | ENVIRONMENTAL ECONOMICS AND AUDIT            | 3                       | 100   | 3                             | 1.8  | 100                                      | 3                                 | 1.2  | 3                                     |
|     | EVS3607        | ENVIRONMENTAL SCIENCE PRACTICAL - I          | 3                       | 100   | 3                             | 1.8  | 100                                      | 3                                 | 1.2  | 3                                     |
|     | EVS3608        | ENVIRONMENTAL SCIENCE PRACTICAL – II         | 3                       | 100   | 3                             | 1.8  | 100                                      | 3                                 | 1.2  | 3                                     |
|     | EVS3609        | PROJECT                                      | 3                       | 100   | 3                             | 1.8  | 100                                      | 3                                 | 1.2  | 3                                     |
|     |                |  |                         |   |                               |  |  |                                   |  |                                       |

| Total   | 54 | 1433.37 | 54 | 32.4 | 700.01 | 54 | 21.6 | 54 |
|---------|----|---------|----|------|--------|----|------|----|
| Average | 3  | 79.63   | 3  | 1.8  | 94.44  | 3  | 1.2  | 3  |



|         | Levels of End Semester Examination                      |
|---------|---|
| Level 1 | Below 40 % of students scoring more than average marks  |
| Level 2 | 40-59.99 % of students scored more than average marks   |
| Level 3 | 60 % and above students scoring more than average marks |
|         | Levels of Continuous Internal Assessment                |
| Level 1 | Below 40 % of students scoring more than average marks  |
| Level 2 | 40-59.99 % of students scoring more than average marks  |
| Level 3 | 60 % and above students scoring more than average marks |

| Average<br>Attainment by<br>Direct Method | Average<br>Attainment by<br>Indirect Method | 70% of<br>Average<br>Attainment by<br>direct method | 30 % of Average<br>Attainment by<br>indirect method | Average | Attainment Level |
|---|---|---|---|---------|------------------|
| 3   | 3   | 2.1   | 0.9   | 3       | 5                |

| Program<br>Outcome Level | Target<br>Attainment |
|--------------------------|----------------------|
| Level 1                  | 0.5 - 1.0            |
| Level 2                  | 1.0 - 1.5            |
| Level 3                  | 1.5 - 2.0            |
| Level 4                  | 2.0 - 2.5            |
| Level 5                  | 2.5 - 3.0            |



### Tuljaram Chaturchand College of Arts, Science & Commerce, Baramati (Autonomous)

# **Course and Program Outcome Attainment**

#### **Department of Defence Studies**

#### **Under Graduate Program : B.A.Defence Studies**

#### Attainment of Course Outcomes (Direct Attainment) for Academic Year 2022 - 2023


| Sem | Course<br>Code | Course Title   | Total No.of<br>Students | % of<br>Students<br>above 60<br>%<br>in ESE | Level of<br>Attainment<br>ESE | 60 %<br>Attainment<br>Level in<br>enditerm<br>exam (I) | % of<br>Students<br>above 60<br>% in CIA | Level of<br>Attain<br>ment<br>CIA | 40 %<br>Attainment<br>Level in<br>CIA<br>exam (II) | Attain<br>ment of<br>Course<br>(I+II) |
|-----|----------------|--|-------------------------|---|-------------------------------|--|--|-----------------------------------|--|---------------------------------------|
| ٧   | DEFGEN3501     | INDIAS NATIONAL SECURITY IN 21ST CENTURY OR WAR AND CONTEMPORY WARFARE | 22                      | 22.73                                       | 1                             | 0.6  | 45.45                                    | 2                                 | 0.8  | 1.4                                   |
|     | DEFSPL3502     | INTERNATIONAL AND REGIONAL ORGANIZATIONS                               | 5                       | 20  | 1                             | 0.6  | 100                                      | 3                                 | 1.2  | 1.8                                   |
|     | DEFSPL3503     | DEFENCE ECONOMICS  | 5                       | 60  | 3                             | 1.8  | 80                                       | 3                                 | 1.2  | 3                                     |
| VI  | DEFGEN3601     | INDIAS NATIONAL SECURITY IN 21ST CENTURY OR WAR AND CONTEMPORY         | 22                      | 63.64                                       | 3                             | 1.8  | 45.45                                    | 2                                 | 0.8  | 2.6                                   |
|     | DEFSPL3602     | INTERNATIONAL AND REGIONAL ORGANIZATIONS                               | 5                       | 80  | 3                             | 1.8  | 60                                       | 3                                 | 1.2  | 3                                     |
|     | DEFSPL3603     | DEFENCE ECONOMICS  | 5                       | 60  | 3                             | 1.8  | 60                                       | 3                                 | 1.2  | 3                                     |
|     |                | Total  | 64                      | 306.37                                      | 14                            | 8.4  | 390.9                                    | 16                                | 6.4  | 14.8                                  |
|     |                | Average  | 10.67                   | 51.06                                       | 2.33                          | 1.4  | 65.15                                    | 2.67                              | 1.07   | 2.47                                  |



|  | Levels of End Semester Examination                             |  |  |  |
|--|--|--|--|--|
| Level 1  | vel 1 Below 40 % of students scoring more than average marks   |  |  |  |
| Level 2  | evel 2 40-59.99 % of students scored more than average marks   |  |  |  |
| Level 3  | 60 % and above students scoring more than average marks        |  |  |  |
|  | Levels of Continuous Internal Assessment                       |  |  |  |
| Level 1 Below 40 % of students scoring more than average marks |  |  |  |  |
| Level 2  | Level 2 40-59.99 % of students scoring more than average marks |  |  |  |
| Level 3  | 60 % and above students scoring more than average marks        |  |  |  |

| Average<br>Attainment by<br>Direct Method | Average<br>Attainment by<br>Indirect Method | 70% of<br>Average<br>Attainment by<br>direct method | 30 % of Average<br>Attainment by<br>indirect method | Average | Attainment Level |
|---|---|---|---|---------|------------------|
| 2.47                                      | 3   | 1.73  | 0.9   | 2.63    | 5                |

| Program<br>Outcome Level | Target<br>Attainment |
|--------------------------|----------------------|
| Level 1                  | 0.5 - 1.0            |
| Level 2                  | 1.0 - 1.5            |
| Level 3                  | 1.5 - 2.0            |
| Level 4                  | 2.0 - 2.5            |
| Level 5                  | 2.5 - 3.0            |



# **Tuljaram Chaturchand College of Arts, Science & Commerce, Baramati (Autonomous)**

# **Course and Program Outcome Attainment**

#### **Department of E-Commerce**

#### **Under Graduate Program : B.Voc.E-Commerce**


| Sem | Course<br>Code | Course Title  |     | % of Students above 60 | Level of<br>Attainment<br>ESE |                      | % of<br>Students<br>above 60 | Level of<br>Attain<br>ment | 40 %<br>Attainment<br>Level in | Attain<br>ment of<br>Course |
|-----|----------------|---|-----|------------------------|-------------------------------|----------------------|------------------------------|----------------------------|--------------------------------|-----------------------------|
|     |                |   |     | %<br>in ESE            |                               | enditerm<br>exam (I) | % in CIA                     | CIA                        | CIA<br>exam (II)               | (I+II)                      |
| ٧   | ECDM-501T      | ENTREPRENEURSHIP DEVELOPMENT & PROJECT MANAGEMENT         | 9   | 77.78                  | 3                             | 1.8                  | 100                          | 3                          | 1.2                            | 3                           |
|     | ECDM-502T      | MARKETING RESEARCH  | 9   | 77.78                  | 3                             | 1.8                  | 100                          | 3                          | 1.2                            | 3                           |
|     | ECDM-503T      | HUMAN RESOURCES MANAGEMENT                                | 9   | 88.89                  | 3                             | 1.8                  | 100                          | 3                          | 1.2                            | 3                           |
|     | ECDM-504P      | SOCIAL MEDIA MARKETING-II                                 | 9   | 100                    | 3                             | 1.8                  | 100                          | 3                          | 1.2                            | 3                           |
|     | ECDM-505P      | GRAPHICS DESIGNS FOR DIGITAL MARKETING                    | 9   | 100                    | 3                             | 1.8                  | 100                          | 3                          | 1.2                            | 3                           |
|     | ECDM-506P      | PROJECT-I PROJECT REPORT ON SOCIAL MEDIA MARKETING        | 9   | 100                    | 3                             | 1.8                  | 100                          | 3                          | 1.2                            | 3                           |
| VI  | ECDM-601T      | DIGITAL MEDIA AND THE LAW                                 | 9   | 55.56                  | 2                             | 1.2                  | 100                          | 3                          | 1.2                            | 2.4                         |
|     | ECDM-602T      | INTEGRATED MARKETING COMMUNICATION                        | 9   | 55.56                  | 2                             | 1.2                  | 100                          | 3                          | 1.2                            | 2.4                         |
|     | ECDM-603T      | ADVANCE DIGITAL MARKETING - I                             | 9   | 55.56                  | 2                             | 1.2                  | 100                          | 3                          | 1.2                            | 2.4                         |
|     | ECDM-604P      | ADVANCE DIGITAL MARKETING - II                            | 9   | 100                    | 3                             | 1.8                  | 100                          | 3                          | 1.2                            | 3                           |
|     | ECDM-605P      | PROJECT - II PROJECT REPORT ON WEB DEVELOPMENT            | 9   | 100                    | 3                             | 1.8                  | 100                          | 3                          | 1.2                            | 3                           |
|     | ECDM-606P      | PROJECT - III PROJECT REPORT ON ADVANCE DIGITAL MARKETING | 9   | 100                    | 3                             | 1.8                  | 100                          | 3                          | 1.2                            | 3                           |
|     |                | Total   | 108 | 1011.13                | 33                            | 19.8                 | 1200                         | 36                         | 14.4                           | 34.2                        |
|     |                | Average   | 9   | 84.26                  | 2.75                          | 1.65                 | 100                          | 3                          | 1.2                            | 2.85                        |



|         | Levels of End Semester Examination                             |  |  |  |
|---------|--|--|--|--|
| Level 1 | vel 1 Below 40 % of students scoring more than average marks   |  |  |  |
| Level 2 | _evel 2 40-59.99 % of students scored more than average marks  |  |  |  |
| Level 3 | 60 % and above students scoring more than average marks        |  |  |  |
|         | Levels of Continuous Internal Assessment                       |  |  |  |
| Level 1 | Below 40 % of students scoring more than average marks         |  |  |  |
| Level 2 | Level 2 40-59.99 % of students scoring more than average marks |  |  |  |
| Level 3 | 60 % and above students scoring more than average marks        |  |  |  |

| Average<br>Attainment by<br>Direct Method | Average<br>Attainment by<br>Indirect Method | 70% of<br>Average<br>Attainment by<br>direct method | 30 % of Average<br>Attainment by<br>indirect method | Average | Attainment Level |
|---|---|---|---|---------|------------------|
| 2.85                                      | 3   | 2   | 0.9   | 2.9     | 5                |

| Program<br>Outcome Level | Target<br>Attainment |
|--------------------------|----------------------|
| Level 1                  | 0.5 - 1.0            |
| Level 2                  | 1.0 - 1.5            |
| Level 3                  | 1.5 - 2.0            |
| Level 4                  | 2.0 - 2.5            |
| Level 5                  | 2.5 - 3.0            |





# Tuljaram Chaturchand College of Arts, Science & Commerce, Baramati (Autonomous) Course and Program Outcome Attainment

### **Department of Environment**

#### **Under Graduate Program : B.Sc.Environment**

| Sem | Course<br>Code | Course Title                                 | Total No.of<br>Students | % of<br>Students<br>above 60<br>%<br>in ESE | Level of<br>Attainment<br>ESE | 60 %<br>Attainment<br>Level in<br>end∄term<br>exam (I) | % of<br>Students<br>above 60<br>% in CIA | Level of<br>Attain<br>ment<br>CIA | 40 %<br>Attainment<br>Level in<br>CIA<br>exam (II) | Attain<br>ment of<br>Course<br>(I+II) |
|-----|----------------|--|-------------------------|---|-------------------------------|--|--|-----------------------------------|--|---------------------------------------|
| V   | EVS3501        | ECOSYSTEM MANAGEMENT                         | 3                       | 66.67                                       | 3                             | 1.8  | 100                                      | 3                                 | 1.2  | 3                                     |
|     | EVS3502        | WILDLIFE BIOLOGY                             | 3                       | 66.67                                       | 3                             | 1.8  | 100                                      | 3                                 | 1.2  | 3                                     |
|     | EVS3503        | GEOSCIENCE                                   | 3                       | 66.67                                       | 3                             | 1.8  | 100                                      | 3                                 | 1.2  | 3                                     |
|     | EVS3504        | NATURE CONSERVATION                          | 3                       | 66.67                                       | 3                             | 1.8  | 100                                      | 3                                 | 1.2  | 3                                     |
|     | EVS3505        | ENVIRONMENTAL GOVERNANCE, LAWS AND ETHICS    | 3                       | 66.67                                       | 3                             | 1.8  | 100                                      | 3                                 | 1.2  | 3                                     |
|     | EVS3506        | ENVIRONMENTAL BIOTECHNOLOGY                  | 3                       | 66.67                                       | 3                             | 1.8  | 100                                      | 3                                 | 1.2  | 3                                     |
|     | EVS3507        | ENVIRONMENTAL SCIENCE PRACTICAL-I            | 3                       | 66.67                                       | 3                             | 1.8  | 66.67                                    | 3                                 | 1.2  | 3                                     |
|     | EVS3508        | ENVIRONMENTAL SCIENCE PRACTICAL – II         | 3                       | 66.67                                       | 3                             | 1.8  | 66.67                                    | 3                                 | 1.2  | 3                                     |
|     | EVS3509        | ENVIRONMENTAL SCIENCE PRACTICAL – III        | 3                       | 100   | 3                             | 1.8  | 66.67                                    | 3                                 | 1.2  | 3                                     |
| VI  | EVS3601        | CLIMATE CHANGE                               | 3                       | 66.67                                       | 3                             | 1.8  | 100                                      | 3                                 | 1.2  | 3                                     |
|     | EVS3602        | ANALYTICAL METHODS                           | 3                       | 100   | 3                             | 1.8  | 100                                      | 3                                 | 1.2  | 3                                     |
|     | EVS3603        | SUSTAINABLE DEVELOPMENT                      | 3                       | 100   | 3                             | 1.8  | 100                                      | 3                                 | 1.2  | 3                                     |
|     | EVS3604        | ENVIRONMENTAL STATISTICS                     | 3                       | 66.67                                       | 3                             | 1.8  | 100                                      | 3                                 | 1.2  | 3                                     |
|     | EVS3605        | ENVIRONMENTAL RISK AND ASSESSMENT MANAGEMENT | 3                       | 66.67                                       | 3                             | 1.8  | 100                                      | 3                                 | 1.2  | 3                                     |
|     | EVS3606        | ENVIRONMENTAL ECONOMICS AND AUDIT            | 3                       | 100   | 3                             | 1.8  | 100                                      | 3                                 | 1.2  | 3                                     |
|     | EVS3607        | ENVIRONMENTAL SCIENCE PRACTICAL - I          | 3                       | 100   | 3                             | 1.8  | 100                                      | 3                                 | 1.2  | 3                                     |
|     | EVS3608        | ENVIRONMENTAL SCIENCE PRACTICAL – II         | 3                       | 100   | 3                             | 1.8  | 100                                      | 3                                 | 1.2  | 3                                     |
|     | EVS3609        | PROJECT                                      | 3                       | 100   | 3                             | 1.8  | 100                                      | 3                                 | 1.2  | 3                                     |
|     |                |  |                         |   |                               |  |  |                                   |  |                                       |

| Total   | 54 | 1433.37 | 54 | 32.4 | 700.01 | 54 | 21.6 | 54 |
|---------|----|---------|----|------|--------|----|------|----|
| Average | 3  | 79.63   | 3  | 1.8  | 94.44  | 3  | 1.2  | 3  |



|   | Levels of End Semester Examination                             |  |  |  |
|---|--|--|--|--|
| Level 1   | Below 40 % of students scoring more than average marks         |  |  |  |
| Level 2   | evel 2 40-59.99 % of students scored more than average marks   |  |  |  |
| Level 3   | 60 % and above students scoring more than average marks        |  |  |  |
|   | Levels of Continuous Internal Assessment                       |  |  |  |
| Level 1 Below 40 % of students scoring more than average marks  |  |  |  |  |
| Level 2   | Level 2 40-59.99 % of students scoring more than average marks |  |  |  |
| Level 3 60 % and above students scoring more than average marks |  |  |  |  |

| Average<br>Attainment by<br>Direct Method | Average<br>Attainment by<br>Indirect Method | 70% of<br>Average<br>Attainment by<br>direct method | 30 % of Average<br>Attainment by<br>indirect method | Average | Attainment Level |
|---|---|---|---|---------|------------------|
| 3   | 3   | 2.1   | 0.9   | 3       | 5                |

| Program<br>Outcome Level | Target<br>Attainment |
|--------------------------|----------------------|
| Level 1                  | 0.5 - 1.0            |
| Level 2                  | 1.0 - 1.5            |
| Level 3                  | 1.5 - 2.0            |
| Level 4                  | 2.0 - 2.5            |
| Level 5                  | 2.5 - 3.0            |



# **Tuljaram Chaturchand College of Arts, Science & Commerce, Baramati (Autonomous)**

### **Course and Program Outcome Attainment**

#### **Department of Yoga**

#### **Under Graduate Program: B.A.Yoga**

| Sem | Course<br>Code | Course Title   | Total No.of<br>Students | % of<br>Students<br>above 60<br>%<br>in ESE | Level of<br>Attainment<br>ESE | Level in | % of<br>Students<br>above 60<br>% in CIA | ment | 40 %<br>Attainment<br>Level in<br>CIA<br>exam (II) | Attain<br>ment of<br>Course<br>(I+II) |
|-----|----------------|----------------|-------------------------|---|-------------------------------|----------|--|------|--|---------------------------------------|
| V   | YOGGEN3501     | YOGA VIDYA-I   | 25                      | 72  | 3                             | 1.8      | 92                                       | 3    | 1.2  | 3                                     |
| VI  | YOGGEN3601     | YOGA VIDYA - I | 25                      | 80  | 3                             | 1.8      | 100                                      | 3    | 1.2  | 3                                     |
|     |                | Total          | 50                      | 152   | 6                             | 3.6      | 192                                      | 6    | 2.4  | 6                                     |
|     |                | Average        | 25                      | 76  | 3                             | 1.8      | 96                                       | 3    | 1.2  | 3                                     |



|         | Levels of End Semester Examination                             |  |  |  |  |
|---------|--|--|--|--|--|
| Level 1 | Below 40 % of students scoring more than average marks         |  |  |  |  |
| Level 2 | vel 2 40-59.99 % of students scored more than average marks    |  |  |  |  |
| Level 3 | 60 % and above students scoring more than average marks        |  |  |  |  |
|         | Levels of Continuous Internal Assessment                       |  |  |  |  |
| Level 1 | Below 40 % of students scoring more than average marks         |  |  |  |  |
| Level 2 | Level 2 40-59.99 % of students scoring more than average marks |  |  |  |  |
| Level 3 | 60 % and above students scoring more than average marks        |  |  |  |  |

| Average<br>Attainment by<br>Direct Method | Average<br>Attainment by<br>Indirect Method | 70% of<br>Average<br>Attainment by<br>direct method | 30 % of Average<br>Attainment by<br>indirect method | Average | Attainment Level |
|---|---|---|---|---------|------------------|
| 3   | 3   | 2.1   | 0.9   | 3       | 5                |

| Program<br>Outcome Level | Target<br>Attainment |
|--------------------------|----------------------|
| Level 1                  | 0.5 - 1.0            |
| Level 2                  | 1.0 - 1.5            |
| Level 3                  | 1.5 - 2.0            |
| Level 4                  | 2.0 - 2.5            |
| Level 5                  | 2.5 - 3.0            |



### Tuljaram Chaturchand College of Arts, Science & Commerce, Baramati (Autonomous)

# **Course and Program Outcome Attainment**

#### **Department of Philosophy**

#### **Under Graduate Program: B.A.Philosophy**


| Sem | Course<br>Code | Course Title                | Total No.of<br>Students | % of<br>Students<br>above 60<br>%<br>in ESE | Level of<br>Attainment<br>ESE | 60 %<br>Attainment<br>Level in<br>enditerm<br>exam (I) | % of<br>Students<br>above 60<br>% in CIA | Level of<br>Attain<br>ment<br>CIA | 40 %<br>Attainment<br>Level in<br>CIA<br>exam (II) | Attain<br>ment of<br>Course<br>(I+II) |
|-----|----------------|-----------------------------|-------------------------|---|-------------------------------|--|--|-----------------------------------|--|---------------------------------------|
| V   | PHILGEN3501    | MODERN INDIAN PHILOSOPHER   | 11                      | 36.36                                       | 1                             | 0.6  | 81.82                                    | 3                                 | 1.2  | 1.8                                   |
|     | PHILSPL3502    | INDIAN & WESTERN PHILOSOPHY | 6                       | 16.67                                       | 1                             | 0.6  | 83.33                                    | 3                                 | 1.2  | 1.8                                   |
|     | PHILSPL3503    | JAIN PHILOSOPHY             | 6                       | 16.67                                       | 1                             | 0.6  | 83.33                                    | 3                                 | 1.2  | 1.8                                   |
| VI  | PHILGEN3601    | MODERN INDIAN PHILOSOPHER   | 11                      | 18.18                                       | 1                             | 0.6  | 90.91                                    | 3                                 | 1.2  | 1.8                                   |
|     | PHILSPL3602    | INDIAN & WESTERN PHILOSOPHY | 6                       | 33.33                                       | 1                             | 0.6  | 100                                      | 3                                 | 1.2  | 1.8                                   |
|     | PHILSPL3603    | JAIN PHILOSOPHY             | 6                       | 50  | 2                             | 1.2  | 100                                      | 3                                 | 1.2  | 2.4                                   |
|     |                | Total                       | 46                      | 171.21                                      | 7                             | 4.2  | 539.39                                   | 18                                | 7.2  | 11.4                                  |
|     |                | Average                     | 7.67                    | 28.53                                       | 1.17                          | 0.7  | 89.9                                     | 3                                 | 1.2  | 1.9                                   |



|  | Levels of End Semester Examination                            |  |  |  |  |
|--|---|--|--|--|--|
| Level 1                                  | Below 40 % of students scoring more than average marks        |  |  |  |  |
| Level 2                                  | vel 2 40-59.99 % of students scored more than average marks   |  |  |  |  |
| Level 3                                  | vel 3 60 % and above students scoring more than average marks |  |  |  |  |
| Levels of Continuous Internal Assessment |   |  |  |  |  |
| Level 1                                  | Below 40 % of students scoring more than average marks        |  |  |  |  |
| Level 2                                  | 40-59.99 % of students scoring more than average marks        |  |  |  |  |
| Level 3                                  | 60 % and above students scoring more than average marks       |  |  |  |  |

| Average<br>Attainment by<br>Direct Method | Average<br>Attainment by<br>Indirect Method | 70% of<br>Average<br>Attainment by<br>direct method | 30 % of Average<br>Attainment by<br>indirect method | Average | Attainment Level |
|---|---|---|---|---------|------------------|
| 1.9                                       | 3   | 1.33  | 0.9   | 2.23    | 4                |

| Program<br>Outcome Level | Target<br>Attainment |
|--------------------------|----------------------|
| Level 1                  | 0.5 - 1.0            |
| Level 2                  | 1.0 - 1.5            |
| Level 3                  | 1.5 - 2.0            |
| Level 4                  | 2.0 - 2.5            |
| Level 5                  | 2.5 - 3.0            |



# **Tuljaram Chaturchand College of Arts, Science & Commerce, Baramati (Autonomous)**

# **Course and Program Outcome Attainment**

#### **Department of Retail**

#### **Under Graduate Program : B.Voc.Retail**

#### Attainment of Course Outcomes (Direct Attainment) for Academic Year 2022 - 2023


| Sem | Course<br>Code | Course Title                                    | Total No.of<br>Students | % of<br>Students<br>above 60<br>% | Level of<br>Attainment<br>ESE | I II!    | % of<br>Students<br>above 60<br>% in CIA | Level of<br>Attain<br>ment<br>CIA | 40 %<br>Attainment<br>Level in<br>CIA | Attain<br>ment of<br>Course<br>(I+II) |
|-----|----------------|---|-------------------------|-----------------------------------|-------------------------------|----------|--|-----------------------------------|---------------------------------------|---------------------------------------|
|     |                |   |                         | in ESE                            |                               | exam (I) | % III CIA                                | UIA                               | exam (II)                             | (1 · 11)                              |
| V   | RM-1501 T      | MARKETING RESEARCH                              | 32                      | 21.88                             | 1                             | 0.6      | 25                                       | 1                                 | 0.4                                   | 1                                     |
|     | RM-1502 T      | BANK FINANCE                                    | 32                      | 37.5                              | 1                             | 0.6      | 46.88                                    | 2                                 | 0.8                                   | 1.4                                   |
|     | RM-1503 T      | HUMAN RESOURCE MANAGEMENT FOR RETAIL MANAGEMENT | 32                      | 31.25                             | 1                             | 0.6      | 25                                       | 1                                 | 0.4                                   | 1                                     |
|     | RM-1504 P      | INTERNSHIP                                      | 32                      | 46.88                             | 2                             | 1.2      | 62.5                                     | 3                                 | 1.2                                   | 2.4                                   |
|     | RM-1505 P      | MATERIAL AND LOGISTICS MANAGEMENT               | 32                      | 21.88                             | 1                             | 0.6      | 28.12                                    | 1                                 | 0.4                                   | 1                                     |
|     | RM-1506 P      | RETAIL STORE OPERATION-III                      | 32                      | 46.88                             | 2                             | 1.2      | 53.12                                    | 2                                 | 0.8                                   | 2                                     |
| VI  | RM-1601 T      | MARKETING MANAGEMENT                            | 32                      | 37.5                              | 1                             | 0.6      | 50                                       | 2                                 | 0.8                                   | 1.4                                   |
|     | RM-1602 T      | RETAIL FINANCIAL SERVICES                       | 32                      | 71.88                             | 3                             | 1.8      | 68.75                                    | 3                                 | 1.2                                   | 3                                     |
|     | RM-1603 T      | ENTREPRENEURSHIP DEVELOPMENT                    | 32                      | 43.75                             | 2                             | 1.2      | 43.75                                    | 2                                 | 0.8                                   | 2                                     |
|     | RM-1604 P      | INTERNSHIP                                      | 32                      | 78.12                             | 3                             | 1.8      | 81.25                                    | 3                                 | 1.2                                   | 3                                     |
|     | RM-1605 P      | E-COMMERCE AND DIGITAL MARKETING                | 32                      | 25                                | 1                             | 0.6      | 34.38                                    | 1                                 | 0.4                                   | 1                                     |
|     | RM-1606 P      | RETAIL STORE OPERATION-IV                       | 32                      | 46.88                             | 2                             | 1.2      | 56.25                                    | 2                                 | 0.8                                   | 2                                     |
|     |                | Total   | 384                     | 509.4                             | 20                            | 12       | 575                                      | 23                                | 9.2                                   | 21.2                                  |
|     |                | Average   | 32                      | 42.45                             | 1.67                          | 1        | 47.92                                    | 1.92                              | 0.77                                  | 1.77                                  |



|  | Levels of End Semester Examination                            |  |  |  |  |
|--|---|--|--|--|--|
| Level 1                                  | Below 40 % of students scoring more than average marks        |  |  |  |  |
| Level 2                                  | vel 2 40-59.99 % of students scored more than average marks   |  |  |  |  |
| Level 3                                  | vel 3 60 % and above students scoring more than average marks |  |  |  |  |
| Levels of Continuous Internal Assessment |   |  |  |  |  |
| Level 1                                  | Below 40 % of students scoring more than average marks        |  |  |  |  |
| Level 2                                  | 40-59.99 % of students scoring more than average marks        |  |  |  |  |
| Level 3                                  | 60 % and above students scoring more than average marks       |  |  |  |  |

| Average<br>Attainment by<br>Direct Method | Average<br>Attainment by<br>Indirect Method | 70% of<br>Average<br>Attainment by<br>direct method | 30 % of Average<br>Attainment by<br>indirect method | Average | Attainment Level |
|---|---|---|---|---------|------------------|
| 1.77                                      | 3   | 1.24  | 0.9   | 2.14    | 4                |

| Program<br>Outcome Level | Target<br>Attainment |
|--------------------------|----------------------|
| Level 1                  | 0.5 - 1.0            |
| Level 2                  | 1.0 - 1.5            |
| Level 3                  | 1.5 - 2.0            |
| Level 4                  | 2.0 - 2.5            |
| Level 5                  | 2.5 - 3.0            |



# **Tuljaram Chaturchand College of Arts, Science & Commerce, Baramati (Autonomous)**

## **Course and Program Outcome Attainment**

#### **Department of Sanskrit**

#### **Under Graduate Program: B.A.Sanskrit**

| Sem | Course<br>Code | Course Title                 | i Otuuciito | % of<br>Students<br>above 60<br>%<br>in ESE | Level of<br>Attainment<br>ESE | Level in | % of<br>Students<br>above 60<br>% in CIA | ment | 40 %<br>Attainment<br>Level in<br>CIA<br>exam (II) | Attain<br>ment of<br>Course<br>(I+II) |
|-----|----------------|------------------------------|-------------|---|-------------------------------|----------|--|------|--|---------------------------------------|
| V   | SANGEN3501     | SANSKRIT BHASHA PRABODH-I    | 7           | 14.29                                       | 1                             | 0.6      | 85.71                                    | 3    | 1.2  | 1.8                                   |
| VI  | SANGEN3601     | SANSKRIT BHASHA PRABODH - II | 7           | 28.57                                       | 1                             | 0.6      | 42.86                                    | 2    | 0.8  | 1.4                                   |
|     |                | Total                        | 14          | 42.86                                       | 2                             | 1.2      | 128.57                                   | 5    | 2  | 3.2                                   |
|     |                | Average                      | 7           | 21.43                                       | 1                             | 0.6      | 64.28                                    | 2.5  | 1  | 1.6                                   |



| Levels of End Semester Examination |   |  |  |  |
|------------------------------------|---|--|--|--|
| Level 1                            | Below 40 % of students scoring more than average marks  |  |  |  |
| Level 2                            | 40-59.99 % of students scored more than average marks   |  |  |  |
| Level 3                            | 60 % and above students scoring more than average marks |  |  |  |
|                                    | Levels of Continuous Internal Assessment                |  |  |  |
| Level 1                            | Below 40 % of students scoring more than average marks  |  |  |  |
| Level 2                            | 40-59.99 % of students scoring more than average marks  |  |  |  |
| Level 3                            | 60 % and above students scoring more than average marks |  |  |  |

| Average<br>Attainment by<br>Direct Method | Average<br>Attainment by<br>Indirect Method | 70% of<br>Average<br>Attainment by<br>direct method | 30 % of Average<br>Attainment by<br>indirect method | Average | Attainment Level |
|---|---|---|---|---------|------------------|
| 1.6                                       | 3   | 1.12  | 0.9   | 2.02    | 4                |

| Program<br>Outcome Level | Target<br>Attainment |
|--------------------------|----------------------|
| Level 1                  | 0.5 - 1.0            |
| Level 2                  | 1.0 - 1.5            |
| Level 3                  | 1.5 - 2.0            |
| Level 4                  | 2.0 - 2.5            |
| Level 5                  | 2.5 - 3.0            |



### Tuljaram Chaturchand College of Arts, Science & Commerce, Baramati (Autonomous)

# **Course and Program Outcome Attainment**

#### **Department of Sociology**

#### **Under Graduate Program : B.A.Sociology**


| Sem | Course<br>Code | Course Title                         | Total No.of<br>Students | % of<br>Students<br>above 60<br>%<br>in ESE | Level of<br>Attainment<br>ESE | 60 %<br>Attainment<br>Level in<br>end⊓term<br>exam (I) | % of<br>Students<br>above 60<br>% in CIA | Level of<br>Attain<br>ment<br>CIA | 40 %<br>Attainment<br>Level in<br>CIA<br>exam (II) | Attain<br>ment of<br>Course<br>(I+II) |
|-----|----------------|--------------------------------------|-------------------------|---|-------------------------------|--|--|-----------------------------------|--|---------------------------------------|
| ٧   | SOCGEN3501     | WORK AND SOCIETY / CRIME AND SOCIETY | 38                      | 36.84                                       | 1                             | 0.6  | 86.84                                    | 3                                 | 1.2  | 1.8                                   |
| soc | SPL3502        | SOCIAL RESEARCH METHODS              | 12                      | 25  | 1                             | 0.6  | 83.33                                    | 3                                 | 1.2  | 1.8                                   |
| SOC | SPL3503        | CONTEMPORARY INDIAN SOCIETY          | 12                      | 70  | 3                             | 1.8  | 91.67                                    | 3                                 | 1.2  | 3                                     |
| VI  | SOCGEN3601     | WORK AND SOCIETY / CRIME AND SOCIETY | 38                      | 57.89                                       | 2                             | 1.2  | 89.47                                    | 3                                 | 1.2  | 2.4                                   |
| SOC | SPL3602        | SOCIAL RESEARCH METHODS              | 12                      | 16.67                                       | 1                             | 0.6  | 66.67                                    | 3                                 | 1.2  | 1.8                                   |
| SOC | SPL3603        | CONTEMPORARY INDIAN SOCIETY          | 12                      | 50  | 2                             | 1.2  | 75                                       | 3                                 | 1.2  | 2.4                                   |
|     |                | Total                                | 124                     | 186.4                                       | 7                             | 4.2  | 492.98                                   | 18                                | 7.2  | 11.4                                  |
|     |                | Average                              | 20.67                   | 31.07                                       | 1.17                          | 0.7  | 82.16                                    | 3                                 | 1.2  | 1.9                                   |



| Levels of End Semester Examination |   |  |  |  |
|------------------------------------|---|--|--|--|
| Level 1                            | Below 40 % of students scoring more than average marks  |  |  |  |
| Level 2                            | 40-59.99 % of students scored more than average marks   |  |  |  |
| Level 3                            | 60 % and above students scoring more than average marks |  |  |  |
|                                    | Levels of Continuous Internal Assessment                |  |  |  |
| Level 1                            | Below 40 % of students scoring more than average marks  |  |  |  |
| Level 2                            | 40-59.99 % of students scoring more than average marks  |  |  |  |
| Level 3                            | 60 % and above students scoring more than average marks |  |  |  |

| Average<br>Attainment by<br>Direct Method | Average<br>Attainment by<br>Indirect Method | 70% of<br>Average<br>Attainment by<br>direct method | 30 % of Average<br>Attainment by<br>indirect method | Average | Attainment Level |
|---|---|---|---|---------|------------------|
| 1.9                                       | 3   | 1.33  | 0.9   | 2.23    | 4                |

| Program<br>Outcome Level | Target<br>Attainment |
|--------------------------|----------------------|
| Level 1                  | 0.5 - 1.0            |
| Level 2                  | 1.0 - 1.5            |
| Level 3                  | 1.5 - 2.0            |
| Level 4                  | 2.0 - 2.5            |
| Level 5                  | 2.5 - 3.0            |



### Tuljaram Chaturchand College of Arts, Science & Commerce, Baramati (Autonomous)

#### **Course and Program Outcome Attainment**

#### **Department of Food Processing**

# Under Graduate Program : B.Voc.Food Processing


| Sem | Course<br>Code | Course Title                         | Total No.of<br>Students | % of<br>Students<br>above 60 | Level of<br>Attainment<br>ESE | Level in enditerm | % of<br>Students<br>above 60<br>% in CIA | Level of<br>Attain<br>ment<br>CIA | 40 %<br>Attainment<br>Level in<br>CIA | Attain<br>ment of<br>Course<br>(I+II) |
|-----|----------------|--------------------------------------|-------------------------|------------------------------|-------------------------------|-------------------|--|-----------------------------------|---------------------------------------|---------------------------------------|
| V   | FP-13 T        | DAIRY TECHNOLOGY                     | 44                      | in ESE<br>70.45              | 3                             | exam (I)<br>1.8   | 100                                      | 3                                 | exam (II)<br>1.2                      | 3                                     |
|     | FP-14 T        | FOOD QUALITY, LAWS AND REGULATIONS   | 44                      | 43.18                        | 2                             | 1.2               | 100                                      | 3                                 | 1.2                                   | 2.4                                   |
|     | FP-15 T        | PRINCIPLE OF POST HARVEST TECHNOLOGY |                         | 65.91                        | 3                             | 1.8               | 100                                      | 3                                 | 1.2                                   | 3                                     |
|     | FP-5.1 P       | PRACTICAL OF DAIRY TECHNOLOGY        | 44                      | 36.36                        | 1                             | 0.6               | 100                                      | 3                                 | 1.2                                   | 1.8                                   |
|     | FP-5.2 P       | ENTREPRENEURSHIP DEVELOPMENT         | 44                      | 34.09                        | 1                             | 0.6               | 100                                      | 3                                 | 1.2                                   | 1.8                                   |
|     | FP-5.3 P       | PROJECT                              | 44                      | 52.27                        | 2                             | 1.2               | 100                                      | 3                                 | 1.2                                   | 2.4                                   |
| VI  | FP-16 T        | ANIMAL PRODUCT TECHNOLOGY            | 44                      | 86.36                        | 3                             | 1.8               | 97.73                                    | 3                                 | 1.2                                   | 3                                     |
|     | FP-17 T        | FOOD, SAFETY, HYGIENE AND SANITATION | 44                      | 72.73                        | 3                             | 1.8               | 97.73                                    | 3                                 | 1.2                                   | 3                                     |
|     | FP-18 T        | PACKAGING TECHNOLOGY                 | 44                      | 61.36                        | 3                             | 1.8               | 97.73                                    | 3                                 | 1.2                                   | 3                                     |
|     | FP-6.1 P       | ANIMAL PRODUCT TECHNOLOGY            | 44                      | 9.09                         | 1                             | 0.6               | 97.73                                    | 3                                 | 1.2                                   | 1.8                                   |
|     | FP-6.2 P       | PRACTICAL OF PACKAGING TECHNOLOGY    | 44                      | 25                           | 1                             | 0.6               | 97.73                                    | 3                                 | 1.2                                   | 1.8                                   |
|     | FP-6.3 P       | INTERNSHIP                           | 44                      | 25                           | 1                             | 0.6               | 97.73                                    | 3                                 | 1.2                                   | 1.8                                   |
|     |                | Total                                | 528                     | 581.8                        | 24                            | 14.4              | 186.38                                   | 36                                | 14.4                                  | 28.8                                  |
|     |                | Average                              | 44                      | 48.48                        | 2                             | 1.2               | 98.86                                    | 3                                 | 1.2                                   | 2.4                                   |



| Levels of End Semester Examination |   |  |  |  |
|------------------------------------|---|--|--|--|
| Level 1                            | Below 40 % of students scoring more than average marks  |  |  |  |
| Level 2                            | 40-59.99 % of students scored more than average marks   |  |  |  |
| Level 3                            | 60 % and above students scoring more than average marks |  |  |  |
|                                    | Levels of Continuous Internal Assessment                |  |  |  |
| Level 1                            | Below 40 % of students scoring more than average marks  |  |  |  |
| Level 2                            | 40-59.99 % of students scoring more than average marks  |  |  |  |
| Level 3                            | 60 % and above students scoring more than average marks |  |  |  |

| Average<br>Attainment by<br>Direct Method | Average<br>Attainment by<br>Indirect Method | 70% of<br>Average<br>Attainment by<br>direct method | 30 % of Average<br>Attainment by<br>indirect method | Average | Attainment Level |
|---|---|---|---|---------|------------------|
| 2.4                                       | 3   | 1.68  | 0.9   | 2.58    | 5                |

| Program<br>Outcome Level | Target<br>Attainment |
|--------------------------|----------------------|
| Level 1                  | 0.5 - 1.0            |
| Level 2                  | 1.0 - 1.5            |
| Level 3                  | 1.5 - 2.0            |
| Level 4                  | 2.0 - 2.5            |
| Level 5                  | 2.5 - 3.0            |



### Tuljaram Chaturchand College of Arts, Science & Commerce, Baramati (Autonomous)

# **Course and Program Outcome Attainment**

#### **Department of Journailism**

#### **Under Graduate Program : B.Voc.Journalism**

| Sem | Course<br>Code | Course Title                          | Total No.of<br>Students | % of<br>Students<br>above 60<br>% | Level of<br>Attainment<br>ESE | Level in enditerm | % of<br>Students<br>above 60<br>% in CIA | Level of<br>Attain<br>ment<br>CIA | 40 %<br>Attainment<br>Level in<br>CIA | Attain<br>ment of<br>Course<br>(I+II) |
|-----|----------------|---------------------------------------|-------------------------|-----------------------------------|-------------------------------|-------------------|--|-----------------------------------|---------------------------------------|---------------------------------------|
| V   | JR-501 T       | INTRODUCTION TO DIGITAL MEDIA         | 21                      | in ESE<br>23.81                   | 1                             | exam (I)<br>0.6   | 66.67                                    | 3                                 | exam (II)<br>1.2                      | 1.8                                   |
|     | JR-502 T       | INTRODUCTION TO MEDIA RESEARCH        | 21                      | 19.05                             | 1                             | 0.6               | 90.48                                    | 3                                 | 1.2                                   | 1.8                                   |
|     | JR-503 T       | MASS COMMUNICATION THEORY             | 21                      | 4.76                              | 1                             | 0.6               | 38.1                                     | 1                                 | 0.4                                   | 1                                     |
|     | JR-504 P       | CONTENT DEVELOPMENT FOR DIGITAL MEDIA | 21                      | 71.43                             | 3                             | 1.8               | 80.95                                    | 3                                 | 1.2                                   | 3                                     |
|     | JR-505 P       | VIDEO PRODUCTION PROJECT              | 21                      | 38.1                              | 1                             | 0.6               | 28.57                                    | 1                                 | 0.4                                   | 1                                     |
|     | JR-506 P       | INDUSTRY INTERNSHIP                   | 21                      | 71.43                             | 3                             | 1.8               | NA                                       | NA                                | NA                                    | 1.8                                   |
| VI  | JR-601 T       | BASICS OF ADVERTISING                 | 21                      | 23.81                             | 1                             | 0.6               | 23.81                                    | 1                                 | 0.4                                   | 1                                     |
|     | JR-602 T       | BASICS OF PUBLIC RELATIONS            | 21                      | 19.05                             | 1                             | 0.6               | 61.9                                     | 3                                 | 1.2                                   | 1.8                                   |
|     | JR-603 T       | MEDIA MANAGEMENT                      | 21                      | 19.05                             | 1                             | 0.6               | 66.67                                    | 3                                 | 1.2                                   | 1.8                                   |
|     | JR-604 P       | ADVERTISING PRACTICES                 | 21                      | 57.14                             | 2                             | 1.2               | 85.71                                    | 3                                 | 1.2                                   | 2.4                                   |
|     | JR-605 P       | DISSERTATION/IN-DEPTH REPORTING (IDR) | 21                      | 90.48                             | 3                             | 1.8               | 85.71                                    | 3                                 | 1.2                                   | 3                                     |
|     | JR-606 P       | INTERNSHIP                            | 21                      | 90.48                             | 3                             | 1.8               | NA                                       | NA                                | NA                                    | 1.8                                   |
|     |                | Total                                 | 252                     | 528.59                            | 21                            | 12.6              | 628.57                                   | 24                                | 9.6                                   | 22.2                                  |
|     |                | Average                               | 21                      | 44.05                             | 1.75                          | 1.05              | 52.38                                    | 2                                 | 0.8                                   | 1.85                                  |



|         | Levels of End Semester Examination                            |  |  |  |  |  |
|---------|---|--|--|--|--|--|
| Level 1 | Below 40 % of students scoring more than average marks        |  |  |  |  |  |
| Level 2 | 40-59.99 % of students scored more than average marks         |  |  |  |  |  |
| Level 3 | 60 % and above students scoring more than average marks       |  |  |  |  |  |
|         | Levels of Continuous Internal Assessment                      |  |  |  |  |  |
| Level 1 | Below 40 % of students scoring more than average marks        |  |  |  |  |  |
| Level 2 | evel 2 40-59.99 % of students scoring more than average marks |  |  |  |  |  |
| Level 3 | 60 % and above students scoring more than average marks       |  |  |  |  |  |

| Average<br>Attainment by<br>Direct Method | Average<br>Attainment by<br>Indirect Method | 70% of<br>Average<br>Attainment by<br>direct method | 30 % of Average<br>Attainment by<br>indirect method | Average | Attainment Level |
|---|---|---|---|---------|------------------|
| 1.85                                      | 3   | 1.3   | 0.9   | 2.2     | 4                |

| Program<br>Outcome Level | Target<br>Attainment |
|--------------------------|----------------------|
| Level 1                  | 0.5 - 1.0            |
| Level 2                  | 1.0 - 1.5            |
| Level 3                  | 1.5 - 2.0            |
| Level 4                  | 2.0 - 2.5            |
| Level 5                  | 2.5 - 3.0            |





# **Tuljaram Chaturchand College of Arts, Science & Commerce, Baramati (Autonomous)**

# Course and Program Outcome Attainment Department of Computer Science

# **Under Graduate Program : B.Sc.Computer Science**

| Sem | Course<br>Code | Course Title  | Total No.of<br>Students | % of<br>Students<br>above 60<br>%<br>in ESE | Level of<br>Attainment<br>ESE | 60 %<br>Attainment<br>Level in<br>end⊪term<br>exam (I) | % of<br>Students<br>above 60<br>% in CIA | Level of<br>Attain<br>ment<br>CIA | 40 %<br>Attainment<br>Level in<br>CIA<br>exam (II) | Attain<br>ment of<br>Course<br>(I+II) |
|-----|----------------|---|-------------------------|---|-------------------------------|--|--|-----------------------------------|--|---------------------------------------|
| V   | CSCO3501       | SYSTEM PROGRAMMING & OPERATING SYSTEM                       | 128                     | 17.19                                       | 1                             | 0.6  | 90.62                                    | 3                                 | 1.2  | 1.8                                   |
|     | CSCO3502       | THEORETICAL COMPUTER SCIENCE                                | 128                     | 21.09                                       | 1                             | 0.6  | 92.97                                    | 3                                 | 1.2  | 1.8                                   |
|     | CSCO3503       | COMPUTER NETWORKS-I   | 128                     | 24.22                                       | 1                             | 0.6  | 82.03                                    | 3                                 | 1.2  | 1.8                                   |
|     | CSCO3504       | WEB DEVELOPMENT – I   |                         | 11.72                                       | 1                             | 0.6  | 70.31                                    | 3                                 | 1.2  | 1.8                                   |
|     | CSCO3505       | ADVANCED PROGRAMMING IN JAVA                                | 128                     | 4.69  | 1                             | 0.6  | 75.78                                    | 3                                 | 1.2  | 1.8                                   |
|     | CSCO3506       | OBJECT ORIENTED SOFTWARE ENGINEERING                        | 128                     | 23.44                                       | 1                             | 0.6  | 96.09                                    | 3                                 | 1.2  | 1.8                                   |
|     | CSCO3507       | LAB COURSE I: BASED ON CSCO3501                             | 128                     | 35.16                                       | 1                             | 0.6  | 91.41                                    | 3                                 | 1.2  | 1.8                                   |
|     | CSCO3508       | LAB COURSE II: BASED ON CSCO3505                            | 128                     | 40.62                                       | 2                             | 1.2  | 36.72                                    | 1                                 | 0.4  | 1.6                                   |
|     | CSCO3509       | LAB COURSE III: BASED ON CSCO3504                           | 128                     | 46.09                                       | 2                             | 1.2  | 58.59                                    | 2                                 | 0.8  | 2                                     |
| VI  | CSCO3601       | ADVANCED OPERATING SYSTEM                                   | 128                     | 25  | 1                             | 0.6  | 87.5                                     | 3                                 | 1.2  | 1.8                                   |
|     | CSCO3602       | COMPILER CONSTRUCTION                                       | 128                     | 45.31                                       | 2                             | 1.2  | 82.81                                    | 3                                 | 1.2  | 2.4                                   |
|     | CSCO3603       | COMPUTER NETWORKS - II                                      | 128                     | 54.69                                       | 2                             | 1.2  | 84.38                                    | 3                                 | 1.2  | 2.4                                   |
|     | CSCO3604       | WEB DEVELOPMENT-II  | 128                     | 28.12                                       | 1                             | 0.6  | 92.19                                    | 3                                 | 1.2  | 1.8                                   |
|     | CSCO3605       | ADVANCED JAVA TECHNOLOGIES – FRAMEWORKS                     | 128                     | 23.44                                       | 1                             | 0.6  | 76.56                                    | 3                                 | 1.2  | 1.8                                   |
|     | CSCO3606       | SOFTWARE METRICS & PROJECT MANAGEMENT                       | 128                     | 46.09                                       | 2                             | 1.2  | 94.53                                    | 3                                 | 1.2  | 2.4                                   |
|     | CSCO3607       | LAB COURSE I: BASED ON CSCO3601                             | 128                     | 47.66                                       | 2                             | 1.2  | 75.78                                    | 3                                 | 1.2  | 2.4                                   |
|     | CSCO3608       | LAB COURSE II: BASED ON CSCO3605 & MINI PROJECT USING JAVA  | 128                     | 41.41                                       | 2                             | 1.2  | 60.16                                    | 3                                 | 1.2  | 2.4                                   |
|     | CSCO3609       | LAB COURSE III: BASED ON CSCO3604 & MINI PROJECT USING PHP. | 128                     | 78.91                                       | 3                             | 1.8  | 76.56                                    | 3                                 | 1.2  | 3                                     |
|     |                |   |                         |   |                               |  |  |                                   |  |                                       |


| Total   | 2304 | 614.85 | 27  | 16.2 | 1424.99 | 51   | 20.4 | 36.6 |
|---------|------|--------|-----|------|---------|------|------|------|
| Average | 128  | 34.16  | 1.5 | 0.9  | 79.17   | 2.83 | 1.13 | 2.03 |



|         | Levels of End Semester Examination                      |
|---------|---|
| Level 1 | Below 40 % of students scoring more than average marks  |
| Level 2 | 40-59.99 % of students scored more than average marks   |
| Level 3 | 60 % and above students scoring more than average marks |
|         | Levels of Continuous Internal Assessment                |
| Level 1 | Below 40 % of students scoring more than average marks  |
| Level 2 | 40-59.99 % of students scoring more than average marks  |
| Level 3 | 60 % and above students scoring more than average marks |

| Average<br>Attainment by<br>Direct Method | Average<br>Attainment by<br>Indirect Method | 70% of<br>Average<br>Attainment by<br>direct method | 30 % of Average<br>Attainment by<br>indirect method | Average | Attainment Level |
|---|---|---|---|---------|------------------|
| 2.03                                      | 3   | 1.42  | 0.9   | 2.32    | 4                |

| Program<br>Outcome Level | Target<br>Attainment |
|--------------------------|----------------------|
| Level 1                  | 0.5 - 1.0            |
| Level 2                  | 1.0 - 1.5            |
| Level 3                  | 1.5 - 2.0            |
| Level 4                  | 2.0 - 2.5            |
| Level 5                  | 2.5 - 3.0            |





# Tuljaram Chaturchand College of Arts, Science & Commerce, Baramati (Autonomous) Course and Program Outcome Attainment

### **Department of Statistics**

#### **Under Graduate Program: B.Sc.Statistics**

| Sem | Course<br>Code | Course Title                                | Total No.of<br>Students | % of<br>Students<br>above 60<br>%<br>in ESE | Level of<br>Attainment<br>ESE | 60 %<br>Attainment<br>Level in<br>end⊪term<br>exam (I) | % of<br>Students<br>above 60<br>% in CIA | Level of<br>Attain<br>ment<br>CIA | 40 %<br>Attainment<br>Level in<br>CIA<br>exam (II) | Attain<br>ment of<br>Course<br>(I+II) |
|-----|----------------|---|-------------------------|---|-------------------------------|--|--|-----------------------------------|--|---------------------------------------|
| V   | STAT3501       | DISTRIBUTION THEORY                         | 36                      | 52.78                                       | 2                             | 1.2  | 97.22                                    | 3                                 | 1.2  | 2.4                                   |
|     | STAT3502       | STATISTICAL INFERENCE- I                    | 36                      | 50  | 2                             | 1.2  | 100                                      | 3                                 | 1.2  | 2.4                                   |
|     | STAT3503       | SAMPLING METHODS                            | 36                      | 22.22                                       | 1                             | 0.6  | 94.44                                    | 3                                 | 1.2  | 1.8                                   |
|     | STAT3504       | DESIGN OF EXPERIMENTS                       | 36                      | 61.11                                       | 3                             | 1.8  | 100                                      | 3                                 | 1.2  | 3                                     |
|     | STAT3505       | C- PROGRAMMING                              | 36                      | 30.56                                       | 1                             | 0.6  | 100                                      | 3                                 | 1.2  | 1.8                                   |
|     | STAT3506(A)    | INTRODUCTION TO STOCHASTIC PROCESSES        | 36                      | 47.22                                       | 2                             | 1.2  | 94.44                                    | 3                                 | 1.2  | 2.4                                   |
|     | STAT3507       | STATISTICS PRACTICAL- V                     | 36                      | 91.67                                       | 3                             | 1.8  | 100                                      | 3                                 | 1.2  | 3                                     |
|     | STAT3508       | STATISTICS PRACTICAL- VI                    | 36                      | 100   | 3                             | 1.8  | 100                                      | 3                                 | 1.2  | 3                                     |
|     | STAT3509       | STATISTICS PRACTICAL- VII                   | 36                      | 97.22                                       | 3                             | 1.8  | 100                                      | 3                                 | 1.2  | 3                                     |
| VI  | STAT3601       | INTRODUCTION TO REGRESSION ANALYSIS         | 36                      | 72.22                                       | 3                             | 1.8  | 94.44                                    | 3                                 | 1.2  | 3                                     |
|     | STAT3602       | STATISTICAL INFERENCE- II                   | 36                      | 69.44                                       | 3                             | 1.8  | 88.89                                    | 3                                 | 1.2  | 3                                     |
|     | STAT3603       | STATISTICAL QUALITY CONTROL AND RELIABILITY | 36                      | 75  | 3                             | 1.8  | 86.11                                    | 3                                 | 1.2  | 3                                     |
|     | STAT3604       | OPERATIONS RESEARCH                         | 36                      | 80.56                                       | 3                             | 1.8  | 94.44                                    | 3                                 | 1.2  | 3                                     |
|     | STAT3605       | STATISTICAL COMPUTING USING R- SOFTWARE     | 36                      | 80.56                                       | 3                             | 1.8  | 100                                      | 3                                 | 1.2  | 3                                     |
|     | STAT3606(B)    | ACTURIAL STATISTICS                         | 36                      | 50  | 2                             | 1.2  | 86.11                                    | 3                                 | 1.2  | 2.4                                   |
|     | STAT3607       | STATISTICS PRACTICAL- VIII                  | 36                      | 75  | 3                             | 1.8  | 97.22                                    | 3                                 | 1.2  | 3                                     |
|     | STAT3608       | STATISTICS PRACTICAL- IX                    | 36                      | 91.67                                       | 3                             | 1.8  | 97.22                                    | 3                                 | 1.2  | 3                                     |
|     | STAT3609       | PROJECT                                     | 36                      | 100   | 3                             | 1.8  | 100                                      | 3                                 | 1.2  | 3                                     |
|     |                |   |                         |   |                               |  |  |                                   |  |                                       |


| Total   | 648 | 1247.23 | 46   | 27.6 | 730.53 | 54 | 21.6 | 49.2 |
|---------|-----|---------|------|------|--------|----|------|------|
| Average | 36  | 69.29   | 2.56 | 1.53 | 96.14  | 3  | 1.2  | 2.73 |



|         | Levels of End Semester Examination                      |
|---------|---|
| Level 1 | Below 40 % of students scoring more than average marks  |
| Level 2 | 40-59.99 % of students scored more than average marks   |
| Level 3 | 60 % and above students scoring more than average marks |
|         | Levels of Continuous Internal Assessment                |
| Level 1 | Below 40 % of students scoring more than average marks  |
| Level 2 | 40-59.99 % of students scoring more than average marks  |
| Level 3 | 60 % and above students scoring more than average marks |

| Average<br>Attainment by<br>Direct Method | Average<br>Attainment by<br>Indirect Method | 70% of<br>Average<br>Attainment by<br>direct method | 30 % of Average<br>Attainment by<br>indirect method | Average | Attainment Level |
|---|---|---|---|---------|------------------|
| 2.73                                      | 3   | 1.91  | 0.9   | 2.81    | 5                |

| Program<br>Outcome Level | Target<br>Attainment |
|--------------------------|----------------------|
| Level 1                  | 0.5 - 1.0            |
| Level 2                  | 1.0 - 1.5            |
| Level 3                  | 1.5 - 2.0            |
| Level 4                  | 2.0 - 2.5            |
| Level 5                  | 2.5 - 3.0            |





# Tuljaram Chaturchand College of Arts, Science & Commerce, Baramati (Autonomous) Course and Program Outcome Attainment

#### **Department of Zoology**

#### **Under Graduate Program: B.Sc.Zoology**

| Sem | Course<br>Code | Course Title                         | Total No.of<br>Students | % of<br>Students<br>above 60<br>%<br>in ESE | Level of<br>Attainment<br>ESE | 60 %<br>Attainment<br>Level in<br>end⊪term<br>exam (I) | % of<br>Students<br>above 60<br>% in CIA | Level of<br>Attain<br>ment<br>CIA | 40 %<br>Attainment<br>Level in<br>CIA<br>exam (II) | Attain<br>ment of<br>Course<br>(I+II) |
|-----|----------------|--------------------------------------|-------------------------|---|-------------------------------|--|--|-----------------------------------|--|---------------------------------------|
| V   | ZOO3501        | ANIMAL SYSTEMATICS & DIVERSITY-V     | 46                      | 17.39                                       | 1                             | 0.6  | 86.96                                    | 3                                 | 1.2  | 1.8                                   |
|     | ZOO3502        | MAMMALIAN HISTOLOGY                  | 46                      | 36.96                                       | 1                             | 0.6  | 89.13                                    | 3                                 | 1.2  | 1.8                                   |
|     | ZOO3503        | BIOCHEMISTRY                         | 46                      | 23.91                                       | 1                             | 0.6  | 67.39                                    | 3                                 | 1.2  | 1.8                                   |
|     | ZOO3504        | ENVIRONMENTAL BIOLOGY & TOXICOLOGY   | 46                      | 43.48                                       | 2                             | 1.2  | 91.3                                     | 3                                 | 1.2  | 2.4                                   |
|     | ZOO3505        | PARASITOLOGY                         | 46                      | 28.26                                       | 1                             | 0.6  | 80.43                                    | 3                                 | 1.2  | 1.8                                   |
|     | ZOO3506        | CELL BIOLOGY                         | 46                      | 13.04                                       | 1                             | 0.6  | 63.04                                    | 3                                 | 1.2  | 1.8                                   |
|     | ZOO3507        | ZOOLOGY PRACTICAL-V                  | 46                      | 41.3  | 2                             | 1.2  | 91.3                                     | 3                                 | 1.2  | 2.4                                   |
|     | ZOO3508        | ZOOLOGY PRACTICAL-VI                 | 46                      | 63.04                                       | 3                             | 1.8  | 95.65                                    | 3                                 | 1.2  | 3                                     |
|     | ZOO3509        | ZOOLOGY PRACTICAL-VII                | 46                      | 47.83                                       | 2                             | 1.2  | 78.26                                    | 3                                 | 1.2  | 2.4                                   |
| VI  | ZOO3601        | BIOLOGICAL TECHNIQUES                | 46                      | 43.48                                       | 2                             | 1.2  | 89.13                                    | 3                                 | 1.2  | 2.4                                   |
|     | ZOO3602        | MAMMALIAN PHYSIOLOGY & ENDOCRINOLOGY | 46                      | 32.61                                       | 1                             | 0.6  | 86.96                                    | 3                                 | 1.2  | 1.8                                   |
|     | ZOO3603        | GENETICS & MOLECULAR BIOLOGY         | 46                      | 41.3  | 2                             | 1.2  | 84.78                                    | 3                                 | 1.2  | 2.4                                   |
|     | ZOO3604        | ORGANIC EVOLUTION                    | 46                      | 39.13                                       | 1                             | 0.6  | 80.43                                    | 3                                 | 1.2  | 1.8                                   |
|     | ZOO3605        | GENERAL EMBRYOLOGY                   | 46                      | 36.96                                       | 1                             | 0.6  | 97.83                                    | 3                                 | 1.2  | 1.8                                   |
|     | ZOO3606        | MEDICAL ENTOMOLOGY                   | 46                      | 28.26                                       | 1                             | 0.6  | 100                                      | 3                                 | 1.2  | 1.8                                   |
|     | ZOO3607        | ZOOLOGY PRACTICAL-VIII               | 46                      | 67.39                                       | 3                             | 1.8  | 93.48                                    | 3                                 | 1.2  | 3                                     |
|     | ZOO3608        | ZOOLOGY PRACTICAL-IX                 | 46                      | 67.39                                       | 3                             | 1.8  | 97.83                                    | 3                                 | 1.2  | 3                                     |
|     | ZOO3609        | PROJECT                              | 46                      | 52.17                                       | 2                             | 1.2  | 91.3                                     | 3                                 | 1.2  | 2.4                                   |
|     |                |                                      |                         |   |                               |  |  |                                   |  |                                       |


| Total   | 828 | 723.9 | 30   | 18 | 1565.2 | 54 | 21.6 | 39.6 |
|---------|-----|-------|------|----|--------|----|------|------|
| Average | 46  | 40.22 | 1.67 | 1  | 86.96  | 3  | 1.2  | 2.2  |



|         | Levels of End Semester Examination                      |
|---------|---|
| Level 1 | Below 40 % of students scoring more than average marks  |
| Level 2 | 40-59.99 % of students scored more than average marks   |
| Level 3 | 60 % and above students scoring more than average marks |
|         | Levels of Continuous Internal Assessment                |
| Level 1 | Below 40 % of students scoring more than average marks  |
| Level 2 | 40-59.99 % of students scoring more than average marks  |
| Level 3 | 60 % and above students scoring more than average marks |

| Average<br>Attainment by<br>Direct Method | Average<br>Attainment by<br>Indirect Method | 70% of<br>Average<br>Attainment by<br>direct method | 30 % of Average<br>Attainment by<br>indirect method | Average | Attainment Level |
|---|---|---|---|---------|------------------|
| 2.2                                       | 3   | 1.54  | 0.9   | 2.44    | 4                |

| Program<br>Outcome Level | Target<br>Attainment |
|--------------------------|----------------------|
| Level 1                  | 0.5 - 1.0            |
| Level 2                  | 1.0 - 1.5            |
| Level 3                  | 1.5 - 2.0            |
| Level 4                  | 2.0 - 2.5            |
| Level 5                  | 2.5 - 3.0            |





# Tuljaram Chaturchand College of Arts, Science & Commerce, Baramati (Autonomous) Course and Program Outcome Attainment

#### Department of Botany

#### **Under Graduate Program : B.Sc.Botany**

| Sem | Course<br>Code | Course Title  | Total No.of<br>Students | % of<br>Students<br>above 60<br>%<br>in ESE | Level of<br>Attainment<br>ESE | 60 %<br>Attainment<br>Level in<br>enditerm<br>exam (I) | % of<br>Students<br>above 60<br>% in CIA | Level of<br>Attain<br>ment<br>CIA | 40 %<br>Attainment<br>Level in<br>CIA<br>exam (II) | Attain<br>ment of<br>Course<br>(I+II) |
|-----|----------------|---|-------------------------|---|-------------------------------|--|--|-----------------------------------|--|---------------------------------------|
| V   | BOT3501        | CRYPTOGAMIC BOTANY (ALGAE, FUNGI, BRYOPHYTES & PTERIDOPHYTES) | 37                      | 35.14                                       | 1                             | 0.6  | 89.19                                    | 3                                 | 1.2  | 1.8                                   |
|     | BOT3502        | SPERMATOPHYTA AND PALAEOBOTANY                                | 37                      | 8.11  | 1                             | 0.6  | 78.38                                    | 3                                 | 1.2  | 1.8                                   |
|     | BOT3503        | CELL AND MOLECULAR BIOLOGY                                    | 37                      | 24.32                                       | 1                             | 0.6  | 100                                      | 3                                 | 1.2  | 1.8                                   |
|     | BOT3504        | INDUSTRIAL BOTANY   | 37                      | 67.57                                       | 3                             | 1.8  | 94.59                                    | 3                                 | 1.2  | 3                                     |
|     | BOT3505        | BIOSTATISTICS   | 37                      | 16.22                                       | 1                             | 0.6  | 100                                      | 3                                 | 1.2  | 1.8                                   |
|     | BOT3506        | RESEARCH METHODOLOGY  | 37                      | 21.62                                       | 1                             | 0.6  | 43.24                                    | 2                                 | 0.8  | 1.4                                   |
|     | BOT3507        | BOTANY PRACTICAL-I  | 37                      | 64.86                                       | 3                             | 1.8  | 43.24                                    | 2                                 | 0.8  | 2.6                                   |
|     | BOT3508        | BOTANY PRACTICAL-II   | 37                      | 78.38                                       | 3                             | 1.8  | 59.46                                    | 2                                 | 0.8  | 2.6                                   |
|     | BOT3509        | BOTANY PRACTICAL-III  | 37                      | 67.57                                       | 3                             | 1.8  | 62.16                                    | 3                                 | 1.2  | 3                                     |
| VI  | BOT3601        | PLANT PHYSIOLOGY AND BIOCHEMISTRY                             | 37                      | 24.32                                       | 1                             | 0.6  | 45.95                                    | 2                                 | 0.8  | 1.4                                   |
|     | BOT3602        | PLANT BIOTECHNOLOGY   | 37                      | 21.62                                       | 1                             | 0.6  | 51.35                                    | 2                                 | 0.8  | 1.4                                   |
|     | BOT3603        | GENETICS AND PLANT BREEDING                                   | 37                      | 18.92                                       | 1                             | 0.6  | 54.05                                    | 2                                 | 0.8  | 1.4                                   |
|     | BOT3604        | PLANT PATHOLOGY   | 37                      | 48.65                                       | 2                             | 1.2  | 81.08                                    | 3                                 | 1.2  | 2.4                                   |
|     | BOT3605        | PHARMACOGNOSY   | 37                      | 29.73                                       | 1                             | 0.6  | 94.59                                    | 3                                 | 1.2  | 1.8                                   |
|     | BOT3606        | BOTANICAL TECHNIQUES  | 37                      | 21.62                                       | 1                             | 0.6  | 100                                      | 3                                 | 1.2  | 1.8                                   |
|     | BOT3607        | BOTANY PRACTICAL - I  | 37                      | 70.27                                       | 3                             | 1.8  | 59.46                                    | 2                                 | 0.8  | 2.6                                   |
|     | BOT3608        | BOTANY PRACTICAL - II   | 37                      | 89.19                                       | 3                             | 1.8  | 40.54                                    | 2                                 | 0.8  | 2.6                                   |
|     | BOT3609        | PROJECT   | 37                      | 89.19                                       | 3                             | 1.8  | 27.03                                    | 1                                 | 0.4  | 2.2                                   |
|     |                |   |                         |   |                               |  |  |                                   |  |                                       |


| Total   | 666 | 797.3 | 33   | 19.8 | 1224.31 | 44   | 17.6 | 37.4 |
|---------|-----|-------|------|------|---------|------|------|------|
| Average | 37  | 44.29 | 1.83 | 1.1  | 68.02   | 2.44 | 0.98 | 2.08 |



|         | Levels of End Semester Examination                      |  |  |  |  |
|---------|---|--|--|--|--|
| Level 1 | Below 40 % of students scoring more than average marks  |  |  |  |  |
| Level 2 | 40-59.99 % of students scored more than average marks   |  |  |  |  |
| Level 3 | 60 % and above students scoring more than average marks |  |  |  |  |
|         | Levels of Continuous Internal Assessment                |  |  |  |  |
| Level 1 | Below 40 % of students scoring more than average marks  |  |  |  |  |
| Level 2 | 40-59.99 % of students scoring more than average marks  |  |  |  |  |
| Level 3 | 60 % and above students scoring more than average marks |  |  |  |  |

| Average<br>Attainment by<br>Direct Method | Average<br>Attainment by<br>Indirect Method | 70% of<br>Average<br>Attainment by<br>direct method | 30 % of Average<br>Attainment by<br>indirect method | Average | Attainment Level |
|---|---|---|---|---------|------------------|
| 2.08                                      | 3   | 1.46  | 0.9   | 2.36    | 4                |

| Program<br>Outcome Level | Target<br>Attainment |
|--------------------------|----------------------|
| Level 1                  | 0.5 - 1.0            |
| Level 2                  | 1.0 - 1.5            |
| Level 3                  | 1.5 - 2.0            |
| Level 4                  | 2.0 - 2.5            |
| Level 5                  | 2.5 - 3.0            |





# Tuljaram Chaturchand College of Arts, Science & Commerce, Baramati (Autonomous) Course and Program Outcome Attainment

#### **Department of Chemistry**

#### **Under Graduate Program : B.Sc.Chemistry**

| Sem | Course<br>Code | Course Title   | Total No.of<br>Students | % of<br>Students<br>above 60<br>%<br>in ESE | Level of<br>Attainment<br>ESE | 60 %<br>Attainment<br>Level in<br>endlterm<br>exam (I) | % of<br>Students<br>above 60<br>% in CIA | Level of<br>Attain<br>ment<br>CIA | 40 %<br>Attainment<br>Level in<br>CIA<br>exam (II) | Attain<br>ment of<br>Course<br>(I+II) |
|-----|----------------|--|-------------------------|---|-------------------------------|--|--|-----------------------------------|--|---------------------------------------|
| V   | CHEM3501       | PHYSICAL CHEMISTRY- I  | 64                      | 35.94                                       | 1                             | 0.6  | 93.75                                    | 3                                 | 1.2  | 1.8                                   |
|     | CHEM3502       | INORGANIC CHEMISTRY-I  | 64                      | 34.38                                       | 1                             | 0.6  | 98.44                                    | 3                                 | 1.2  | 1.8                                   |
|     | CHEM3503       | ORGANIC CHEMISTRY-I  | 64                      | 12.5  | 1                             | 0.6  | 73.44                                    | 3                                 | 1.2  | 1.8                                   |
|     | CHEM3504       | ANALYTICAL CHEMISTRY-I   | 64                      | 32.81                                       | 1                             | 0.6  | 90.62                                    | 3                                 | 1.2  | 1.8                                   |
|     | CHEM3505       | INDUSTRIAL CHEMISTRY-I   | 64                      | 51.56                                       | 2                             | 1.2  | 93.75                                    | 3                                 | 1.2  | 2.4                                   |
|     | CHEM3506(D)    | ENVIRONMENTAL AND GREEN CHEMISTRY-I                              | 64                      | 23.44                                       | 1                             | 0.6  | 85.94                                    | 3                                 | 1.2  | 1.8                                   |
|     | CHEM3507       | PHYSICAL CHEMISTRY PRACTICAL-I                                   | 64                      | 92.19                                       | 3                             | 1.8  | 96.88                                    | 3                                 | 1.2  | 3                                     |
|     | CHEM3508       | INORGANIC CHEMISTRY PRACTICAL- I                                 | 64                      | 98.44                                       | 3                             | 1.8  | 92.19                                    | 3                                 | 1.2  | 3                                     |
|     | CHEM3509       | ORGANIC CHEMISTRY PRACTICAL-I                                    | 64                      | 89.06                                       | 3                             | 1.8  | 90.62                                    | 3                                 | 1.2  | 3                                     |
| VI  | CHEM3601       | PHYSICAL CHEMISTRY- II   | 64                      | 37.5  | 1                             | 0.6  | 98.44                                    | 3                                 | 1.2  | 1.8                                   |
|     | CHEM3602       | INORGANIC CHEMISTRY-II   | 64                      | 43.75                                       | 2                             | 1.2  | 98.44                                    | 3                                 | 1.2  | 2.4                                   |
|     | CHEM3603       | ORGANIC CHEMISTRY-II   | 64                      | 18.75                                       | 1                             | 0.6  | 90.62                                    | 3                                 | 1.2  | 1.8                                   |
|     | CHEM3604       | ANALYTICAL CHEMISTRY-II  | 64                      | 54.69                                       | 2                             | 1.2  | 98.44                                    | 3                                 | 1.2  | 2.4                                   |
|     | CHEM3605       | INDUSTRIAL CHEMISTRY-II  | 64                      | 37.5  | 1                             | 0.6  | 95.31                                    | 3                                 | 1.2  | 1.8                                   |
|     | CHEM3606(D)    | ENVIRONMENTAL AND GREEN CHEMISTRY-II                             | 64                      | 28.12                                       | 1                             | 0.6  | 95.31                                    | 3                                 | 1.2  | 1.8                                   |
|     | CHEM3607       | PHYSICAL CHEMISTRY PRACTICAL-II OR PHYSICAL CHEMISTRY PROJECT    | 64                      | 95.31                                       | 3                             | 1.8  | 100                                      | 3                                 | 1.2  | 3                                     |
|     | CHEM3608       | INORGANIC CHEMISTRY PRACTICAL- II OR INORGANIC CHEMISTRY PROJECT | 64                      | 85.94                                       | 3                             | 1.8  | 100                                      | 3                                 | 1.2  | 3                                     |
|     | CHEM3609       | ORGANIC CHEMISTRY PRACTICAL – II OR ORGANIC CHEMISTRY PROJECT    | 64                      | 92.19                                       | 3                             | 1.8  | 98.44                                    | 3                                 | 1.2  | 3                                     |
|     |                |  |                         |   |                               |  |  |                                   |  |                                       |


| Total   | 1152 | 964.07 | 33   | 19.8 | 690.63 | 54 | 21.6 | 41.4 |
|---------|------|--------|------|------|--------|----|------|------|
| Average | 64   | 53.56  | 1.83 | 1.1  | 93.92  | 3  | 1.2  | 2.3  |



|         | Levels of End Semester Examination                      |  |  |  |  |
|---------|---|--|--|--|--|
| Level 1 | Below 40 % of students scoring more than average marks  |  |  |  |  |
| Level 2 | 40-59.99 % of students scored more than average marks   |  |  |  |  |
| Level 3 | 60 % and above students scoring more than average marks |  |  |  |  |
|         | Levels of Continuous Internal Assessment                |  |  |  |  |
| Level 1 | Below 40 % of students scoring more than average marks  |  |  |  |  |
| Level 2 | 40-59.99 % of students scoring more than average marks  |  |  |  |  |
| Level 3 | 60 % and above students scoring more than average marks |  |  |  |  |

| Average<br>Attainment by<br>Direct Method | Average<br>Attainment by<br>Indirect Method | 70% of<br>Average<br>Attainment by<br>direct method | 30 % of Average<br>Attainment by<br>indirect method | Average | Attainment Level |
|---|---|---|---|---------|------------------|
| 2.3                                       | 3   | 1.61  | 0.9   | 2.51    | 5                |

| Program<br>Outcome Level | Target<br>Attainment |
|--------------------------|----------------------|
| Level 1                  | 0.5 - 1.0            |
| Level 2                  | 1.0 - 1.5            |
| Level 3                  | 1.5 - 2.0            |
| Level 4                  | 2.0 - 2.5            |
| Level 5                  | 2.5 - 3.0            |



# STURCHAR BARAMATI & BARAMATI &

### **Tuljaram Chaturchand College of Arts, Science & Commerce, Baramati (Autonomous)**

# **Course and Program Outcome Attainment**

#### **Department of Commerce**

**Under Graduate Program: B.Com.** 

| Sem | Course<br>Code | Course Title                     | Total No.of<br>Students | % of<br>Students<br>above 60<br>%<br>in ESE | Level of<br>Attainment<br>ESE | 60 %<br>Attainment<br>Level in<br>enditerm<br>exam (I) | % of<br>Students<br>above 60<br>% in CIA | Level of<br>Attain<br>ment<br>CIA | 40 %<br>Attainment<br>Level in<br>CIA<br>exam (II) | Attain<br>ment of<br>Course<br>(I+II) |
|-----|----------------|----------------------------------|-------------------------|---|-------------------------------|--|--|-----------------------------------|--|---------------------------------------|
| ٧   | COMBRF3501     | BUSINESS REGULATORY FRAMEWORK-I  | 459                     | 18.95                                       | 1                             | 0.6  | 59.04                                    | 2                                 | 8.0  | 1.4                                   |
|     | COMAA3502      | ADVANCED ACCOUNTING-I            | 459                     | 13.94                                       | 1                             | 0.6  | 44.44                                    | 2                                 | 0.8  | 1.4                                   |
|     | COMIE3503      | INTERNATIONAL ECONOMICS-I        | 459                     | 19.83                                       | 1                             | 0.6  | 72.77                                    | 3                                 | 1.2  | 1.8                                   |
|     | COMA3504       | AUDITING                         | 459                     | 15.03                                       | 1                             | 0.6  | 39.65                                    | 1                                 | 0.4  | 1                                     |
|     | COMMM3505A     | MARKETING MANAGEMENT-III         | 120                     | 14.17                                       | 1                             | 0.6  | 46.67                                    | 2                                 | 0.8  | 1.4                                   |
|     | COMCWA3505     | COST AND WORKS ACCOUNTING-III    | 117                     | 34.19                                       | 1                             | 0.6  | 40.17                                    | 2                                 | 0.8  | 1.4                                   |
|     | COMBF3505C     | BANKING AND FINANCE-III          | 177                     | 26.55                                       | 1                             | 0.6  | 53.67                                    | 2                                 | 0.8  | 1.4                                   |
|     | COMBS3505D     | BUSINESS STATISTICS-III          | 45                      | 17.78                                       | 1                             | 0.6  | 46.67                                    | 2                                 | 0.8  | 1.4                                   |
|     | COMMM3506A     | MARKETING MANAGEMENT-IV          | 120                     | 12.5  | 1                             | 0.6  | 64.17                                    | 3                                 | 1.2  | 1.8                                   |
|     | COMCWA3506     | COST AND WORKS ACCOUNTING-IV     | 117                     | 43.59                                       | 2                             | 1.2  | 62.39                                    | 3                                 | 1.2  | 2.4                                   |
|     | COMBF3506C     | BANKING AND FINANCE-IV           | 177                     | 24.86                                       | 1                             | 0.6  | 89.83                                    | 3                                 | 1.2  | 1.8                                   |
|     | COMBS3506D     | BUSINESS STATISTICS-IV           | 45                      | 31.11                                       | 1                             | 0.6  | 62.22                                    | 3                                 | 1.2  | 1.8                                   |
| VI  | COMBRF3601     | BUSINESS REGULATORY FRAMEWORK-II | 459                     | 37.25                                       | 1                             | 0.6  | 53.81                                    | 2                                 | 0.8  | 1.4                                   |
|     | COMAA3602      | ADVANCED ACCOUNTING - II         | 459                     | 37.47                                       | 1                             | 0.6  | 57.3                                     | 2                                 | 0.8  | 1.4                                   |
|     | COMIE3603      | INTERNATIONAL ECONOMICS - II     | 459                     | 23.97                                       | 1                             | 0.6  | 85.19                                    | 3                                 | 1.2  | 1.8                                   |
|     | COMT3604       | TAXATION                         | 459                     | 51.2  | 2                             | 1.2  | 58.39                                    | 2                                 | 0.8  | 2                                     |
|     | COMMM3605A     | MARKETING MANAGEMENT - V         | 120                     | 33.33                                       | 1                             | 0.6  | 58.33                                    | 2                                 | 0.8  | 1.4                                   |
|     | COMCWA3605     | COST AND WORKS ACCOUNTING - V    | 117                     | 46.15                                       | 2                             | 1.2  | 61.54                                    | 3                                 | 1.2  | 2.4                                   |
|     | COMBF3605C     | BANKING AND FINANCE - V          | 177                     | 34.46                                       | 1                             | 0.6  | 42.94                                    | 2                                 | 0.8  | 1.4                                   |
|     |                |                                  |                         |   |                               |  |  |                                   |  |                                       |

| VI | COMBS3605D | BUSINESS STATISTICS - V       | 45    | 35.56  | 1    | 0.6  | 60     | 3    | 1.2  | 1.8  |
|----|------------|-------------------------------|-------|--------|------|------|--------|------|------|------|
|    | COMMM3606A | MARKETING MANAGEMENT - VI     | 120   | 11.67  | 1    | 0.6  | 54.17  | 2    | 0.8  | 1.4  |
|    | COMCWA3606 | COST AND WORKS ACCOUNTING- VI | 117   | 39.32  | 1    | 0.6  | 45.3   | 2    | 0.8  | 1.4  |
|    | COMBF3606C | BANKING AND FINANCE – VI      | 177   | 41.81  | 2    | 1.2  | 96.05  | 3    | 1.2  | 2.4  |
|    | COMBS3606D | BUSINESS STATISTICS - VI      | 45    | 33.33  | 1    | 0.6  | 80     | 3    | 1.2  | 1.8  |
|    |            | Total                         | 5508  | 698.02 | 28   | 16.8 | 434.71 | 57   | 22.8 | 39.6 |
|    |            | Average                       | 229.5 | 29.08  | 1.17 | 0.7  | 59.78  | 2.38 | 0.95 | 1.65 |



|         | Levels of End Semester Examination                      |
|---------|---|
| Level 1 | Below 40 % of students scoring more than average marks  |
| Level 2 | 40-59.99 % of students scored more than average marks   |
| Level 3 | 60 % and above students scoring more than average marks |
|         | Levels of Continuous Internal Assessment                |
| Level 1 | Below 40 % of students scoring more than average marks  |
| Level 2 | 40-59.99 % of students scoring more than average marks  |
| Level 3 | 60 % and above students scoring more than average marks |

| Average<br>Attainment by<br>Direct Method | Average<br>Attainment by<br>Indirect Method | 70% of<br>Average<br>Attainment by<br>direct method | 30 % of Average<br>Attainment by<br>indirect method | Average | Attainment Level |
|---|---|---|---|---------|------------------|
| 1.65                                      | 3   | 1.16  | 0.9   | 2.06    | 4                |

| Program<br>Outcome Level | Target<br>Attainment |
|--------------------------|----------------------|
| Level 1                  | 0.5 - 1.0            |
| Level 2                  | 1.0 - 1.5            |
| Level 3                  | 1.5 - 2.0            |
| Level 4                  | 2.0 - 2.5            |
| Level 5                  | 2.5 - 3.0            |



#### Tuljaram Chaturchand College of Arts, Science & Commerce, Baramati (Autonomous)

#### **Course and Program Outcome Attainment**

#### **Department of Economics**

#### **Under Graduate Program: B.A.Economics**

| Sem | Course<br>Code | Course Title                         | Total No.of<br>Students | % of<br>Students<br>above 60<br>%<br>in ESE | Level of<br>Attainment<br>ESE | 60 %<br>Attainment<br>Level in<br>enditerm<br>exam (I) | % of<br>Students<br>above 60<br>% in CIA | Level of<br>Attain<br>ment<br>CIA | 40 %<br>Attainment<br>Level in<br>CIA<br>exam (II) | Attain<br>ment of<br>Course<br>(I+II) |
|-----|----------------|--------------------------------------|-------------------------|---|-------------------------------|--|--|-----------------------------------|--|---------------------------------------|
| V   | ECOGEN3501     | ECONOMIC DEVELOPMENT AND PLANNING-I  | 62                      | 20.97                                       | 1                             | 0.6  | 64.52                                    | 3                                 | 1.2  | 1.8                                   |
|     | ECOSPL3502     | INTERNATIONAL ECONOMICS-I            | 32                      | 9.38  | 1                             | 0.6  | 75                                       | 3                                 | 1.2  | 1.8                                   |
|     | ECOSPL3503     | ELEMENTARY QUANTITATIVE TECHNIQUE-I  | 32                      | 15.62                                       | 1                             | 0.6  | 53.12                                    | 2                                 | 0.8  | 1.4                                   |
| VI  | ECOGEN3601     | ECONOMIC DEVELOPMENT AND PLANNING-II | 62                      | 12.9  | 1                             | 0.6  | 58.06                                    | 2                                 | 0.8  | 1.4                                   |
|     | ECOSPL3602     | INTERNATIONAL ECONOMICS-II           | 32                      | 18.75                                       | 1                             | 0.6  | 75                                       | 3                                 | 1.2  | 1.8                                   |
|     | ECOSPL3603     | ELEMENTARY QUANTITATIVE TECHNIQUE-II | 32                      | 21.88                                       | 1                             | 0.6  | 40.62                                    | 2                                 | 0.8  | 1.4                                   |
|     |                | Total                                | 252                     | 99.5  | 6                             | 3.6  | 366.32                                   | 15                                | 6  | 9.6                                   |
|     |                | Average                              | 42                      | 16.58                                       | 1                             | 0.6  | 61.05                                    | 2.5                               | 1  | 1.6                                   |



|         | Levels of End Semester Examination                      |
|---------|---|
| Level 1 | Below 40 % of students scoring more than average marks  |
| Level 2 | 40-59.99 % of students scored more than average marks   |
| Level 3 | 60 % and above students scoring more than average marks |
|         | Levels of Continuous Internal Assessment                |
| Level 1 | Below 40 % of students scoring more than average marks  |
| Level 2 | 40-59.99 % of students scoring more than average marks  |
| Level 3 | 60 % and above students scoring more than average marks |

| Average<br>Attainment by<br>Direct Method | Average<br>Attainment by<br>Indirect Method | 70% of<br>Average<br>Attainment by<br>direct method | 30 % of Average<br>Attainment by<br>indirect method | Average | Attainment Level |
|---|---|---|---|---------|------------------|
| 1.6                                       | 3   | 1.12  | 0.9   | 2.02    | 4                |

| Program<br>Outcome Level | Target<br>Attainment |
|--------------------------|----------------------|
| Level 1                  | 0.5 - 1.0            |
| Level 2                  | 1.0 - 1.5            |
| Level 3                  | 1.5 - 2.0            |
| Level 4                  | 2.0 - 2.5            |
| Level 5                  | 2.5 - 3.0            |





# Tuljaram Chaturchand College of Arts, Science & Commerce, Baramati (Autonomous) Course and Program Outcome Attainment

#### **Department of Electronics**

#### **Under Graduate Program : B.Sc.Electronics**

| Sem | Course<br>Code | Course Title   | Total No.of<br>Students | % of<br>Students<br>above 60<br>%<br>in ESE | Level of<br>Attainment<br>ESE | 60 %<br>Attainment<br>Level in<br>end⊪term<br>exam (I) | % of<br>Students<br>above 60<br>% in CIA | Level of<br>Attain<br>ment<br>CIA | 40 %<br>Attainment<br>Level in<br>CIA<br>exam (II) | Attain<br>ment of<br>Course<br>(I+II) |
|-----|----------------|--|-------------------------|---|-------------------------------|--|--|-----------------------------------|--|---------------------------------------|
| V   | ELE3501        | ADVANCED DIGITAL SYSTEM DESIGN USING VERILOG             | 10                      | 10  | 1                             | 0.6  | 100                                      | 3                                 | 1.2  | 1.8                                   |
|     | ELE3502        | 8051 MICROCONTROLLER                                     | 10                      | 10  | 1                             | 0.6  | 100                                      | 3                                 | 1.2  | 1.8                                   |
|     | ELE3503        | ANALOG CIRCUIT DESIGN AND APPLICATIONS OF LINEAR ICS     | 10                      | 10  | 1                             | 0.6  | 100                                      | 3                                 | 1.2  | 1.8                                   |
|     | ELE3504        | PRINCIPLES OF SEMICONDUCTOR DEVICES                      | 10                      | 10  | 1                             | 0.6  | 100                                      | 3                                 | 1.2  | 1.8                                   |
|     | ELE3505        | FUNDAMENTALS OF 'C' PROGRAMMING                          | 10                      | 10  | 1                             | 0.6  | 100                                      | 3                                 | 1.2  | 1.8                                   |
|     | ELE3506        | OPTICAL FIBER COMMUNICATION                              | 10                      | 10  | 1                             | 0.6  | 100                                      | 3                                 | 1.2  | 1.8                                   |
|     | ELE3507        | ELECTRONICS PRACTICAL-I                                  | 10                      | 100   | 3                             | 1.8  | 100                                      | 3                                 | 1.2  | 3                                     |
|     | ELE3508        | ELECTRONICS PRACTICAL – II                               | 10                      | 80  | 3                             | 1.8  | 100                                      | 3                                 | 1.2  | 3                                     |
|     | ELE3509        | ELECTRONICS PRACTICAL – III (PROJECT)                    | 10                      | 90  | 3                             | 1.8  | 100                                      | 3                                 | 1.2  | 3                                     |
| VI  | ELE3601        | ADVANCED COMMUNICATION SYSTEMS                           | 10                      | 30  | 1                             | 0.6  | 100                                      | 3                                 | 1.2  | 1.8                                   |
|     | ELE3602        | 8051 'C' PROGRAMMING AND EMBEDDED SYSTEMS                | 10                      | 10  | 1                             | 0.6  | 100                                      | 3                                 | 1.2  | 1.8                                   |
|     | ELE3603        | POWER DEVICES AND CIRCUITS                               | 10                      | 20  | 1                             | 0.6  | 100                                      | 3                                 | 1.2  | 1.8                                   |
|     | ELE3604        | FOUNDATION OF NANO ELECTRONICS                           | 10                      | 30  | 1                             | 0.6  | 100                                      | 3                                 | 1.2  | 1.8                                   |
|     | ELE3605        | MATHEMATICAL METHODS AND CIRCUIT SIMULATION USING MATLAB | 10                      | 30  | 1                             | 0.6  | 100                                      | 3                                 | 1.2  | 1.8                                   |
|     | ELE3606        | INDUSTRIAL AUTOMATION                                    | 10                      | 90  | 3                             | 1.8  | 100                                      | 3                                 | 1.2  | 3                                     |
|     | ELE3607        | ELECTRONICS PRACTICAL - I                                | 10                      | 100   | 3                             | 1.8  | 100                                      | 3                                 | 1.2  | 3                                     |
|     | ELE3608        | ELECTRONICS PRACTICAL – II                               | 10                      | 100   | 3                             | 1.8  | 100                                      | 3                                 | 1.2  | 3                                     |
|     | ELE3609        | ELECTRONICS PRACTICAL – III (PROJECT)                    | 10                      | 100   | 3                             | 1.8  | 100                                      | 3                                 | 1.2  | 3                                     |
|     |                |  |                         |   |                               |  |  |                                   |  |                                       |

| Total   | 180 | 730   | 27  | 16.2 | 1800 | 54 | 21.6 | 37.8 |
|---------|-----|-------|-----|------|------|----|------|------|
| Average | 10  | 40.56 | 1.5 | 0.9  | 100  | 3  | 1.2  | 2.1  |



|         | Levels of End Semester Examination                      |
|---------|---|
| Level 1 | Below 40 % of students scoring more than average marks  |
| Level 2 | 40-59.99 % of students scored more than average marks   |
| Level 3 | 60 % and above students scoring more than average marks |
|         | Levels of Continuous Internal Assessment                |
| Level 1 | Below 40 % of students scoring more than average marks  |
| Level 2 | 40-59.99 % of students scoring more than average marks  |
| Level 3 | 60 % and above students scoring more than average marks |

| Average<br>Attainment by<br>Direct Method | Average<br>Attainment by<br>Indirect Method | 70% of<br>Average<br>Attainment by<br>direct method | 30 % of Average<br>Attainment by<br>indirect method | Average | Attainment Level |
|---|---|---|---|---------|------------------|
| 2.1                                       | 3   | 1.47  | 0.9   | 2.37    | 4                |

| Program<br>Outcome Level | Target<br>Attainment |
|--------------------------|----------------------|
| Level 1                  | 0.5 - 1.0            |
| Level 2                  | 1.0 - 1.5            |
| Level 3                  | 1.5 - 2.0            |
| Level 4                  | 2.0 - 2.5            |
| Level 5                  | 2.5 - 3.0            |



### **Tuljaram Chaturchand College of Arts, Science & Commerce, Baramati (Autonomous)**

# **Course and Program Outcome Attainment**

#### **Department of English**

#### **Under Graduate Program: B.A.English**


| Sem | Course<br>Code | Course Title                                      | Total No.of<br>Students | % of<br>Students<br>above 60<br>%<br>in ESE | Level of<br>Attainment<br>ESE | 60 %<br>Attainment<br>Level in<br>enditerm<br>exam (I) | % of<br>Students<br>above 60<br>% in CIA | Level of<br>Attain<br>ment<br>CIA | 40 %<br>Attainment<br>Level in<br>CIA<br>exam (II) | Attain<br>ment of<br>Course<br>(I+II) |
|-----|----------------|---|-------------------------|---|-------------------------------|--|--|-----------------------------------|--|---------------------------------------|
| ٧   | ENGCO3501      | COMPULSORY ENGLISH                                | 167                     | 4.79  | 1                             | 0.6  | 37.72                                    | 1                                 | 0.4  | 1                                     |
|     | ENGGEN3502     | ADVANCED STUDY OF ENGLISH LANGUAGE AND LITERATURE | 14                      | 21.43                                       | 1                             | 0.6  | 42.86                                    | 2                                 | 0.8  | 1.4                                   |
|     | ENGSPL3503     | APPRECIATING NOVEL                                | 5                       | 40  | 2                             | 1.2  | 60                                       | 3                                 | 1.2  | 2.4                                   |
|     | ENGSPL3504     | INTRODUCTION TO LITERARY CRITICISM                | 5                       | 40  | 2                             | 1.2  | 100                                      | 3                                 | 1.2  | 2.4                                   |
| VI  | ENGCO3601      | COMPULSORY ENGLISH                                | 167                     | 7.78  | 1                             | 0.6  | 27.54                                    | 1                                 | 0.4  | 1                                     |
|     | ENGGE3602      | ADVANCED STUDY OF ENGLISHLANGUAGE AND LITERATURE  | 14                      | 42.86                                       | 2                             | 1.2  | 35.71                                    | 1                                 | 0.4  | 1.6                                   |
|     | ENGSPL3603     | APPRECIATING NOVEL                                | 5                       | 60  | 3                             | 1.8  | 100                                      | 3                                 | 1.2  | 3                                     |
|     | ENGSPL3604     | INTRODUCTION TO LITERARY CRITICISM                | 5                       | 40  | 2                             | 1.2  | 100                                      | 3                                 | 1.2  | 2.4                                   |
|     |                | Total   | 382                     | 256.86                                      | 14                            | 8.4  | 503.83                                   | 17                                | 6.8  | 15.2                                  |
|     |                | Average   | 47.75                   | 32.11                                       | 1.75                          | 1.05   | 62.98                                    | 2.12                              | 0.85   | 1.9                                   |



|         | Levels of End Semester Examination                      |
|---------|---|
| Level 1 | Below 40 % of students scoring more than average marks  |
| Level 2 | 40-59.99 % of students scored more than average marks   |
| Level 3 | 60 % and above students scoring more than average marks |
|         | Levels of Continuous Internal Assessment                |
| Level 1 | Below 40 % of students scoring more than average marks  |
| Level 2 | 40-59.99 % of students scoring more than average marks  |
| Level 3 | 60 % and above students scoring more than average marks |

| Average<br>Attainment by<br>Direct Method | Average<br>Attainment by<br>Indirect Method | 70% of<br>Average<br>Attainment by<br>direct method | 30 % of Average<br>Attainment by<br>indirect method | Average | Attainment Level |
|---|---|---|---|---------|------------------|
| 1.9                                       | 3   | 1.33  | 0.9   | 2.23    | 4                |

| Program<br>Outcome Level | Target<br>Attainment |
|--------------------------|----------------------|
| Level 1                  | 0.5 - 1.0            |
| Level 2                  | 1.0 - 1.5            |
| Level 3                  | 1.5 - 2.0            |
| Level 4                  | 2.0 - 2.5            |
| Level 5                  | 2.5 - 3.0            |



#### Tuljaram Chaturchand College of Arts, Science & Commerce, Baramati (Autonomous)

### **Course and Program Outcome Attainment**

#### **Department of Geography**

#### **Under Graduate Program: B.A.Geography**


| Sem | Course<br>Code | Course Title                            | Total No.of<br>Students | % of<br>Students<br>above 60<br>%<br>in ESE | Level of<br>Attainment<br>ESE | !   | % of<br>Students<br>above 60<br>% in CIA | ment | 40 %<br>Attainment<br>Level in<br>CIA<br>exam (II) | Attain<br>ment of<br>Course<br>(I+II) |
|-----|----------------|---|-------------------------|---|-------------------------------|-----|--|------|--|---------------------------------------|
| ٧   | GEOGEN3501     | GEOGRAPHY OF TOURISM-I                  | 45                      | 62.22                                       | 3                             | 1.8 | 80                                       | 3    | 1.2  | 3                                     |
|     | GEOSPL3502     | PHYSICAL GEOGRAPHY OF INDIA             | 17                      | 58.82                                       | 2                             | 1.2 | 58.82                                    | 2    | 0.8  | 2                                     |
|     | GEOSPL3503     | PRACTICAL IN MAP READING AND MAP MAKING | 17                      | 47.06                                       | 2                             | 1.2 | 41.18                                    | 2    | 0.8  | 2                                     |
| VI  | GEOGEN3601     | GEOGRAPHY OF TOURISM-II                 | 45                      | 71.11                                       | 3                             | 1.8 | 80                                       | 3    | 1.2  | 3                                     |
|     | GEOSPL3602     | HUMAN GEOGRAPHY OF INDIA                | 17                      | 52.94                                       | 2                             | 1.2 | 76.47                                    | 3    | 1.2  | 2.4                                   |
|     | GEOSPL3603     | PRACTICAL IN STATISTICAL TECHNIQUES     | 17                      | 47.06                                       | 2                             | 1.2 | 94.12                                    | 3    | 1.2  | 2.4                                   |
|     |                | Total                                   | 158                     | 339.21                                      | 14                            | 8.4 | 430.59                                   | 16   | 6.4  | 14.8                                  |
|     |                | Average                                 | 26.33                   | 56.54                                       | 2.33                          | 1.4 | 71.76                                    | 2.67 | 1.07   | 2.47                                  |



|         | Levels of End Semester Examination                      |
|---------|---|
| Level 1 | Below 40 % of students scoring more than average marks  |
| Level 2 | 40-59.99 % of students scored more than average marks   |
| Level 3 | 60 % and above students scoring more than average marks |
|         | Levels of Continuous Internal Assessment                |
| Level 1 | Below 40 % of students scoring more than average marks  |
| Level 2 | 40-59.99 % of students scoring more than average marks  |
| Level 3 | 60 % and above students scoring more than average marks |

| Average<br>Attainment by<br>Direct Method | Average<br>Attainment by<br>Indirect Method | 70% of<br>Average<br>Attainment by<br>direct method | 30 % of Average<br>Attainment by<br>indirect method | Average | Attainment Level |
|---|---|---|---|---------|------------------|
| 2.47                                      | 3   | 1.73  | 0.9   | 2.63    | 5                |

| Program<br>Outcome Level | Target<br>Attainment |
|--------------------------|----------------------|
| Level 1                  | 0.5 - 1.0            |
| Level 2                  | 1.0 - 1.5            |
| Level 3                  | 1.5 - 2.0            |
| Level 4                  | 2.0 - 2.5            |
| Level 5                  | 2.5 - 3.0            |



### **Tuljaram Chaturchand College of Arts, Science & Commerce, Baramati (Autonomous)**

# Course and Program Outcome Attainment Department of Hindi

#### **Under Graduate Program : B.A.Hindi**


| Sem  | Course<br>Code | Course Title            | Total No.of<br>Students | % of<br>Students<br>above 60<br>%<br>in ESE | Level of<br>Attainment<br>ESE | 1 1 ! | % of<br>Students<br>above 60<br>% in CIA |    | 40 %<br>Attainment<br>Level in<br>CIA<br>exam (II) | Attain<br>ment of<br>Course<br>(I+II) |
|------|----------------|-------------------------|-------------------------|---|-------------------------------|-------|--|----|--|---------------------------------------|
| V    | HINGEN3501     | HINDI SAMANYA           | 30                      | 10  | 1                             | 0.6   | 83.33                                    | 3  | 1.2  | 1.8                                   |
| HINS | SPL3502        | HINDI SAHITYA KA ITIHAS | 5                       | 1   | 1                             | 0/6   | 80                                       | 3  | 1.2  | 1.8                                   |
| HINS | SPL3503        | HINDI BHASHA KA VIKAS   | 5                       | 20  | 1                             | 0.6   | 100                                      | 3  | 1.2  | 1.8                                   |
| VI   | HINGEN3601     | HINDI SAMANYA           | 30                      | 30  | 1                             | 0.6   | 73.33                                    | 3  | 1.2  | 1.8                                   |
| HINS | SPL3602        | HINDI SAHITYA KA ITIHAS | 5                       | 20  | 1                             | 0.6   | 60                                       | 3  | 1.2  | 1.8                                   |
| HINS | SPL3603        | HINDI BHASHA KA VIKAS   | 5                       | 20  | 1                             | 0.6   | 80                                       | 3  | 1.2  | 1.8                                   |
|      |                | Total                   | 80                      | 100   | 5                             | 3     | 476.66                                   | 18 | 7.2  | 10.2                                  |
|      |                | Average                 | 13.33                   | 16.67                                       | 0.83                          | 0.5   | 79.44                                    | 3  | 1.2  | 1.7                                   |



|  | Levels of End Semester Examination                      |  |  |  |
|--|---|--|--|--|
| Level 1 Below 40 % of students scoring more than average marks |   |  |  |  |
| Level 2  | 40-59.99 % of students scored more than average marks   |  |  |  |
| Level 3  | 60 % and above students scoring more than average marks |  |  |  |
|  | Levels of Continuous Internal Assessment                |  |  |  |
| Level 1  | Below 40 % of students scoring more than average marks  |  |  |  |
| Level 2  | 40-59.99 % of students scoring more than average marks  |  |  |  |
| Level 3  | 60 % and above students scoring more than average marks |  |  |  |

| Average<br>Attainment by<br>Direct Method | Average<br>Attainment by<br>Indirect Method | 70% of<br>Average<br>Attainment by<br>direct method | 30 % of Average<br>Attainment by<br>indirect method | Average | Attainment Level |
|---|---|---|---|---------|------------------|
| 1.7                                       | 3   | 1.19  | 0.9   | 2.09    | 4                |

| Program<br>Outcome Level | Target<br>Attainment |
|--------------------------|----------------------|
| Level 1                  | 0.5 - 1.0            |
| Level 2                  | 1.0 - 1.5            |
| Level 3                  | 1.5 - 2.0            |
| Level 4                  | 2.0 - 2.5            |
| Level 5                  | 2.5 - 3.0            |



#### **Tuljaram Chaturchand College of Arts, Science & Commerce, Baramati (Autonomous)**

# **Course and Program Outcome Attainment**

#### **Department of History**

#### **Under Graduate Program: B.A.History**

#### Attainment of Course Outcomes (Direct Attainment) for Academic Year 2022 - 2023

| Sem | Course<br>Code | Course Title   |       | % of<br>Students<br>above 60<br>%<br>in ESE | Level of<br>Attainment<br>ESE | I II! | % of<br>Students<br>above 60<br>% in CIA | ment | 40 %<br>Attainment<br>Level in<br>CIA<br>exam (II) | Attain<br>ment of<br>Course<br>(I+II) |
|-----|----------------|--|-------|---|-------------------------------|-------|--|------|--|---------------------------------------|
| ٧   | HISGEN3501     | HISTORY OF THE WORLD IN 20TH CENTURY (1914-1992) PART I  | 72    | 19.44                                       | 1                             | 0.6   | 63.89                                    | 3    | 1.2  | 1.8                                   |
|     | HISSPL3502     | INTRODUCTION TO HISTORY PART I                           | 11    | 45.45                                       | 2                             | 1.2   | 54.55                                    | 2    | 0.8  | 2                                     |
|     | HISSPL3503     | HISTORY OF ASIA IN 20TH CENTURY (1914-1992) PART I       | 11    | 54.55                                       | 2                             | 1.2   | 63.64                                    | 3    | 1.2  | 2.4                                   |
| VI  | HISGEN3601     | HISTORY OF THE WORLD IN 20TH CENTURY (1914-1992) PART II | 72    | 41.67                                       | 2                             | 1.2   | 81.94                                    | 3    | 1.2  | 2.4                                   |
|     | HISSPL3602     | INTRODUCTION TO HISTORY PART II                          | 11    | 27.27                                       | 1                             | 0.6   | 100                                      | 3    | 1.2  | 1.8                                   |
|     | HISSPL3603     | HISTORY OF ASIA IN 20TH CENTURY (1914-1992) PART II      | 11    | 54.55                                       | 2                             | 1.2   | 100                                      | 3    | 1.2  | 2.4                                   |
|     |                | Total  | 188   | 242.93                                      | 10                            | 6     | 464.02                                   | 17   | 6.8  | 12.8                                  |
|     |                | Average  | 31.33 | 40.49                                       | 1.67                          | 1     | 77.34                                    | 2.83 | 1.13   | 2.13                                  |



|         | Levels of End Semester Examination                      |
|---------|---|
| Level 1 | Below 40 % of students scoring more than average marks  |
| Level 2 | 40-59.99 % of students scored more than average marks   |
| Level 3 | 60 % and above students scoring more than average marks |
|         | Levels of Continuous Internal Assessment                |
| Level 1 | Below 40 % of students scoring more than average marks  |
| Level 2 | 40-59.99 % of students scoring more than average marks  |
| Level 3 | 60 % and above students scoring more than average marks |

| Average<br>Attainment by<br>Direct Method | Average<br>Attainment by<br>Indirect Method | 70% of<br>Average<br>Attainment by<br>direct method | 30 % of Average<br>Attainment by<br>indirect method | Average | Attainment Level |
|---|---|---|---|---------|------------------|
| 2.13                                      | 3   | 1.49  | 0.9   | 2.39    | 4                |

| Program<br>Outcome Level | Target<br>Attainment |
|--------------------------|----------------------|
| Level 1                  | 0.5 - 1.0            |
| Level 2                  | 1.0 - 1.5            |
| Level 3                  | 1.5 - 2.0            |
| Level 4                  | 2.0 - 2.5            |
| Level 5                  | 2.5 - 3.0            |



### **Tuljaram Chaturchand College of Arts, Science & Commerce, Baramati (Autonomous)**

# **Course and Program Outcome Attainment**

#### **Department of Logic**

#### **Under Graduate Program: B.A.Logic**

#### Attainment of Course Outcomes (Direct Attainment) for Academic Year 2022 - 2023


| Sem | Course<br>Code | Course Title                         | Total No.of<br>Students | % of<br>Students<br>above 60<br>%<br>in ESE | Level of<br>Attainment<br>ESE | Level in | % of<br>Students<br>above 60<br>% in CIA | ment | 40 %<br>Attainment<br>Level in<br>CIA<br>exam (II) | Attain<br>ment of<br>Course<br>(I+II) |
|-----|----------------|--------------------------------------|-------------------------|---|-------------------------------|----------|--|------|--|---------------------------------------|
| V   | LOGGEN3501     | LOGIC: METHODOLOGY OF SOCIAL SCIENCE | 12                      | 33.33                                       | 1                             | 0.6      | 75                                       | 3    | 1.2  | 1.8                                   |
| VI  | LOGGEN3601     | LOGIC: METHODOLOGY OF SOCIAL SCIENCE | 12                      | 16.67                                       | 1                             | 0.6      | 83.33                                    | 3    | 1.2  | 1.8                                   |
|     | •              | Total                                | 24                      | 50  | 2                             | 1.2      | 158.33                                   | 6    | 2.4  | 3.6                                   |
|     |                | Average                              | 12                      | 25  | 1                             | 0.6      | 79.16                                    | 3    | 1.2  | 1.8                                   |



|         | Levels of End Semester Examination                      |
|---------|---|
| Level 1 | Below 40 % of students scoring more than average marks  |
| Level 2 | 40-59.99 % of students scored more than average marks   |
| Level 3 | 60 % and above students scoring more than average marks |
|         | Levels of Continuous Internal Assessment                |
| Level 1 | Below 40 % of students scoring more than average marks  |
| Level 2 | 40-59.99 % of students scoring more than average marks  |
| Level 3 | 60 % and above students scoring more than average marks |

| Average<br>Attainment by<br>Direct Method | Average<br>Attainment by<br>Indirect Method | 70% of<br>Average<br>Attainment by<br>direct method | 30 % of Average<br>Attainment by<br>indirect method | Average | Attainment Level |
|---|---|---|---|---------|------------------|
| 1.8                                       | 3   | 1.26  | 0.9   | 2.16    | 4                |

| Program<br>Outcome Level | Target<br>Attainment |
|--------------------------|----------------------|
| Level 1                  | 0.5 - 1.0            |
| Level 2                  | 1.0 - 1.5            |
| Level 3                  | 1.5 - 2.0            |
| Level 4                  | 2.0 - 2.5            |
| Level 5                  | 2.5 - 3.0            |



#### Tuljaram Chaturchand College of Arts, Science & Commerce, Baramati (Autonomous)

#### **Course and Program Outcome Attainment**

#### **Department of Marathi**

#### **Under Graduate Program: B.A.Marathi**

#### Attainment of Course Outcomes (Direct Attainment) for Academic Year 2022 - 2023


| Sem | Course<br>Code | Course Title                               | Total No.of<br>Students | % of<br>Students<br>above 60<br>%<br>in ESE | Level of<br>Attainment<br>ESE |     | % of<br>Students<br>above 60<br>% in CIA | Level of<br>Attain<br>ment<br>CIA | 40 %<br>Attainment<br>Level in<br>CIA<br>exam (II) | Attain<br>ment of<br>Course<br>(I+II) |
|-----|----------------|--|-------------------------|---|-------------------------------|-----|--|-----------------------------------|--|---------------------------------------|
| ٧   | MARGEN3501     | ADHUNIK MARATHI SAHITYA PRAKARANCHA ABHYAS | 55                      | 21.82                                       | 1                             | 0.6 | 60                                       | 3                                 | 1.2  | 1.8                                   |
|     | MARSPL3502     | SAHITYAVICHAR                              | 14                      | 42.86                                       | 2                             | 1.2 | 64.29                                    | 3                                 | 1.2  | 2.4                                   |
|     | MARSPL3503     | MARATHICHA BHASHIK ABHYAS (ETIHASIK)       | 14                      | 28.57                                       | 1                             | 0.6 | 42.86                                    | 2                                 | 0.8  | 1.4                                   |
| VI  | MARGEN3601     | ADHUNIK MARATHI SAHITYA PRAKARANCHA ABHYAS | 55                      | 50.91                                       | 2                             | 1.2 | 89.09                                    | 3                                 | 1.2  | 2.4                                   |
|     | MARSPL3602     | SAHITYAVICHAR                              | 14                      | 50  | 2                             | 1.2 | 85.71                                    | 3                                 | 1.2  | 2.4                                   |
|     | MARSPL3603     | MARATHICHA BHASHIK ABHYAS (ETIHASIK)       | 14                      | 28.57                                       | 1                             | 0.6 | 85.71                                    | 3                                 | 1.2  | 1.8                                   |
|     |                | Total                                      | 166                     | 222.73                                      | 9                             | 5.4 | 427.66                                   | 17                                | 6.8  | 12.2                                  |
|     |                | Average                                    | 27.67                   | 37.12                                       | 1.5                           | 0.9 | 71.28                                    | 2.83                              | 1.13   | 2.03                                  |



|         | Levels of End Semester Examination                      |
|---------|---|
| Level 1 | Below 40 % of students scoring more than average marks  |
| Level 2 | 40-59.99 % of students scored more than average marks   |
| Level 3 | 60 % and above students scoring more than average marks |
|         | Levels of Continuous Internal Assessment                |
| Level 1 | Below 40 % of students scoring more than average marks  |
| Level 2 | 40-59.99 % of students scoring more than average marks  |
| Level 3 | 60 % and above students scoring more than average marks |

| Average<br>Attainment by<br>Direct Method | Average<br>Attainment by<br>Indirect Method | 70% of<br>Average<br>Attainment by<br>direct method | 30 % of Average<br>Attainment by<br>indirect method | Average | Attainment Level |
|---|---|---|---|---------|------------------|
| 2.03                                      | 3   | 1.42  | 0.9   | 2.32    | 4                |

| Program<br>Outcome Level | Target<br>Attainment |
|--------------------------|----------------------|
| Level 1                  | 0.5 - 1.0            |
| Level 2                  | 1.0 - 1.5            |
| Level 3                  | 1.5 - 2.0            |
| Level 4                  | 2.0 - 2.5            |
| Level 5                  | 2.5 - 3.0            |





# **Tuljaram Chaturchand College of Arts, Science & Commerce, Baramati (Autonomous)**

# Course and Program Outcome Attainment Department of Mathematics

#### **Under Graduate Program : B.Sc.Mathematics**

| Sem | Course<br>Code | Course Title                   | Total No.of<br>Students | % of<br>Students<br>above 60<br>%<br>in ESE | Level of<br>Attainment<br>ESE | 60 %<br>Attainment<br>Level in<br>end⊓term<br>exam (I) | % of<br>Students<br>above 60<br>% in CIA | Level of<br>Attain<br>ment<br>CIA | 40 %<br>Attainment<br>Level in<br>CIA<br>exam (II) | Attain<br>ment of<br>Course<br>(I+II) |
|-----|----------------|--------------------------------|-------------------------|---|-------------------------------|--|--|-----------------------------------|--|---------------------------------------|
| V   | MAT3501        | METRIC SPACES                  | 11                      | 36.36                                       | 1                             | 0.6  | 100                                      | 3                                 | 1.2  | 1.8                                   |
|     | MAT3502        | REAL ANALYSIS I                | 11                      | 27.27                                       | 1                             | 0.6  | 90.91                                    | 3                                 | 1.2  | 1.8                                   |
|     | MAT3503        | GROUP THEORY                   | 11                      | 45.45                                       | 2                             | 1.2  | 81.82                                    | 3                                 | 1.2  | 2.4                                   |
|     | MAT3504        | ORDINARY DIFFERENTIAL EQUATION | 11                      | 54.55                                       | 2                             | 1.2  | 72.73                                    | 3                                 | 1.2  | 2.4                                   |
|     | MAT3505        | OPERATION RESEARCH             | 11                      | 54.55                                       | 2                             | 1.2  | 100                                      | 3                                 | 1.2  | 2.4                                   |
|     | MAT3506        | NUMBER THEORY                  | 11                      | 18.18                                       | 1                             | 0.6  | 100                                      | 3                                 | 1.2  | 1.8                                   |
|     | MAT3507        | MATHEMATICS PRACTICAL-I        | 11                      | 72.73                                       | 3                             | 1.8  | 100                                      | 3                                 | 1.2  | 3                                     |
|     | MAT3508        | MATHEMATICS PRACTICAL – II     | 11                      | 63.64                                       | 3                             | 1.8  | 100                                      | 3                                 | 1.2  | 3                                     |
|     | MAT3509        | MATHEMATICS PRACTICAL-III      | 11                      | 63.64                                       | 3                             | 1.8  | 100                                      | 3                                 | 1.2  | 3                                     |
| VI  | MAT3601        | COMPLEX ANALYSIS               | 11                      | 63.64                                       | 3                             | 1.8  | 100                                      | 3                                 | 1.2  | 3                                     |
|     | MAT3602        | REAL ANALYSIS II               | 11                      | 45.45                                       | 2                             | 1.2  | 100                                      | 3                                 | 1.2  | 2.4                                   |
|     | MAT3603        | RING THEORY                    | 11                      | 54.55                                       | 2                             | 1.2  | 90.91                                    | 3                                 | 1.2  | 2.4                                   |
|     | MAT3604        | PARTIAL DIFFERENTIAL EQUATION  | 11                      | 63.64                                       | 3                             | 1.8  | 90.91                                    | 3                                 | 1.2  | 3                                     |
|     | MAT3605        | OPTIMIZATION TECHNIQUES        | 11                      | 81.82                                       | 3                             | 1.8  | 100                                      | 3                                 | 1.2  | 3                                     |
|     | MAT3606        | LEBESGUE INTEGRATION           | 11                      | 63.64                                       | 3                             | 1.8  | 100                                      | 3                                 | 1.2  | 3                                     |
|     | MAT3607        | MATHEMATICS PRACTICAL - I      | 11                      | 90.91                                       | 3                             | 1.8  | 100                                      | 3                                 | 1.2  | 3                                     |
|     | MAT3608        | MATHEMATICS PRACTICAL – II     | 11                      | 81.82                                       | 3                             | 1.8  | 100                                      | 3                                 | 1.2  | 3                                     |
|     | MAT3609        | PROJECT                        | 11                      | 100   | 3                             | 1.8  | 100                                      | 3                                 | 1.2  | 3                                     |
|     |                |                                |                         |   |                               |  |  |                                   |  |                                       |


| Total   | 198 | 1081.84 | 43   | 25.8 | 727.28 | 54 | 21.6 | 47.4 |
|---------|-----|---------|------|------|--------|----|------|------|
| Average | 11  | 60.1    | 2.39 | 1.43 | 95.96  | 3  | 1.2  | 2.63 |



|         | Levels of End Semester Examination                              |  |  |  |  |
|---------|---|--|--|--|--|
| Level 1 | Below 40 % of students scoring more than average marks          |  |  |  |  |
| Level 2 | 40-59.99 % of students scored more than average marks           |  |  |  |  |
| Level 3 | 60 % and above students scoring more than average marks         |  |  |  |  |
|         | Levels of Continuous Internal Assessment                        |  |  |  |  |
| Level 1 | Below 40 % of students scoring more than average marks          |  |  |  |  |
| Level 2 | 40-59.99 % of students scoring more than average marks          |  |  |  |  |
| Level 3 | Level 3 60 % and above students scoring more than average marks |  |  |  |  |

| Average<br>Attainment by<br>Direct Method | Average<br>Attainment by<br>Indirect Method | 70% of<br>Average<br>Attainment by<br>direct method | 30 % of Average<br>Attainment by<br>indirect method | Average | Attainment Level |
|---|---|---|---|---------|------------------|
| 2.63                                      | 3   | 1.84  | 0.9   | 2.74    | 5                |

| Program<br>Outcome Level | Target<br>Attainment |
|--------------------------|----------------------|
| Level 1                  | 0.5 - 1.0            |
| Level 2                  | 1.0 - 1.5            |
| Level 3                  | 1.5 - 2.0            |
| Level 4                  | 2.0 - 2.5            |
| Level 5                  | 2.5 - 3.0            |







### **Tuljaram Chaturchand College of Arts, Science & Commerce, Baramati (Autonomous)**

# **Course and Program Outcome Attainment**

#### **Department of Microbiology**

#### **Under Graduate Program : B.Sc.Microbiology**

| Sem | Course<br>Code | Course Title                                | Total No.of<br>Students | % of<br>Students<br>above 60<br>%<br>in ESE | Level of<br>Attainment<br>ESE | 60 %<br>Attainment<br>Level in<br>enditerm<br>exam (I) | % of<br>Students<br>above 60<br>% in CIA | , | 40 %<br>Attainment<br>Level in<br>CIA<br>exam (II) | Attain<br>ment of<br>Course<br>(I+II) |
|-----|----------------|---|-------------------------|---|-------------------------------|--|--|---|--|---------------------------------------|
| ٧   | MICRO3501      | MEDICAL MICROBIOLOGY-I                      | 46                      | 32.61                                       | 1                             | 0.6  | 100                                      | 3 | 1.2  | 1.8                                   |
|     | MICRO3502      | GENETICS AND MOLECULAR BIOLOGY- I           | 46                      | 36.96                                       | 1                             | 0.6  | 100                                      | 3 | 1.2  | 1.8                                   |
|     | MICRO3503      | ENZYMOLOGY                                  | 46                      | 6.52  | 1                             | 0.6  | 100                                      | 3 | 1.2  | 1.8                                   |
|     | MICRO3504      | IMMUNOLOGY – I                              | 46                      | 2.17  | 1                             | 0.6  | 100                                      | 3 | 1.2  | 1.8                                   |
|     | MICRO3505      | FERMENTATION TECHNOLOGY-I                   | 46                      | 8.7   | 1                             | 0.6  | 100                                      | 3 | 1.2  | 1.8                                   |
|     | MICRO3506      | FOOD AND DAIRY MICROBIOLOGY                 | 46                      | 15.22                                       | 1                             | 0.6  | 100                                      | 3 | 1.2  | 1.8                                   |
|     | MICRO3507      | MICROBIOLOGY PRACTICAL-I                    | 46                      | 86.96                                       | 3                             | 1.8  | 100                                      | 3 | 1.2  | 3                                     |
|     | MICRO3508      | MICROBIOLOGY PRACTICAL-II                   | 46                      | 86.96                                       | 3                             | 1.8  | 95.65                                    | 3 | 1.2  | 3                                     |
|     | MICRO3509      | MICROBIOLOGY PRACTICAL-III                  | 46                      | 89.13                                       | 3                             | 1.8  | 95.65                                    | 3 | 1.2  | 3                                     |
| VI  | MICRO3601      | MEDICAL MICROBIOLOGY-II                     | 46                      | 21.74                                       | 1                             | 0.6  | 100                                      | 3 | 1.2  | 1.8                                   |
|     | MICRO3602      | GENETICS AND MOLECULAR BIOLOGY- II          | 46                      | 43.48                                       | 2                             | 1.2  | 100                                      | 3 | 1.2  | 2.4                                   |
|     | MICRO3603      | METABOLISM                                  | 46                      | 10.87                                       | 1                             | 0.6  | 89.13                                    | 3 | 1.2  | 1.8                                   |
|     | MICRO3604      | IMMUNOLOGY – II                             | 46                      | 26.09                                       | 1                             | 0.6  | 97.83                                    | 3 | 1.2  | 1.8                                   |
|     | MICRO3605      | FERMENTATION TECHNOLOGY-II                  | 46                      | 41.3  | 2                             | 1.2  | 100                                      | 3 | 1.2  | 2.4                                   |
|     | MICRO3606      | AGRICULTURAL AND ENVIRONMENTAL MICROBIOLOGY | 46                      | 23.91                                       | 1                             | 0.6  | 97.83                                    | 3 | 1.2  | 1.8                                   |
|     | MICRO3607      | MICROBIOLOGY PRACTICAL - IV                 | 46                      | 97.83                                       | 3                             | 1.8  | 97.83                                    | 3 | 1.2  | 3                                     |
|     | MICRO3608      | MICROBIOLOGY PRACTICAL - V                  | 46                      | 97.83                                       | 3                             | 1.8  | 97.83                                    | 3 | 1.2  | 3                                     |
|     | MICRO3609      | PROJECT                                     | 46                      | 97.83                                       | 3                             | 1.8  | 97.83                                    | 3 | 1.2  | 3                                     |
|     |                |   |                         |   |                               |  |  |   |  |                                       |


|  | Total   | 828 | 826.11 | 32   | 19.2 | 769.58 | 54 | 21.6 | 40.8 |
|--|---------|-----|--------|------|------|--------|----|------|------|
|  | Average | 46  | 45.9   | 1.78 | 1.07 | 98.31  | 3  | 1.2  | 2.27 |



|         | Levels of End Semester Examination                        |  |  |  |  |
|---------|---|--|--|--|--|
| Level 1 | Below 40 % of students scoring more than average marks    |  |  |  |  |
| Level 2 | 40-59.99 % of students scored more than average marks     |  |  |  |  |
| Level 3 | 3 60 % and above students scoring more than average marks |  |  |  |  |
|         | Levels of Continuous Internal Assessment                  |  |  |  |  |
| Level 1 | Below 40 % of students scoring more than average marks    |  |  |  |  |
| Level 2 | 40-59.99 % of students scoring more than average marks    |  |  |  |  |
| Level 3 | 60 % and above students scoring more than average marks   |  |  |  |  |

| Average<br>Attainment by<br>Direct Method | Average<br>Attainment by<br>Indirect Method | 70% of<br>Average<br>Attainment by<br>direct method | 30 % of Average<br>Attainment by<br>indirect method | Average | Attainment Level |
|---|---|---|---|---------|------------------|
| 2.27                                      | 3   | 1.59  | 0.9   | 2.49    | 4                |

| Program<br>Outcome Level | Target<br>Attainment |
|--------------------------|----------------------|
| Level 1                  | 0.5 - 1.0            |
| Level 2                  | 1.0 - 1.5            |
| Level 3                  | 1.5 - 2.0            |
| Level 4                  | 2.0 - 2.5            |
| Level 5                  | 2.5 - 3.0            |





# Tuljaram Chaturchand College of Arts, Science & Commerce, Baramati (Autonomous)

# Course and Program Outcome Attainment Department of Physics

#### **Under Graduate Program : B.Sc.Physics**

| Sem | Course<br>Code | Course Title                       | Total No.of<br>Students | % of<br>Students<br>above 60<br>%<br>in ESE | Level of<br>Attainment<br>ESE | 60 %<br>Attainment<br>Level in<br>end⊪term<br>exam (I) | % of<br>Students<br>above 60<br>% in CIA | Level of<br>Attain<br>ment<br>CIA | 40 %<br>Attainment<br>Level in<br>CIA<br>exam (II) | Attain<br>ment of<br>Course<br>(I+II) |
|-----|----------------|------------------------------------|-------------------------|---|-------------------------------|--|--|-----------------------------------|--|---------------------------------------|
| ٧   | PHY3501        | MATHEMATICAL METHODS OF PHYSICS-II | 24                      | 8.33  | 1                             | 0.6  | 100                                      | 3                                 | 1.2  | 1.8                                   |
|     | PHY3502        | CLASSICAL MECHANICS                | 24                      | 4.17  | 1                             | 0.6  | 87.5                                     | 3                                 | 1.2  | 1.8                                   |
|     | PHY3503        | OPTICS                             | 24                      | 37.5  | 1                             | 0.6  | 87.5                                     | 3                                 | 1.2  | 1.8                                   |
|     | PHY3504        | SOLID STATE PHYSICS                | 24                      | 25  | 1                             | 0.6  | 100                                      | 3                                 | 1.2  | 1.8                                   |
|     | PHY3505        | ATOMIC AND MOLECULAR PHYSICS       | 24                      | 20.83                                       | 1                             | 0.6  | 100                                      | 3                                 | 1.2  | 1.8                                   |
|     | PHY3506A       | ELEMENTS OF MATERIAL SCIENCE       | 11                      | 63.64                                       | 3                             | 1.8  | 100                                      | 3                                 | 1.2  | 3                                     |
|     | PHY3506B       | RENEWABLE ENERGY SOURCES           | 13                      | 7.69  | 1                             | 0.6  | 69.23                                    | 3                                 | 1.2  | 1.8                                   |
|     | PHY3507        | PHYSICS PRACTICAL -I               | 24                      | 83.33                                       | 3                             | 1.8  | 95.83                                    | 3                                 | 1.2  | 3                                     |
|     | PHY3508        | PHYSICS PRACTICAL -II              | 24                      | 79.17                                       | 3                             | 1.8  | 87.5                                     | 3                                 | 1.2  | 3                                     |
|     | PHY3509        | PHYSICS PROJECT -I                 | 24                      | 79.17                                       | 3                             | 1.8  | 91.67                                    | 3                                 | 1.2  | 3                                     |
| VI  | PHY3601        | ELECTRODYNAMICS                    | 24                      | 33.33                                       | 1                             | 0.6  | 100                                      | 3                                 | 1.2  | 1.8                                   |
|     | PHY3602        | QUANTUM MECHANICS                  | 24                      | 4.17  | 1                             | 0.6  | 100                                      | 3                                 | 1.2  | 1.8                                   |
|     | PHY3603        | STATISTICAL PHYSICS                | 24                      | 37.5  | 1                             | 0.6  | 100                                      | 3                                 | 1.2  | 1.8                                   |
|     | PHY3604        | NUCLEAR PHYSICS                    | 24                      | 37.5  | 1                             | 0.6  | 100                                      | 3                                 | 1.2  | 1.8                                   |
|     | PHY3605(A)     | ELECTRONICS II                     | 20                      | 25  | 1                             | 0.6  | 35                                       | 1                                 | 0.4  | 1                                     |
|     | PHY3605(B)     | ADVANCED ELECTRONICS               | 4                       | 50  | 2                             | 1.2  | 100                                      | 3                                 | 1.2  | 2.4                                   |
|     | PHY3606(A)     | PHYSICS OF NANOMATERIALS           | 11                      | 100   | 3                             | 1.8  | 100                                      | 3                                 | 1.2  | 3                                     |
|     | PHY3606(B)     | SOLAR ENERGY CONVERSION DEVICES    | 13                      | 38.46                                       | 1                             | 0.6  | 92.31                                    | 3                                 | 1.2  | 1.8                                   |
|     | PHY3607        | PHYSICS PRACTICAL -III             | 24                      | 79.17                                       | 3                             | 1.8  | 100                                      | 3                                 | 1.2  | 3                                     |


| VI | PHY3608 | PHYSICS PRACTICAL -IV | 24    | 83.33  | 3    | 1.8  | 83.33   | 3   | 1.2  | 3    |
|----|---------|-----------------------|-------|--------|------|------|---------|-----|------|------|
|    | PHY3609 | PHYSICS PROJECT - II  | 24    | 75     | 3    | 1.8  | 100     | 3   | 1.2  | 3    |
|    |         | Total                 | 432   | 972.29 | 38   | 22.8 | 1929.87 | 61  | 24.4 | 47.2 |
|    |         | Average               | 20.57 | 46.3   | 1.81 | 1.09 | 91.9    | 2.9 | 1.16 | 2.25 |



|         | Levels of End Semester Examination                      |  |  |  |  |  |
|---------|---|--|--|--|--|--|
| Level 1 | Below 40 % of students scoring more than average marks  |  |  |  |  |  |
| Level 2 | 40-59.99 % of students scored more than average marks   |  |  |  |  |  |
| Level 3 | 60 % and above students scoring more than average marks |  |  |  |  |  |
|         | Levels of Continuous Internal Assessment                |  |  |  |  |  |
| Level 1 | Below 40 % of students scoring more than average marks  |  |  |  |  |  |
| Level 2 | 40-59.99 % of students scoring more than average marks  |  |  |  |  |  |
| Level 3 | 60 % and above students scoring more than average marks |  |  |  |  |  |

| Average<br>Attainment by<br>Direct Method | Average<br>Attainment by<br>Indirect Method | 70% of<br>Average<br>Attainment by<br>direct method | 30 % of Average<br>Attainment by<br>indirect method | Average | Attainment Level |
|---|---|---|---|---------|------------------|
| 2.25                                      | 3   | 1.58  | 0.9   | 2.48    | 4                |

| Program<br>Outcome Level | Target<br>Attainment |
|--------------------------|----------------------|
| Level 1                  | 0.5 - 1.0            |
| Level 2                  | 1.0 - 1.5            |
| Level 3                  | 1.5 - 2.0            |
| Level 4                  | 2.0 - 2.5            |
| Level 5                  | 2.5 - 3.0            |



#### **Tuljaram Chaturchand College of Arts, Science & Commerce, Baramati (Autonomous)**

### **Course and Program Outcome Attainment**

#### **Department of Politics**

#### **Under Graduate Program: B.A.Politics**

| Sem | Course<br>Code | Course Title           | Total No.of<br>Students | % of<br>Students<br>above 60<br>%<br>in ESE | Level of<br>Attainment<br>ESE |     | % of<br>Students<br>above 60<br>% in CIA |      | 40 %<br>Attainment<br>Level in<br>CIA<br>exam (II) | Attain<br>ment of<br>Course<br>(I+II) |
|-----|----------------|------------------------|-------------------------|---|-------------------------------|-----|--|------|--|---------------------------------------|
| ٧   | POLGEN3501     | POLITICAL IDEOLOGIES   | 91                      | 6.59  | 1                             | 0.6 | 35.16                                    | 1    | 0.4  | 1                                     |
|     | POLSPL3502     | PUBLIC ADMINISTRATION  | 50                      | 8   | 1                             | 0.6 | 44                                       | 2    | 8.0  | 1.4                                   |
|     | POLSPL3503     | INTERNATIONAL POLITICS | 50                      | 6   | 1                             | 0.6 | 32                                       | 1    | 0.4  | 1                                     |
| VI  | POLGEN 3601    | POLITICAL IDEOLOGIES   | 91                      | 20.88                                       | 1                             | 0.6 | 43.96                                    | 2    | 0.8  | 1.4                                   |
|     | POLSPL 3602    | PUBLIC ADMINISTRATION  | 50                      | 12  | 1                             | 0.6 | 68                                       | 3    | 1.2  | 1.8                                   |
|     | POLSPL 3603    | INTERNATIONAL POLITICS | 50                      | 14  | 1                             | 0.6 | 56                                       | 2    | 0.8  | 1.4                                   |
|     |                | Total                  | 382                     | 67.47                                       | 6                             | 3.6 | 279.12                                   | 11   | 4.4  | 8                                     |
|     |                | Average                | 63.67                   | 11.24                                       | 1                             | 0.6 | 46.52                                    | 1.83 | 0.73   | 1.33                                  |



|         | Levels of End Semester Examination                      |  |  |  |  |  |
|---------|---|--|--|--|--|--|
| Level 1 | Below 40 % of students scoring more than average marks  |  |  |  |  |  |
| Level 2 | 40-59.99 % of students scored more than average marks   |  |  |  |  |  |
| Level 3 | 60 % and above students scoring more than average marks |  |  |  |  |  |
|         | Levels of Continuous Internal Assessment                |  |  |  |  |  |
| Level 1 | Below 40 % of students scoring more than average marks  |  |  |  |  |  |
| Level 2 | 40-59.99 % of students scoring more than average marks  |  |  |  |  |  |
| Level 3 | 60 % and above students scoring more than average marks |  |  |  |  |  |

| Average<br>Attainment by<br>Direct Method | Average<br>Attainment by<br>Indirect Method | 70% of<br>Average<br>Attainment by<br>direct method | 30 % of Average<br>Attainment by<br>indirect method | Average | Attainment Level |
|---|---|---|---|---------|------------------|
| 1.33                                      | 3   | 0.93  | 0.9   | 1.83    | 3                |

| Program<br>Outcome Level | Target<br>Attainment |
|--------------------------|----------------------|
| Level 1                  | 0.5 - 1.0            |
| Level 2                  | 1.0 - 1.5            |
| Level 3                  | 1.5 - 2.0            |
| Level 4                  | 2.0 - 2.5            |
| Level 5                  | 2.5 - 3.0            |



#### Tuljaram Chaturchand College of Arts, Science & Commerce, Baramati (Autonomous)

# **Course and Program Outcome Attainment**

#### **Department of Psychology**

#### **Under Graduate Program : B.A.Psychology**

| Sem | Course<br>Code | Course Title                      | Total No.of<br>Students | % of<br>Students<br>above 60<br>%<br>in ESE | Level of<br>Attainment<br>ESE | 60 %<br>Attainment<br>Level in<br>endlterm<br>exam (I) | % of<br>Students<br>above 60<br>% in CIA | Level of<br>Attain<br>ment<br>CIA | 40 %<br>Attainment<br>Level in<br>CIA<br>exam (II) | Attain<br>ment of<br>Course<br>(I+II) |
|-----|----------------|-----------------------------------|-------------------------|---|-------------------------------|--|--|-----------------------------------|--|---------------------------------------|
| ٧   | PSYGEN3501(    | ORGANIZATIONAL PSYCHOLOGY         | 1                       | 100   | 3                             | 1.8  | 100                                      | 3                                 | 1.2  | 3                                     |
|     | PSYGEN3501(    | APPLIED PSYCHOLOGY -I             | 16                      | 12.5  | 1                             | 0.6  | 43.75                                    | 2                                 | 0.8  | 1.4                                   |
|     | PSYSPL3502     | PSYCHOLOGICAL REASEARCH           | 10                      | 10  | 1                             | 0.6  | 60                                       | 3                                 | 1.2  | 1.8                                   |
|     | PSYSPL3503     | PSYCHOLOGY PRACTICAL: TEST        | 10                      | 90  | 3                             | 1.8  | 50                                       | 2                                 | 0.8  | 2.6                                   |
| VI  | PSYGEN3601(    | APPLIED PSYCHOLOGY-II             | 16                      | 31.25                                       | 1                             | 0.6  | 43.75                                    | 2                                 | 0.8  | 1.4                                   |
|     | PSYSPL3602     | EXPERIMENTAL PSYCHOLOGY           | 10                      | 20  | 1                             | 0.6  | 90                                       | 3                                 | 1.2  | 1.8                                   |
|     | PSYSPL3603     | PSYCHOLOGY PRACTICAL: EXPERIMENTS | 10                      | 80  | 3                             | 1.8  | 70                                       | 3                                 | 1.2  | 3                                     |
|     |                | Total                             | 73                      | 343.75                                      | 13                            | 7.8  | 457.5                                    | 18                                | 7.2  | 15                                    |
|     |                | Average                           | 10.43                   | 49.11                                       | 1.86                          | 1.11   | 65.36                                    | 2.57                              | 1.03   | 2.14                                  |



|         | Levels of End Semester Examination                       |  |  |  |  |  |
|---------|--|--|--|--|--|--|
| Level 1 | 1 Below 40 % of students scoring more than average marks |  |  |  |  |  |
| Level 2 | 40-59.99 % of students scored more than average marks    |  |  |  |  |  |
| Level 3 | 60 % and above students scoring more than average marks  |  |  |  |  |  |
|         | Levels of Continuous Internal Assessment                 |  |  |  |  |  |
| Level 1 | Below 40 % of students scoring more than average marks   |  |  |  |  |  |
| Level 2 | 40-59.99 % of students scoring more than average marks   |  |  |  |  |  |
| Level 3 | 60 % and above students scoring more than average marks  |  |  |  |  |  |

| Average<br>Attainment by<br>Direct Method | Average<br>Attainment by<br>Indirect Method | 70% of<br>Average<br>Attainment by<br>direct method | 30 % of Average<br>Attainment by<br>indirect method | Average | Attainment Level |
|---|---|---|---|---------|------------------|
| 2.14                                      | 3   | 1.5   | 0.9   | 2.4     | 4                |

| Program<br>Outcome Level | Target<br>Attainment |
|--------------------------|----------------------|
| Level 1                  | 0.5 - 1.0            |
| Level 2                  | 1.0 - 1.5            |
| Level 3                  | 1.5 - 2.0            |
| Level 4                  | 2.0 - 2.5            |
| Level 5                  | 2.5 - 3.0            |



