

learning outcomes at periodic intervals through its IQAC as per norms

QIM

Attainment of Learning Outcomes 2023-24

Department of Library Science

Post Graduate Program : M.Lib.(Library Science)

Attainment of Course Outcomes (Direct Attainment) for Academic Year 2023 - 2024

| Sem | Course Code | Course Title | Total No.of Students | % of Students above 60 % in ESE | Level of Attainment ESE | Level in | % of Students above 60 % in CIA | Level of Attain ment CIA | 40 % Attainment Level in CIA exam (II) | Attain ment of Course (I+II) |
|-----|----------------|---------------------------------------------------|-------------------------|---------------------------------------------|-------------------------------|----------|------------------------------------------|-----------------------------------|----------------------------------------------------|---------------------------------------|
| I | LIS-101-MJM | KNOWLEDGE ORGANIZATION CLASSIFICATION | 27 | 77.78 | 3 | 1.8 | 100 | 3 | 1.2 | 3 |
| | LIS-102-MJM | INFORMATION PROCESSING CATALOGUING | 27 | 81.48 | 3 | 1.8 | 100 | 3 | 1.2 | 3 |
| | LIS-137-IKS | FOUNDATION OF LIBRARY AND INFORMATION SCIENCE | 27 | 55.56 | 2 | 1.2 | 100 | 3 | 1.2 | 2.4 |
| | LIS-121-VSC | KNOWLEDGE ORGANIZATION CLASSIFICATION : PRACTICAL | 27 | 100 | 3 | 1.8 | 100 | 3 | 1.2 | 3 |
| | LIS-126-SEC | SOFT SKILLS OR LIS PROFESSIONALS : PRACTICAL | 27 | 100 | 3 | 1.8 | 100 | 3 | 1.2 | 3 |
| Ш | LIS-151-MJM | Information Technology | 27 | 40.74 | 2 | 1.2 | 100 | 3 | 1.2 | 2.4 |
| | LIS-152-MJM | Information Processing Cataloguing : B | 27 | 88.89 | 3 | 1.8 | 100 | 3 | 1.2 | 3 |
| | LIS-161-MJM | Reference Service & Sources | 27 | 77.78 | 3 | 1.8 | 100 | 3 | 1.2 | 3 |
| | LIS-171-VSC | Information Processing Cataloguing (Practical) | 27 | 85.19 | 3 | 1.8 | 100 | 3 | 1.2 | 3 |
| | LIS-176-SEC | Information Technology (Practical) | 27 | 85.19 | 3 | 1.8 | 100 | 3 | 1.2 | 3 |
| | | Total | 270 | 792.61 | 28 | 16.8 | 1000 | 30 | 12 | 28.8 |
| | | Average | 27 | 79.26 | 2.8 | 1.68 | 100 | 3 | 1.2 | 2.88 |



Where: ESE: End Semester Examination; CIA: Continuous Internal Assessment,

Website - www.tccollege.org

Contact - 02112-222405 / 223635

| | Levels of End Semester Examination | | | | | | |
|---------|-----------------------------------------------------------------|--|--|--|--|--|--|
| Level 1 | Below 40 % of students scoring more than average marks | | | | | | |
| Level 2 | Level 2 40-59.99 % of students scored more than average marks | | | | | | |
| Level 3 | Level 3 60 % and above students scoring more than average marks | | | | | | |
| | Levels of Continuous Internal Assessment | | | | | | |
| Level 1 | Below 40 % of students scoring more than average marks | | | | | | |
| Level 2 | 40-59.99 % of students scoring more than average marks | | | | | | |
| Level 3 | 60 % and above students scoring more than average marks | | | | | | |

| Average Attainment by Direct Method | Average Attainment by Indirect Method | 70% of Average Attainment by direct method | 30 % of Average Attainment by indirect method | Average | Attainment Level |
|-------------------------------------------|---------------------------------------------|-----------------------------------------------------|-----------------------------------------------------|---------|------------------|
| 2.88 | 3 | 2.02 | 0.9 | 2.92 | 5 |

| Program Outcome Level | Target Attainment | |
|--------------------------|----------------------|---------|
| Level 1 | 0.5 - 1.0 | |
| Level 2 | 1.0 - 1.5 | CHATURC |
| Level 3 | 1.5 - 2.0 | BARAM |
| Level 4 | 2.0 - 2.5 | 413 10 |
| Level 5 | 2.5 - 3.0 | 3 * PUN |

Department of Library Science

Post Graduate Program : M.Lib.(Library Science)

Attainment of Course Outcomes (Direct Attainment) for Academic Year 2023 - 2024

| Sem | Course Code | Course Title | Total No.of Students | % of Students above 60 % in ESE | Level of Attainment ESE | 60 % Attainment Level in endïterm exam (I) | % of Students above 60 % in CIA | Level of Attain ment CIA | 40 % Attainment Level in CIA exam (II) | Attain ment of Course (I+II) |
|-----|----------------|---------------------------------------------------|-------------------------|---------------------------------------------|-------------------------------|--------------------------------------------------------|------------------------------------------|-----------------------------------|----------------------------------------------------|---------------------------------------|
| Ι | LIS-501-MJM | INFORMATION COMMUNICATION SOCIETY | 12 | 33.33 | 1 | 0.6 | 100 | 3 | 1.2 | 1.8 |
| | LIS-502-MJM | MANAGEMENT OF LIBRARIES AND INFORMATION CENTERS-A | 12 | 91.67 | 3 | 1.8 | 100 | 3 | 1.2 | 3 |
| | LIS-503-MJM | INFORMATION TECHNOLOGY APPLICATIONS : PRACTICAL | 12 | 100 | 3 | 1.8 | 100 | 3 | 1.2 | 3 |
| | LIS-504-MJM | INFORMATION RETRIEVAL | 12 | 25 | 1 | 0.6 | 100 | 3 | 1.2 | 1.8 |
| | LIS-511-MJE | ACADEMIC LIBRARY SYSTEM | 12 | 25 | 1 | 0.6 | 100 | 3 | 1.2 | 1.8 |
| | LIS-521-RM | INTRODUCTION TO RESEARCH METHODOLOGY | 12 | 91.67 | 3 | 1.8 | 100 | 3 | 1.2 | 3 |
| Ш | LIS-551-MJM | Management of Libraries and Information Centres-B | 12 | 100 | 3 | 1.8 | 100 | 3 | 1.2 | 3 |
| | LIS-552-MJM | Statistical Techniques of Research Bibliometrics | 12 | 91.67 | 3 | 1.8 | 100 | 3 | 1.2 | 3 |
| | LIS-553-MJM | Information Communication Technology: Practical | 12 | 100 | 3 | 1.8 | 100 | 3 | 1.2 | 3 |
| | LIS-554-MJM | Bibliographic Control and Information Systems | 12 | 100 | 3 | 1.8 | 100 | 3 | 1.2 | 3 |
| | LIS-561-MJE | Information Technology: (Theory) | 12 | 41.67 | 2 | 1.2 | 100 | 3 | 1.2 | 2.4 |
| | LIS-581-FP | Field Project | 12 | 100 | 3 | 1.8 | NA | NA | NA | 1.8 |
| | | Total | 144 | 900.01 | 29 | 17.4 | 1100 | 33 | 13.2 | 30.6 |
| | | Average | 12 | 75 | 2.42 | 1.45 | 91.67 | 2.75 | 1.1 | 2.55 |



Where: ESE: End Semester Examination; CIA: Continuous Internal Assessment,

Website - www.tccollege.org

| | Levels of End Semester Examination | | | | | | |
|---------|-----------------------------------------------------------------|--|--|--|--|--|--|
| Level 1 | Below 40 % of students scoring more than average marks | | | | | | |
| Level 2 | Level 2 40-59.99 % of students scored more than average marks | | | | | | |
| Level 3 | Level 3 60 % and above students scoring more than average marks | | | | | | |
| | Levels of Continuous Internal Assessment | | | | | | |
| Level 1 | Below 40 % of students scoring more than average marks | | | | | | |
| Level 2 | 40-59.99 % of students scoring more than average marks | | | | | | |
| Level 3 | 60 % and above students scoring more than average marks | | | | | | |

| Average Attainment by Direct Method | Average Attainment by Indirect Method | 70% of Average Attainment by direct method | 30 % of Average Attainment by indirect method | Average | Attainment Level |
|-------------------------------------------|---------------------------------------------|-----------------------------------------------------|-----------------------------------------------------|---------|------------------|
| 2.55 | 3 | 1.78 | 0.9 | 2.68 | 5 |

| Program Outcome Level | Target Attainment | |
|--------------------------|----------------------|---------|
| Level 1 | 0.5 - 1.0 | |
| Level 2 | 1.0 - 1.5 | CHATURC |
| Level 3 | 1.5 - 2.0 | BARAM |
| Level 4 | 2.0 - 2.5 | 413 10 |
| Level 5 | 2.5 - 3.0 | 3 * PUN |

0



Anekant Education Society's Tuljaram Chaturchand College of Arts,Science & Commerce,Baramati (Autonomous) Course and Program Outcome Attainment

Department of BBA

Under Graduate Program : BBA

Attainment of Course Outcomes (Direct Attainment) for Academic Year 2023 - 2024

| Sem | Course Code | Course Title | Total No.of Students | % of Students above 60 % in ESE | Level of Attainment ESE | 60 % Attainment Level in end⊪term exam (I) | % of Students above 60 % in CIA | Level of Attain ment CIA | 40 % Attainment Level in CIA exam (II) | Attain ment of Course (I+II) |
|-----|----------------|------------------------------------------|-------------------------|---------------------------------------------|-------------------------------|--------------------------------------------------------|------------------------------------------|-----------------------------------|----------------------------------------------------|---------------------------------------|
| V | BBA3501 | SUPPLY CHAIN LOGISTIC MANAGEMENT | 92 | 39.13 | 1 | 0.6 | 63.04 | 3 | 1.2 | 1.8 |
| | BBA3502 | ENTREPRENEURSHIP DEVELOPMENT | 92 | 15.22 | 1 | 0.6 | 68.48 | 3 | 1.2 | 1.8 |
| | BBA3503 | BUSINESS LAW | 92 | 13.04 | 1 | 0.6 | 59.78 | 2 | 0.8 | 1.4 |
| | BBA3504 | RESEARCH METHODOLOGY | 92 | 46.74 | 2 | 1.2 | 97.83 | 3 | 1.2 | 2.4 |
| | BBA3505(A) | HUMAN RESOURCE MANAGEMENT-I | 34 | 11.76 | 1 | 0.6 | 52.94 | 2 | 0.8 | 1.4 |
| | BBA3505(B) | FINANCIAL MANAGEMENT-I | 35 | 68.57 | 3 | 1.8 | 88.57 | 3 | 1.2 | 3 |
| | BBA3505(C) | MARKETING MANAGEMENT-I | 23 | 21.74 | 1 | 0.6 | 21.74 | 1 | 0.4 | 1 |
| | BBA3506(A) | HUMAN RESOURCE MANAGEMENT-II | 34 | 61.76 | 3 | 1.8 | 97.06 | 3 | 1.2 | 3 |
| | BBA3506(B) | FINANCIAL MANAGEMENT-II | 35 | 68.57 | 3 | 1.8 | 88.57 | 3 | 1.2 | 3 |
| | BBA3506(C) | MARKETING MANAGEMENT-II | 23 | 21.74 | 1 | 0.6 | 34.78 | 1 | 0.4 | 1 |
| | BBA3507(A) | HUMAN RESOURCE MANAGEMENT PROJECT | 34 | 61.76 | 3 | 1.8 | NA | NA | NA | 1.8 |
| | BBA3507(B) | FINANCE PROJECT | 35 | 100 | 3 | 1.8 | NA | NA | NA | 1.8 |
| | BBA3507(C) | MARKETING PROJECT | 23 | 95.65 | 3 | 1.8 | NA | NA | NA | 1.8 |
| VI | BBA3601 | BUSINESS PLANNING AND PROJECT MANAGEMENT | 92 | 50 | 2 | 1.2 | 93.48 | 3 | 1.2 | 2.4 |
| | BBA3602 | MANAGEMENT CONTROL SYSTEM | 92 | 28.26 | 1 | 0.6 | 100 | 3 | 1.2 | 1.8 |
| | BBA3603 | E- BUSINESS | 92 | 10.87 | 1 | 0.6 | 95.65 | 3 | 1.2 | 1.8 |
| | BBA3604 | BUSINESS ANALYTICS | 92 | 44.57 | 2 | 1.2 | 95.65 | 3 | 1.2 | 2.4 |
| | BBA3605(A) | HUMAN RESOURCE MANAGEMENT-I | 34 | 11.76 | 1 | 0.6 | 94.12 | 3 | 1.2 | 1.8 |
| | BBA3605(B) | FINANCIAL MANAGEMENT-I | 35 | 71.43 | 3 | 1.8 | 100 | 3 | 1.2 | 3 |
| | | | | | | | | | | |

Website - www.tccollege.org

Contact - 02112-222405 / 223635

| VI | BBA3605(C) | MARKETING MANAGEMENT-I | 23 | 34.78 | 1 | 0.6 | 65.22 | 3 | 1.2 | 1.8 |
|-----|------------|-----------------------------------|-------|---------|------|------|---------|------|------|------|
| BBA | 3606(A) | HUMAN RESOURCE MANAGEMENT-II | 34 | 8.82 | 1 | 0.6 | 52.94 | 2 | 0.8 | 1.4 |
| BBA | 3606(B) | FINANCIAL MANAGEMENT-II | | 22.86 | 1 | 0.6 | 100 | 3 | 1.2 | 1.8 |
| BBA | 3606(C) | MARKETING MANAGEMENT-II | 23 | 30.43 | 1 | 0.6 | 91.3 | 3 | 1.2 | 1.8 |
| BBA | 3607(A) | HUMAN RESOURCE MANAGEMENT PROJECT | 34 | 50 | 2 | 1.2 | NA | NA | NA | 1.2 |
| BBA | 3607(B) | FINANCIAL PROJECT | 35 | 100 | 3 | 1.8 | NA | NA | NA | 1.8 |
| BBA | 3607(C) | MARKETING PROJECT | 23 | 86.96 | 3 | 1.8 | NA | NA | NA | 1.8 |
| | | Total | 1288 | 1176.42 | 48 | 28.8 | 1561.15 | 53 | 21.2 | 50 |
| | | Average | 49.54 | 45.25 | 1.85 | 1.11 | 60.04 | 2.04 | 0.82 | 1.92 |



Where: ESE: End Semester Examination; CIA: Continuous Internal Assessment,

| | Levels of End Semester Examination | | | | | | |
|---------|-----------------------------------------------------------------|--|--|--|--|--|--|
| Level 1 | Below 40 % of students scoring more than average marks | | | | | | |
| Level 2 | Level 2 40-59.99 % of students scored more than average marks | | | | | | |
| Level 3 | Level 3 60 % and above students scoring more than average marks | | | | | | |
| | Levels of Continuous Internal Assessment | | | | | | |
| Level 1 | Below 40 % of students scoring more than average marks | | | | | | |
| Level 2 | 40-59.99 % of students scoring more than average marks | | | | | | |
| Level 3 | 60 % and above students scoring more than average marks | | | | | | |

| Average Attainment by Direct Method | Average Attainment by Indirect Method | 70% of Average Attainment by direct method | 30 % of Average Attainment by indirect method | Average | Attainment Level |
|-------------------------------------------|---------------------------------------------|-----------------------------------------------------|-----------------------------------------------------|---------|------------------|
| 1.92 | 3 | 1.34 | 0.9 | 2.24 | 4 |

| Program Outcome Level | Target Attainment | |
|--------------------------|----------------------|----------|
| Level 1 | 0.5 - 1.0 | |
| Level 2 | 1.0 - 1.5 | CHATURCA |
| Level 3 | 1.5 - 2.0 | BARAMA |
| Level 4 | 2.0 - 2.5 | 413 10 |
| Level 5 | 2.5 - 3.0 | 2 * PUN |

Department of BCA

Under Graduate Program : BCA

Attainment of Course Outcomes (Direct Attainment) for Academic Year 2023 - 2024

| Sem | Course Code | Course Title | Total No.of Students | % of Students above 60 % in ESE | Level of Attainment ESE | 60 % Attainment Level in endïterm exam (I) | % of Students above 60 % in CIA | Level of Attain ment CIA | 40 % Attainment Level in CIA exam (II) | Attain ment of Course (I+II) |
|-----|----------------|---------------------------------|-------------------------|---------------------------------------------|-------------------------------|--------------------------------------------------------|------------------------------------------|-----------------------------------|----------------------------------------------------|---------------------------------------|
| V | BCA3501 | ANDROID APPLICATION PROGRAMMING | 120 | 9.17 | 1 | 0.6 | 90.83 | 3 | 1.2 | 1.8 |
| | BCA3502 | .NET PROGRAMMING | 120 | 15.83 | 1 | 0.6 | 81.67 | 3 | 1.2 | 1.8 |
| | BCA3503(A) | CLOUD COMPUTING | 120 | 14.17 | 1 | 0.6 | 71.67 | 3 | 1.2 | 1.8 |
| | BCA3504(B) | MACHINE LEARNING | 120 | 25 | 1 | 0.6 | 76.67 | 3 | 1.2 | 1.8 |
| | BCA3505 | PROJECT | 120 | 90.83 | 3 | 1.8 | NA | NA | NA | 1.8 |
| | BCA3506 | PRACTICAL - I | 120 | 50 | 2 | 1.2 | 85 | 3 | 1.2 | 2.4 |
| | BCA3507 | PRACTICAL – II | 120 | 64.17 | 3 | 1.8 | 58.33 | 2 | 0.8 | 2.6 |
| | BCA3508 | PRACTICAL - III | 120 | 77.5 | 3 | 1.8 | 85 | 3 | 1.2 | 3 |
| VI | BCA3601 | DATA ANALYTICS USING PYTHON | 120 | 9.17 | 1 | 0.6 | 81.67 | 3 | 1.2 | 1.8 |
| | BCA3602 | NOSQL DATABASES | 120 | 32.5 | 1 | 0.6 | 60.83 | 3 | 1.2 | 1.8 |
| | BCA3603(A) | BIG DATA | 120 | 10.83 | 1 | 0.6 | 89.17 | 3 | 1.2 | 1.8 |
| | BCA3604(A) | DATA MINING | 120 | 21.67 | 1 | 0.6 | 57.5 | 2 | 0.8 | 1.4 |
| | BCA3605 | PROJECT | 120 | 84.17 | 3 | 1.8 | NA | NA | NA | 1.8 |
| | BCA3606 | PRACTICAL - I | 120 | 87.5 | 3 | 1.8 | 100 | 3 | 1.2 | 3 |
| | BCA3607 | PRACTICAL – II | 120 | 64.17 | 3 | 1.8 | 62.5 | 3 | 1.2 | 3 |
| | | Total | 1800 | 656.68 | 28 | 16.8 | 1000.84 | 37 | 14.8 | 31.6 |
| | | Average | 120 | 43.78 | 1.87 | 1.12 | 66.72 | 2.47 | 0.99 | 2.11 |

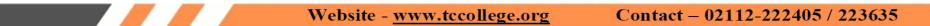


Where: ESE: End Semester Examination; CIA: Continuous Internal Assessment,

| | Levels of End Semester Examination | | | | | |
|---------|-----------------------------------------------------------------|--|--|--|--|--|
| Level 1 | Below 40 % of students scoring more than average marks | | | | | |
| Level 2 | Level 2 40-59.99 % of students scored more than average marks | | | | | |
| Level 3 | Level 3 60 % and above students scoring more than average marks | | | | | |
| | Levels of Continuous Internal Assessment | | | | | |
| Level 1 | Below 40 % of students scoring more than average marks | | | | | |
| Level 2 | Level 2 40-59.99 % of students scoring more than average marks | | | | | |
| Level 3 | 60 % and above students scoring more than average marks | | | | | |

| Average Attainment by Direct Method | Average Attainment by Indirect Method | 70% of Average Attainment by direct method | 30 % of Average Attainment by indirect method | Average | Attainment Level |
|-------------------------------------------|---------------------------------------------|-----------------------------------------------------|-----------------------------------------------------|---------|------------------|
| 2.11 | 3 | 1.48 | 0.9 | 2.38 | 4 |

| Program Outcome Level | Target Attainment |
|--------------------------|----------------------|
| Level 1 | 0.5 - 1.0 |
| Level 2 | 1.0 - 1.5 |
| Level 3 | 1.5 - 2.0 |
| Level 4 | 2.0 - 2.5 |
| Level 5 | 2.5 - 3.0 |



Department of Dairy Technology

Under Graduate Program : B.Voc.Dairy Technology

Attainment of Course Outcomes (Direct Attainment) for Academic Year 2023 - 2024

| Sem | Course Code | Course Title | Total No.of Students | % of Students above 60 % in ESE | Level of Attainment ESE | I see al los | % of Students above 60 % in CIA | Level of Attain ment CIA | 40 % Attainment Level in CIA exam (II) | Attain ment of Course (I+II) |
|-----|----------------|------------------------------------------|-------------------------|---------------------------------------------|-------------------------------|--------------|------------------------------------------|-----------------------------------|----------------------------------------------------|---------------------------------------|
| V | DT-501 T | QUALITY ASSURANCE AND WASTE MANAGEMENT | 18 | 5.56 | 1 | 0.6 | 16.67 | 1 | 0.4 | 1 |
| | DT-502 T | FAT RICH MILK PRODUCTS | 18 | 16.67 | 1 | 0.6 | 11.11 | 1 | 0.4 | 1 |
| | DT-503 T | DAIRY PLANT MANAGEMENT | 18 | 22.22 | 1 | 0.6 | 83.33 | 3 | 1.2 | 1.8 |
| | DT-5.1 P | QUALITY ASSURANCE AND WASTE MANAGEMENT-I | 18 | 33.33 | 1 | 0.6 | 5.56 | 1 | 0.4 | 1 |
| | DT-5.2 P | FAT RICH MILK PRODUCTS-I | 18 | 44.44 | 2 | 1.2 | 61.11 | 3 | 1.2 | 2.4 |
| | DT-5.3 P | PROJECT | 18 | 5.56 | 1 | 0.6 | 61.11 | 3 | 1.2 | 1.8 |
| VI | DT-601 T | DAIRY PRODUCT DEVELOPMENT | 18 | 38.89 | 1 | 0.6 | 27.78 | 1 | 0.4 | 1 |
| | DT-602 T | PACKAGING TECHNOLOGY | 18 | 11.11 | 1 | 0.6 | 38.89 | 1 | 0.4 | 1 |
| | DT-603 T | ENTREPRENEURSHIP DEVELOPMENT | 18 | 50 | 2 | 1.2 | 38.89 | 1 | 0.4 | 1.6 |
| | DT-6.1 P | DAIRY PRODUCT DEVELOPMENT-I | 18 | 72.22 | 3 | 1.8 | 72.22 | 3 | 1.2 | 3 |
| | DT-6.2 P | PACKAGING TECHNOLOGY-I | 18 | 16.67 | 1 | 0.6 | 16.67 | 1 | 0.4 | 1 |
| | DT-6.3 P | IN-PLANT TRAINING | 18 | 100 | 3 | 1.8 | 100 | 3 | 1.2 | 3 |
| | | Total | 216 | 416.67 | 18 | 10.8 | 533.34 | 22 | 8.8 | 19.6 |
| | | Average | 18 | 34.72 | 1.5 | 0.9 | 44.44 | 1.83 | 0.73 | 1.63 |



Where: ESE: End Semester Examination; CIA: Continuous Internal Assessment,

Website - www.tccollege.org

| | Levels of End Semester Examination | | | | | |
|---------|-----------------------------------------------------------------|--|--|--|--|--|
| Level 1 | Below 40 % of students scoring more than average marks | | | | | |
| Level 2 | Level 2 40-59.99 % of students scored more than average marks | | | | | |
| Level 3 | Level 3 60 % and above students scoring more than average marks | | | | | |
| | Levels of Continuous Internal Assessment | | | | | |
| Level 1 | Below 40 % of students scoring more than average marks | | | | | |
| Level 2 | Level 2 40-59.99 % of students scoring more than average marks | | | | | |
| Level 3 | 60 % and above students scoring more than average marks | | | | | |

| Average Attainment by Direct Method | Average Attainment by Indirect Method | 70% of Average Attainment by direct method | 30 % of Average Attainment by indirect method | Average | Attainment Level |
|-------------------------------------------|---------------------------------------------|-----------------------------------------------------|-----------------------------------------------------|---------|------------------|
| 1.63 | 3 | 1.14 | 0.9 | 2.04 | 4 |

| Program Outcome Level | Target Attainment | |
|--------------------------|----------------------|---------|
| Level 1 | 0.5 - 1.0 | |
| Level 2 | 1.0 - 1.5 | CHATURC |
| Level 3 | 1.5 - 2.0 | BARAM |
| Level 4 | 2.0 - 2.5 | 413 10 |
| Level 5 | 2.5 - 3.0 | 3 * PUN |

Anekant Education Society's




Course and Program Outcome Attainment

Department of Electronics

Under Graduate Program : B.Sc.Electronics

Attainment of Course Outcomes (Direct Attainment) for Academic Year 2023 - 2024

| Sem | Course Code | Course Title | Total No.of Students | % of Students above 60 % in ESE | Level of Attainment ESE | 60 % Attainment Level in endïterm exam (I) | % of Students above 60 % in CIA | Level of Attain ment CIA | 40 % Attainment Level in CIA exam (II) | Attain ment of Course (I+II) |
|-----|----------------|----------------------------------------------------------|-------------------------|---------------------------------------------|-------------------------------|--------------------------------------------------------|------------------------------------------|-----------------------------------|----------------------------------------------------|---------------------------------------|
| V | ELE3501 | ADVANCED DIGITAL SYSTEM DESIGN USING VERILOG | 9 | | | | 100 | 3 | 1.2 | 1.2 |
| | ELE3502 | 8051 MICROCONTROLLER | 9 | 22.22 | 1 | 0.6 | 100 | 3 | 1.2 | 1.8 |
| | ELE3503 | ANALOG CIRCUIT DESIGN AND APPLICATIONS OF LINEAR ICS | 9 | 22.22 | 1 | 0.6 | 100 | 3 | 1.2 | 1.8 |
| | ELE3504 | PRINCIPLES OF SEMICONDUCTOR DEVICES | 9 | 22.22 | 1 | 0.6 | 100 | 3 | 1.2 | 1.8 |
| | ELE3505 | FUNDAMENTALS OF 'C' PROGRAMMING | 9 | | | | 100 | 3 | 1.2 | 1.2 |
| | ELE3506 | OPTICAL FIBER COMMUNICATION | 9 | 33.33 | 1 | 0.6 | 100 | 3 | 1.2 | 1.8 |
| | ELE3507 | ELECTRONICS PRACTICAL - I | 9 | 100 | 3 | 1.8 | 100 | 3 | 1.2 | 3 |
| | ELE3508 | ELECTRONICS PRACTICAL – II | 9 | 100 | 3 | 1.8 | 100 | 3 | 1.2 | 3 |
| | ELE3509 | ELECTRONICS PRACTICAL – III (PROJECT) | 9 | 100 | 3 | 1.8 | 100 | 3 | 1.2 | 3 |
| VI | ELE3601 | ADVANCED COMMUNICATION SYSTEMS | 9 | 11.11 | 1 | 0.6 | 100 | 3 | 1.2 | 1.8 |
| | ELE3602 | 8051 'C' PROGRAMMING AND EMBEDDED SYSTEMS | 9 | 22.22 | 1 | 0.6 | 55.56 | 2 | 0.8 | 1.4 |
| | ELE3603 | POWER DEVICES AND CIRCUITS | 9 | 11.11 | 1 | 0.6 | 100 | 3 | 1.2 | 1.8 |
| | ELE3604 | FOUNDATION OF NANO ELECTRONICS | 9 | 22.22 | 1 | 0.6 | 100 | 3 | 1.2 | 1.8 |
| | ELE3605 | MATHEMATICAL METHODS AND CIRCUIT SIMULATION USING MATLAB | 9 | 22.22 | 1 | 0.6 | 100 | 3 | 1.2 | 1.8 |
| | ELE3606 | INDUSTRIAL AUTOMATION | 9 | 44.44 | 2 | 1.2 | 100 | 3 | 1.2 | 2.4 |
| | ELE3607 | ELECTRONICS PRACTICAL - I | 9 | 55.56 | 2 | 1.2 | 100 | 3 | 1.2 | 2.4 |
| | ELE3608 | ELECTRONICS PRACTICAL – II | 9 | 55.56 | 2 | 1.2 | 100 | 3 | 1.2 | 2.4 |
| | ELE3609 | ELECTRONICS PRACTICAL – III (PROJECT) | 9 | 55.56 | 2 | 1.2 | 100 | 3 | 1.2 | 2.4 |
| | | | | | | | | | | |





| Total | 162 | 699.99 | 26 | 15.6 | 1755.5€ | 53 | 21.2 | 36.8 |
|---------|-----|--------|------|------|---------|------|------|------|
| Average | 9 | 38.89 | 1.44 | 0.87 | 97.53 | 2.94 | 1.18 | 2.04 |



Where: ESE: End Semester Examination; CIA: Continuous Internal Assessment,

| | Levels of End Semester Examination | | | | | |
|---------|-----------------------------------------------------------------|--|--|--|--|--|
| Level 1 | Below 40 % of students scoring more than average marks | | | | | |
| Level 2 | Level 2 40-59.99 % of students scored more than average marks | | | | | |
| Level 3 | Level 3 60 % and above students scoring more than average marks | | | | | |
| | Levels of Continuous Internal Assessment | | | | | |
| Level 1 | Below 40 % of students scoring more than average marks | | | | | |
| Level 2 | Level 2 40-59.99 % of students scoring more than average marks | | | | | |
| Level 3 | 60 % and above students scoring more than average marks | | | | | |

| Average Attainment by Direct Method | Average Attainment by Indirect Method | 70% of Average Attainment by direct method | 30 % of Average Attainment by indirect method | Average | Attainment Level |
|-------------------------------------------|---------------------------------------------|-----------------------------------------------------|-----------------------------------------------------|---------|------------------|
| 2.04 | 3 | 1.43 | 0.9 | 2.33 | 4 |

| Program Outcome Level | Target Attainment |
|--------------------------|----------------------|
| Level 1 | 0.5 - 1.0 |
| Level 2 | 1.0 - 1.5 |
| Level 3 | 1.5 - 2.0 |
| Level 4 | 2.0 - 2.5 |
| Level 5 | 2.5 - 3.0 |



Anekant Education Society's

Tuljaram Chaturchand College of Arts, Science & Commerce, Baramati (Autonomous)

Course and Program Outcome Attainment

Department of Environment

Under Graduate Program : B.Sc.Environment

Attainment of Course Outcomes (Direct Attainment) for Academic Year 2023 - 2024

| Sem | Course Code | Course Title | Total No.of Students | % of Students above 60 % in ESE | Level of Attainment ESE | 60 % Attainment Level in end⊪term exam (I) | % of Students above 60 % in CIA | Level of Attain ment CIA | 40 % Attainment Level in CIA exam (II) | Attain ment of Course (I+II) |
|-----|----------------|----------------------------------------------|-------------------------|---------------------------------------------|-------------------------------|--------------------------------------------------------|------------------------------------------|-----------------------------------|----------------------------------------------------|---------------------------------------|
| V | EVS3501 | ECOSYSTEM MANAGEMENT | 13 | 100 | 3 | 1.8 | 100 | 3 | 1.2 | 3 |
| | EV\$3502 | WILDLIFE BIOLOGY | 13 | 100 | 3 | 1.8 | 100 | 3 | 1.2 | 3 |
| | EVS3503 | GEOSCIENCE | 13 | 84.62 | 3 | 1.8 | 92.31 | 3 | 1.2 | 3 |
| | EVS3504 | NATURE CONSERVATION | 13 | 84.62 | 3 | 1.8 | 100 | 3 | 1.2 | 3 |
| | EVS3505 | ENVIRONMENTAL GOVERNANCE, LAWS AND ETHICS | 13 | 92.31 | 3 | 1.8 | 92.31 | 3 | 1.2 | 3 |
| | EVS3506 | ENVIRONMENTAL BIOTECHNOLOGY | 13 | 46.15 | 2 | 1.2 | 92.31 | 3 | 1.2 | 2.4 |
| | EV\$3507 | ENVIRONMENTAL SCIENCE PRACTICAL - I | 13 | 100 | 3 | 1.8 | 100 | 3 | 1.2 | 3 |
| | EVS3508 | ENVIRONMENTAL SCIENCE PRACTICAL – II | 13 | 100 | 3 | 1.8 | 100 | 3 | 1.2 | 3 |
| | EVS3509 | ENVIRONMENTAL SCIENCE PRACTICAL – III | 13 | 100 | 3 | 1.8 | 100 | 3 | 1.2 | 3 |
| VI | EVS3601 | CLIMATE CHANGE | 13 | 92.31 | 3 | 1.8 | 84.62 | 3 | 1.2 | 3 |
| | EVS3602 | ANALYTICAL METHODS | 13 | 84.62 | 3 | 1.8 | 100 | 3 | 1.2 | 3 |
| | EVS3603 | SUSTAINABLE DEVELOPMENT | 13 | 100 | 3 | 1.8 | 100 | 3 | 1.2 | 3 |
| | EVS3604 | ENVIRONMENTAL STATISTICS | 13 | 61.54 | 3 | 1.8 | 100 | 3 | 1.2 | 3 |
| | EVS3605 | ENVIRONMENTAL RISK AND ASSESSMENT MANAGEMENT | 13 | 100 | 3 | 1.8 | 100 | 3 | 1.2 | 3 |
| | EVS3606 | ENVIRONMENTAL ECONOMICS AND AUDIT | 13 | 100 | 3 | 1.8 | 84.62 | 3 | 1.2 | 3 |
| | EVS3607 | ENVIRONMENTAL SCIENCE PRACTICAL - I | 13 | 100 | 3 | 1.8 | 100 | 3 | 1.2 | 3 |
| | EVS3608 | ENVIRONMENTAL SCIENCE PRACTICAL – II | 13 | 100 | 3 | 1.8 | 100 | 3 | 1.2 | 3 |
| | EVS3609 | PROJECT | 13 | 100 | 3 | 1.8 | 100 | 3 | 1.2 | 3 |
| | | | | | | | | | | |



| | Total | 234 | 1646.17 | 53 | 31.8 | 1746.17 | 54 | 21.6 | 53.4 |
|--|---------|-----|---------|------|------|---------|----|------|------|
| | Average | 13 | 91.45 | 2.94 | 1.77 | 97.01 | 3 | 1.2 | 2.97 |



Where: ESE: End Semester Examination; CIA: Continuous Internal Assessment,

| | Levels of End Semester Examination |
|---------|---------------------------------------------------------|
| Level 1 | Below 40 % of students scoring more than average marks |
| Level 2 | 40-59.99 % of students scored more than average marks |
| Level 3 | 60 % and above students scoring more than average marks |
| | Levels of Continuous Internal Assessment |
| Level 1 | Below 40 % of students scoring more than average marks |
| Level 2 | 40-59.99 % of students scoring more than average marks |
| Level 3 | 60 % and above students scoring more than average marks |

| Average Attainment by Direct Method | Average Attainment by Indirect Method | 70% of Average Attainment by direct method | 30 % of Average Attainment by indirect method | Average | Attainment Level |
|-------------------------------------------|---------------------------------------------|-----------------------------------------------------|-----------------------------------------------------|---------|------------------|
| 2.97 | 3 | 2.08 | 0.9 | 2.98 | 5 |

| Program Outcome Level | Target Attainment | |
|--------------------------|----------------------|---------|
| Level 1 | 0.5 - 1.0 | |
| Level 2 | 1.0 - 1.5 | CHATURC |
| Level 3 | 1.5 - 2.0 | BARAM |
| Level 4 | 2.0 - 2.5 | 413 10 |
| Level 5 | 2.5 - 3.0 | 3 * PUN |

Department of Defence Studies

Under Graduate Program : B.A.Defence Studies

Attainment of Course Outcomes (Direct Attainment) for Academic Year 2023 - 2024

| Sem | Course Code | Course Title | Total No.of Students | % of Students above 60 % in ESE | Level of Attainment ESE | 60 % Attainment Level in endīterm exam (I) | % of Students above 60 % in CIA | Level of Attain ment CIA | 40 % Attainment Level in CIA exam (II) | Attain ment of Course (I+II) |
|-----|----------------|---------------------------------------------------------------------------|-------------------------|---------------------------------------------|-------------------------------|--------------------------------------------------------|------------------------------------------|-----------------------------------|----------------------------------------------------|---------------------------------------|
| V | DEFGEN3501 | INDIAS NATIONAL SECURITY IN 21ST CENTURY OR WAR AND CONTEMPORY WARFARE | 24 | 33.33 | 1 | 0.6 | 33.33 | 1 | 0.4 | 1 |
| | DEFSPL3502 | INTERNATIONAL AND REGIONAL ORGANIZATIONS | 14 | 14.29 | 1 | 0.6 | 42.86 | 2 | 0.8 | 1.4 |
| | DEFSPL3503 | DEFENCE ECONOMICS | 14 | 14.29 | 1 | 0.6 | 50 | 2 | 0.8 | 1.4 |
| VI | DEFGEN3601 | | 24 | 12.5 | 1 | 0.6 | 95.83 | 3 | 1.2 | 1.8 |
| | DEFSPL3602 | WARFARE INTERNATIONAL AND REGIONAL ORGANIZATIONS | 14 | 64.29 | 3 | 1.8 | 71.43 | 3 | 1.2 | 3 |
| | DEFSPL3603 | DEFENCE ECONOMICS | 14 | 42.86 | 2 | 1.2 | 100 | 3 | 1.2 | 2.4 |
| | | Total | 104 | 181.56 | 9 | 5.4 | 393.45 | 14 | 5.6 | 11 |
| | | Average | 17.33 | 30.26 | 1.5 | 0.9 | 65.58 | 2.33 | 0.93 | 1.83 |



Where: ESE: End Semester Examination; CIA: Continuous Internal Assessment,

| | Levels of End Semester Examination |
|---------|---------------------------------------------------------|
| Level 1 | Below 40 % of students scoring more than average marks |
| Level 2 | 40-59.99 % of students scored more than average marks |
| Level 3 | 60 % and above students scoring more than average marks |
| | Levels of Continuous Internal Assessment |
| Level 1 | Below 40 % of students scoring more than average marks |
| Level 2 | 40-59.99 % of students scoring more than average marks |
| Level 3 | 60 % and above students scoring more than average marks |

| Average Attainment by Direct Method | Average Attainment by Indirect Method | 70% of Average Attainment by direct method | 30 % of Average Attainment by indirect method | Average | Attainment Level |
|-------------------------------------------|---------------------------------------------|-----------------------------------------------------|-----------------------------------------------------|---------|------------------|
| 1.83 | 3 | 1.28 | 0.9 | 2.18 | 4 |

| Program Outcome Level | Target Attainment |
|--------------------------|----------------------|
| Level 1 | 0.5 - 1.0 |
| Level 2 | 1.0 - 1.5 |
| Level 3 | 1.5 - 2.0 |
| Level 4 | 2.0 - 2.5 |
| Level 5 | 2.5 - 3.0 |



Department of E-Commerce

Under Graduate Program : B.Voc.E-Commerce

Attainment of Course Outcomes (Direct Attainment) for Academic Year 2023 - 2024

| Sem | Course Code | Course Title | Total No.of Students | % of Students above 60 % in ESE | Level of Attainment ESE | Level in | % of Students above 60 % in CIA | Level of Attain ment CIA | 40 % Attainment Level in CIA exam (II) | Attain ment of Course (I+II) |
|-----|----------------|-----------------------------------------------------------|-------------------------|---------------------------------------------|-------------------------------|----------|------------------------------------------|-----------------------------------|----------------------------------------------------|---------------------------------------|
| V | ECDM-501T | ENTREPRENEURSHIP DEVELOPMENT & PROJECT MANAGEMENT | 11 | 63.64 | 3 | 1.8 | 100 | 3 | 1.2 | 3 |
| | ECDM-502T | MARKETING RESEARCH | 11 | 90.91 | 3 | 1.8 | 100 | 3 | 1.2 | 3 |
| | ECDM-503T | HUMAN RESOURCES MANAGEMENT | 11 | 45.45 | 2 | 1.2 | 100 | 3 | 1.2 | 2.4 |
| | ECDM-504P | SOCIAL MEDIA MARKETING - II | 11 | 100 | 3 | 1.8 | 100 | 3 | 1.2 | 3 |
| | ECDM-505P | GRAPHICS DESIGNS FOR DIGITAL MARKETING | 11 | 100 | 3 | 1.8 | 100 | 3 | 1.2 | 3 |
| | ECDM-506P | PROJECT - I PROJECT REPORT ON SOCIAL MEDIA MARKETING | 11 | 100 | 3 | 1.8 | 100 | 3 | 1.2 | 3 |
| VI | ECDM-601T | DIGITAL MEDIA AND THE LAW | 11 | 72.73 | 3 | 1.8 | 100 | 3 | 1.2 | 3 |
| | ECDM-602T | INTEGRATED MARKETING COMMUNICATION | 11 | 90.91 | 3 | 1.8 | 100 | 3 | 1.2 | 3 |
| | ECDM-603T | ADVANCE DIGITAL MARKETING - I | 11 | 81.82 | 3 | 1.8 | 100 | 3 | 1.2 | 3 |
| | ECDM-604P | ADVANCE DIGITAL MARKETING - II | 11 | 100 | 3 | 1.8 | 100 | 3 | 1.2 | 3 |
| | ECDM-605P | PROJECT - II PROJECT REPORT ON WEB DEVELOPMENT | 11 | 100 | 3 | 1.8 | 100 | 3 | 1.2 | 3 |
| | ECDM-606P | PROJECT - III PROJECT REPORT ON ADVANCE DIGITAL MARKETING | 11 | 100 | 3 | 1.8 | 100 | 3 | 1.2 | 3 |
| | | Total | 132 | 1045.46 | 35 | 21 | 1200 | 36 | 14.4 | 35.4 |
| | | Average | 11 | 87.12 | 2.92 | 1.75 | 100 | 3 | 1.2 | 2.95 |



Where: ESE: End Semester Examination; CIA: Continuous Internal Assessment,

Website - www.tccollege.org

| | Levels of End Semester Examination |
|---------|---------------------------------------------------------|
| Level 1 | Below 40 % of students scoring more than average marks |
| Level 2 | 40-59.99 % of students scored more than average marks |
| Level 3 | 60 % and above students scoring more than average marks |
| | Levels of Continuous Internal Assessment |
| Level 1 | Below 40 % of students scoring more than average marks |
| Level 2 | 40-59.99 % of students scoring more than average marks |
| Level 3 | 60 % and above students scoring more than average marks |

| Average Attainment by Direct Method | Average Attainment by Indirect Method | 70% of Average Attainment by direct method | 30 % of Average Attainment by indirect method | Average | Attainment Level |
|-------------------------------------------|---------------------------------------------|-----------------------------------------------------|-----------------------------------------------------|---------|------------------|
| 2.95 | 3 | 2.06 | 0.9 | 2.96 | 5 |

| Program Outcome Level | Target Attainment | |
|--------------------------|----------------------|----------|
| Level 1 | 0.5 - 1.0 | |
| Level 2 | 1.0 - 1.5 | CHATURCA |
| Level 3 | 1.5 - 2.0 | BARAMA |
| Level 4 | 2.0 - 2.5 | 413 10 |
| Level 5 | 2.5 - 3.0 | 2 * PUN |

Anekant Education Society's

Tuljaram Chaturchand College of Arts, Science & Commerce, Baramati (Autonomous)

Course and Program Outcome Attainment

Department of Environment

Under Graduate Program : B.Sc.Environment

Attainment of Course Outcomes (Direct Attainment) for Academic Year 2023 - 2024

| Sem | Course Code | Course Title | Total No.of Students | % of Students above 60 % in ESE | Level of Attainment ESE | 60 % Attainment Level in endîterm exam (I) | % of Students above 60 % in CIA | Level of Attain ment CIA | 40 % Attainment Level in CIA exam (II) | Attain ment of Course (I+II) |
|-----|----------------|----------------------------------------------|-------------------------|---------------------------------------------|-------------------------------|--------------------------------------------------------|------------------------------------------|-----------------------------------|----------------------------------------------------|---------------------------------------|
| ۷ | EVS3501 | ECOSYSTEM MANAGEMENT | 13 | 100 | 3 | 1.8 | 100 | 3 | 1.2 | 3 |
| | EVS3502 | WILDLIFE BIOLOGY | 13 | 100 | 3 | 1.8 | 100 | 3 | 1.2 | 3 |
| | EVS3503 | GEOSCIENCE | 13 | 84.62 | 3 | 1.8 | 92.31 | 3 | 1.2 | 3 |
| | EVS3504 | NATURE CONSERVATION | 13 | 84.62 | 3 | 1.8 | 100 | 3 | 1.2 | 3 |
| | EVS3505 | ENVIRONMENTAL GOVERNANCE, LAWS AND ETHICS | 13 | 92.31 | 3 | 1.8 | 92.31 | 3 | 1.2 | 3 |
| | EVS3506 | ENVIRONMENTAL BIOTECHNOLOGY | 13 | 46.15 | 2 | 1.2 | 92.31 | 3 | 1.2 | 2.4 |
| | EVS3507 | ENVIRONMENTAL SCIENCE PRACTICAL - I | 13 | 100 | 3 | 1.8 | 100 | 3 | 1.2 | 3 |
| | EVS3508 | ENVIRONMENTAL SCIENCE PRACTICAL – II | 13 | 100 | 3 | 1.8 | 100 | 3 | 1.2 | 3 |
| | EVS3509 | ENVIRONMENTAL SCIENCE PRACTICAL – III | 13 | 100 | 3 | 1.8 | 100 | 3 | 1.2 | 3 |
| VI | EVS3601 | CLIMATE CHANGE | 13 | 92.31 | 3 | 1.8 | 84.62 | 3 | 1.2 | 3 |
| | EVS3602 | ANALYTICAL METHODS | 13 | 84.62 | 3 | 1.8 | 100 | 3 | 1.2 | 3 |
| | EVS3603 | SUSTAINABLE DEVELOPMENT | 13 | 100 | 3 | 1.8 | 100 | 3 | 1.2 | 3 |
| | EVS3604 | ENVIRONMENTAL STATISTICS | 13 | 61.54 | 3 | 1.8 | 100 | 3 | 1.2 | 3 |
| | EVS3605 | ENVIRONMENTAL RISK AND ASSESSMENT MANAGEMENT | 13 | 100 | 3 | 1.8 | 100 | 3 | 1.2 | 3 |
| | EVS3606 | ENVIRONMENTAL ECONOMICS AND AUDIT | 13 | 100 | 3 | 1.8 | 84.62 | 3 | 1.2 | 3 |
| | EVS3607 | ENVIRONMENTAL SCIENCE PRACTICAL - I | 13 | 100 | 3 | 1.8 | 100 | 3 | 1.2 | 3 |
| | EVS3608 | ENVIRONMENTAL SCIENCE PRACTICAL – II | 13 | 100 | 3 | 1.8 | 100 | 3 | 1.2 | 3 |
| | EVS3609 | PROJECT | 13 | 100 | 3 | 1.8 | 100 | 3 | 1.2 | 3 |
| | | | | | | | | | | |



| Total | 234 | 1646.17 | 53 | 31.8 | 1746.17 | 54 | 21.6 | 53.4 |
|---------|-----|---------|------|------|---------|----|------|------|
| Average | 13 | 91.45 | 2.94 | 1.77 | 97.01 | 3 | 1.2 | 2.97 |



Where: ESE: End Semester Examination; CIA: Continuous Internal Assessment,



| | Levels of End Semester Examination |
|---------|---------------------------------------------------------|
| Level 1 | Below 40 % of students scoring more than average marks |
| Level 2 | 40-59.99 % of students scored more than average marks |
| Level 3 | 60 % and above students scoring more than average marks |
| | Levels of Continuous Internal Assessment |
| Level 1 | Below 40 % of students scoring more than average marks |
| Level 2 | 40-59.99 % of students scoring more than average marks |
| Level 3 | 60 % and above students scoring more than average marks |

| Average Attainment by Direct Method | Average Attainment by Indirect Method | 70% of Average Attainment by direct method | 30 % of Average Attainment by indirect method | Average | Attainment Level |
|-------------------------------------------|---------------------------------------------|-----------------------------------------------------|-----------------------------------------------------|---------|------------------|
| 2.97 | 3 | 2.08 | 0.9 | 2.98 | 5 |

| Program Outcome Level | Target Attainment | |
|--------------------------|----------------------|---------|
| Level 1 | 0.5 - 1.0 | |
| Level 2 | 1.0 - 1.5 | CHATURC |
| Level 3 | 1.5 - 2.0 | BARAM |
| Level 4 | 2.0 - 2.5 | 413 10 |
| Level 5 | 2.5 - 3.0 | 3 * PUN |

Under Graduate Program : B.A.Yoga

Attainment of Course Outcomes (Direct Attainment) for Academic Year 2023 - 2024

| Sem | Course Code | Course Title | Total No.of Students | % of Students above 60 % in ESE | Level of Attainment ESE | Level in | % of Students above 60 % in CIA | ment | 40 % Attainment Level in CIA exam (II) | Attain ment of Course (I+II) |
|-----|----------------|----------------|-------------------------|---------------------------------------------|-------------------------------|----------|------------------------------------------|------|----------------------------------------------------|---------------------------------------|
| V | YOGGEN3501 | YOGA VIDYA - I | 23 | 65.22 | 3 | 1.8 | 100 | 3 | 1.2 | 3 |
| VI | YOGGEN3601 | YOGA VIDYA - I | 23 | 73.91 | 3 | 1.8 | 56.52 | 2 | 0.8 | 2.6 |
| | | Total | 46 | 139.13 | 6 | 3.6 | 156.52 | 5 | 2 | 5.6 |
| | | Average | 23 | 69.56 | 3 | 1.8 | 78.26 | 2.5 | 1 | 2.8 |



Where: ESE: End Semester Examination; CIA: Continuous Internal Assessment,



| | Levels of End Semester Examination |
|---------|---------------------------------------------------------|
| Level 1 | Below 40 % of students scoring more than average marks |
| Level 2 | 40-59.99 % of students scored more than average marks |
| Level 3 | 60 % and above students scoring more than average marks |
| | Levels of Continuous Internal Assessment |
| Level 1 | Below 40 % of students scoring more than average marks |
| Level 2 | 40-59.99 % of students scoring more than average marks |
| Level 3 | 60 % and above students scoring more than average marks |

| Average Attainment by Direct Method | Average Attainment by Indirect Method | 70% of Average Attainment by direct method | 30 % of Average Attainment by indirect method | Average | Attainment Level |
|-------------------------------------------|---------------------------------------------|-----------------------------------------------------|-----------------------------------------------------|---------|------------------|
| 2.8 | 3 | 1.96 | 0.9 | 2.86 | 5 |

| Program Outcome Level | Target Attainment | |
|--------------------------|----------------------|---------|
| Level 1 | 0.5 - 1.0 | |
| Level 2 | 1.0 - 1.5 | CHATURC |
| Level 3 | 1.5 - 2.0 | BARAM |
| Level 4 | 2.0 - 2.5 | 413 10 |
| Level 5 | 2.5 - 3.0 | 3 * PUN |

0

Department of Philosophy

Under Graduate Program : B.A.Philosophy

Attainment of Course Outcomes (Direct Attainment) for Academic Year 2023 - 2024

| Sem | Course Code | Course Title | Total No.of Students | % of Students above 60 % in ESE | Level of Attainment ESE | | % of Students above 60 % in CIA | Level of Attain ment CIA | 40 % Attainment Level in CIA exam (II) | Attain ment of Course (I+II) |
|-----|----------------|-----------------------------|-------------------------|---------------------------------------------|-------------------------------|-----|------------------------------------------|-----------------------------------|----------------------------------------------------|---------------------------------------|
| V | PHILGEN3501 | MODERN INDIAN PHILOSOPHER | 26 | 3.85 | 1 | 0.6 | 100 | 3 | 1.2 | 1.8 |
| | PHILSPL3502 | INDIAN & WESTERN PHILOSOPHY | 20 | 20 | 1 | 0.6 | 100 | 3 | 1.2 | 1.8 |
| | PHILSPL3503 | JAIN PHILOSOPHY | 20 | 10 | 1 | 0.6 | 100 | 3 | 1.2 | 1.8 |
| VI | PHILGEN3601 | MODERN INDIAN PHILOSOPHER | 26 | 19.23 | 1 | 0.6 | 84.62 | 3 | 1.2 | 1.8 |
| | PHILSPL3602 | INDIAN & WESTERN PHILOSOPHY | 20 | 25 | 1 | 0.6 | 100 | 3 | 1.2 | 1.8 |
| | PHILSPL3603 | JAIN PHILOSOPHY | 20 | 30 | 1 | 0.6 | 90 | 3 | 1.2 | 1.8 |
| | | Total | 132 | 108.08 | 6 | 3.6 | 574.62 | 18 | 7.2 | 10.8 |
| | | Average | 22 | 18.01 | 1 | 0.6 | 95.77 | 3 | 1.2 | 1.8 |



Where: ESE: End Semester Examination; CIA: Continuous Internal Assessment,

| | Levels of End Semester Examination | | | | |
|---------|-----------------------------------------------------------------|--|--|--|--|
| Level 1 | Below 40 % of students scoring more than average marks | | | | |
| Level 2 | Level 2 40-59.99 % of students scored more than average marks | | | | |
| Level 3 | Level 3 60 % and above students scoring more than average marks | | | | |
| | Levels of Continuous Internal Assessment | | | | |
| Level 1 | Below 40 % of students scoring more than average marks | | | | |
| Level 2 | Level 2 40-59.99 % of students scoring more than average marks | | | | |
| Level 3 | Level 3 60 % and above students scoring more than average marks | | | | |

| Average Attainment by Direct Method | Average Attainment by Indirect Method | 70% of Average Attainment by direct method | 30 % of Average Attainment by indirect method | Average | Attainment Level |
|-------------------------------------------|---------------------------------------------|-----------------------------------------------------|-----------------------------------------------------|---------|------------------|
| 1.8 | 3 | 1.26 | 0.9 | 2.16 | 4 |

| Program Outcome Level | Target Attainment | |
|--------------------------|----------------------|------|
| Level 1 | 0.5 - 1.0 | |
| Level 2 | 1.0 - 1.5 | CHAT |
| Level 3 | 1.5 - 2.0 | R BA |
| Level 4 | 2.0 - 2.5 | AR |
| Level 5 | 2.5 - 3.0 | 121 |



Department of Retail

Under Graduate Program : B.Voc.Retail

Attainment of Course Outcomes (Direct Attainment) for Academic Year 2023 - 2024

| Sem | Course Code | Course Title | Total No.of Students | % of Students above 60 % in ESE | Level of Attainment ESE | 60 % Attainment Level in endīterm exam (I) | % of Students above 60 % in CIA | Level of Attain ment CIA | 40 % Attainment Level in CIA exam (II) | Attain ment of Course (I+II) |
|-----|----------------|-------------------------------------------------|-------------------------|---------------------------------------------|-------------------------------|--------------------------------------------------------|------------------------------------------|-----------------------------------|----------------------------------------------------|---------------------------------------|
| V | RM-1501 T | MARKETING RESEARCH | 14 | 50 | 2 | 1.2 | 71.43 | 3 | 1.2 | 2.4 |
| | RM-1502 T | BANK FINANCE | 14 | 57.14 | 2 | 1.2 | 78.57 | 3 | 1.2 | 2.4 |
| | RM-1503 T | HUMAN RESOURCE MANAGEMENT FOR RETAIL MANAGEMENT | 14 | 71.43 | 3 | 1.8 | 57.14 | 2 | 0.8 | 2.6 |
| | RM-1504 P | INTERNSHIP | 14 | 64.29 | 3 | 1.8 | 100 | 3 | 1.2 | 3 |
| | RM-1505 P | MATERIAL AND LOGISTICS MANAGEMENT | 14 | 42.86 | 2 | 1.2 | 57.14 | 2 | 0.8 | 2 |
| | RM-1506 P | RETAIL STORE OPERATION-III | 14 | 100 | 3 | 1.8 | 78.57 | 3 | 1.2 | 3 |
| VI | RM-1601 T | MARKETING MANAGEMENT | 14 | 35.71 | 1 | 0.6 | 50 | 2 | 0.8 | 1.4 |
| | RM-1602 T | RETAIL FINANCIAL SERVICES | 14 | 64.29 | 3 | 1.8 | 85.71 | 3 | 1.2 | 3 |
| | RM-1603 T | ENTREPRENEURSHIP DEVELOPMENT | 14 | 57.14 | 2 | 1.2 | 50 | 2 | 0.8 | 2 |
| | RM-1604 P | INTERNSHIP | 14 | 78.57 | 3 | 1.8 | 92.86 | 3 | 1.2 | 3 |
| | RM-1605 P | E-COMMERCE AND DIGITAL MARKETING | 14 | 28.57 | 1 | 0.6 | 71.43 | 3 | 1.2 | 1.8 |
| | RM-1606 P | RETAIL STORE OPERATION-IV | 14 | 100 | 3 | 1.8 | 100 | 3 | 1.2 | 3 |
| | | Total | 168 | 750 | 28 | 16.8 | 892.85 | 32 | 12.8 | 29.6 |
| | | Average | 14 | 62.5 | 2.33 | 1.4 | 74.4 | 2.67 | 1.07 | 2.47 |



Where: ESE: End Semester Examination; CIA: Continuous Internal Assessment,

Website - www.tccollege.org

| | Levels of End Semester Examination | | | | |
|---------|-----------------------------------------------------------------|--|--|--|--|
| Level 1 | Below 40 % of students scoring more than average marks | | | | |
| Level 2 | Level 2 40-59.99 % of students scored more than average marks | | | | |
| Level 3 | Level 3 60 % and above students scoring more than average marks | | | | |
| | Levels of Continuous Internal Assessment | | | | |
| Level 1 | Below 40 % of students scoring more than average marks | | | | |
| Level 2 | Level 2 40-59.99 % of students scoring more than average marks | | | | |
| Level 3 | Level 3 60 % and above students scoring more than average marks | | | | |

| Average Attainment by Direct Method | Average Attainment by Indirect Method | 70% of Average Attainment by direct method | 30 % of Average Attainment by indirect method | Average | Attainment Level |
|-------------------------------------------|---------------------------------------------|-----------------------------------------------------|-----------------------------------------------------|---------|------------------|
| 2.47 | 3 | 1.73 | 0.9 | 2.63 | 5 |

| Program Outcome Level | Target Attainment |
|--------------------------|----------------------|
| Level 1 | 0.5 - 1.0 |
| Level 2 | 1.0 - 1.5 |
| Level 3 | 1.5 - 2.0 |
| Level 4 | 2.0 - 2.5 |
| Level 5 | 2.5 - 3.0 |



Under Graduate Program : B.A.Sanskrit

Attainment of Course Outcomes (Direct Attainment) for Academic Year 2023 - 2024

| Sem | Course Code | Course Title | Total No.of Students | % of Students above 60 % in ESE | Level of Attainment ESE | Level in | % of Students above 60 % in CIA | | 40 % Attainment Level in CIA exam (II) | Attain ment of Course (I+II) |
|-----|----------------|------------------------------|-------------------------|---------------------------------------------|-------------------------------|----------|------------------------------------------|---|----------------------------------------------------|---------------------------------------|
| V | SANGEN3501 | SANSKRIT BHASHA PRABODH - I | 18 | 16.67 | 1 | 0.6 | 83.33 | 3 | 1.2 | 1.8 |
| VI | SANGEN3601 | SANSKRIT BHASHA PRABODH - II | 18 | 27.78 | 1 | 0.6 | 66.67 | 3 | 1.2 | 1.8 |
| | | Total | 36 | 44.45 | 2 | 1.2 | 150 | 6 | 2.4 | 3.6 |
| | | Average | 18 | 22.22 | 1 | 0.6 | 75 | 3 | 1.2 | 1.8 |



Where: ESE: End Semester Examination; CIA: Continuous Internal Assessment,

| | Levels of End Semester Examination | | | | |
|---------|-----------------------------------------------------------------|--|--|--|--|
| Level 1 | Below 40 % of students scoring more than average marks | | | | |
| Level 2 | Level 2 40-59.99 % of students scored more than average marks | | | | |
| Level 3 | Level 3 60 % and above students scoring more than average marks | | | | |
| | Levels of Continuous Internal Assessment | | | | |
| Level 1 | Below 40 % of students scoring more than average marks | | | | |
| Level 2 | Level 2 40-59.99 % of students scoring more than average marks | | | | |
| Level 3 | Level 3 60 % and above students scoring more than average marks | | | | |

| Average Attainment by Direct Method | Average Attainment by Indirect Method | 70% of Average Attainment by direct method | 30 % of Average Attainment by indirect method | Average | Attainment Level |
|-------------------------------------------|---------------------------------------------|-----------------------------------------------------|-----------------------------------------------------|---------|------------------|
| 1.8 | 3 | 1.26 | 0.9 | 2.16 | 4 |

| Program Outcome Level | Target Attainment | |
|--------------------------|----------------------|------|
| Level 1 | 0.5 - 1.0 | |
| Level 2 | 1.0 - 1.5 | CHAT |
| Level 3 | 1.5 - 2.0 | R BA |
| Level 4 | 2.0 - 2.5 | AR |
| Level 5 | 2.5 - 3.0 | 121 |



Anekant Education Society's Tuljaram Chaturchand College of Arts,Science & Commerce,Baramati (Autonomous)

Course and Program Outcome Attainment

Department of Sociology

Under Graduate Program : B.A.Sociology

Attainment of Course Outcomes (Direct Attainment) for Academic Year 2023 - 2024

| Sem | Course Code | Course Title | | % of Students above 60 % in ESE | Level of Attainment ESE | | % of Students above 60 % in CIA | | 40 % Attainment Level in CIA exam (II) | Attain ment of Course (I+II) |
|-----|----------------|--------------------------------------|-----|---------------------------------------------|-------------------------------|------|------------------------------------------|----|----------------------------------------------------|---------------------------------------|
| V | SOCGEN3501 | WORK AND SOCIETY / CRIME AND SOCIETY | 42 | 76.19 | 3 | 1.8 | 95.24 | 3 | 1.2 | 3 |
| | SOCSPL3502 | SOCIAL RESEARCH METHODS | 18 | 88.89 | 3 | 1.8 | 94.44 | 3 | 1.2 | 3 |
| | SOCSPL3503 | CONTEMPORARY INDIAN SOCIETY | 18 | 72.22 | 3 | 1.8 | 100 | 3 | 1.2 | 3 |
| VI | SOCGEN3601 | WORK AND SOCIETY / CRIME AND SOCIETY | 42 | 83.33 | 3 | 1.8 | 95.24 | 3 | 1.2 | 3 |
| | SOCSPL3602 | SOCIAL RESEARCH METHODS | 18 | 77.78 | 3 | 1.8 | 100 | 3 | 1.2 | 3 |
| | SOCSPL3603 | CONTEMPORARY INDIAN SOCIETY | 18 | 72.22 | 3 | 1.8 | 100 | 3 | 1.2 | 3 |
| | | Total | 156 | 470.63 | 18 | 10.8 | 584.92 | 18 | 7.2 | 18 |
| | | Average | 26 | 78.44 | 3 | 1.8 | 97.49 | 3 | 1.2 | 3 |



Where: ESE: End Semester Examination; CIA: Continuous Internal Assessment,

 Website - <u>www.tccollege.org</u>
 Contact - 02112-222405 / 223635

| | Levels of End Semester Examination | | | | | |
|---------|-----------------------------------------------------------------|--|--|--|--|--|
| Level 1 | Level 1 Below 40 % of students scoring more than average marks | | | | | |
| Level 2 | Level 2 40-59.99 % of students scored more than average marks | | | | | |
| Level 3 | Level 3 60 % and above students scoring more than average marks | | | | | |
| | Levels of Continuous Internal Assessment | | | | | |
| Level 1 | Level 1 Below 40 % of students scoring more than average marks | | | | | |
| Level 2 | 40-59.99 % of students scoring more than average marks | | | | | |
| Level 3 | 60 % and above students scoring more than average marks | | | | | |

| Average Attainment by Direct Method | Average Attainment by Indirect Method | 70% of Average Attainment by direct method | 30 % of Average Attainment by indirect method | Average | Attainment Level |
|-------------------------------------------|---------------------------------------------|-----------------------------------------------------|-----------------------------------------------------|---------|------------------|
| 3 | 3 | 2.1 | 0.9 | 3 | 5 |

| Program Outcome Level | Target Attainment | |
|--------------------------|----------------------|--|
| Level 1 | 0.5 - 1.0 | |
| Level 2 | 1.0 - 1.5 | |
| Level 3 | 1.5 - 2.0 | |
| Level 4 | 2.0 - 2.5 | |
| Level 5 | 2.5 - 3.0 | |



Department of Food Processing

Under Graduate Program : B.Voc.Food Processing

Attainment of Course Outcomes (Direct Attainment) for Academic Year 2023 - 2024

| Sem | Course Code | Course Title | Total No.of Students | % of Students above 60 % in ESE | Level of Attainment ESE | 60 % Attainment Level in endὒterm exam (I) | % of Students above 60 % in CIA | Level of Attain ment CIA | 40 % Attainment Level in CIA exam (II) | Attain ment of Course (I+II) |
|-----|----------------|--------------------------------------|-------------------------|---------------------------------------------|-------------------------------|--------------------------------------------------------|------------------------------------------|-----------------------------------|----------------------------------------------------|---------------------------------------|
| V | FP-13 T | DAIRY TECHNOLOGY | 41 | 90.24 | 3 | 1.8 | 100 | 3 | 1.2 | 3 |
| | FP-14 T | FOOD QUALITY, LAWS AND REGULATIONS | 41 | 39.02 | 1 | 0.6 | 100 | 3 | 1.2 | 1.8 |
| | FP-15 T | PRINCIPLE OF POST HARVEST TECHNOLOGY | 41 | 87.8 | 3 | 1.8 | 100 | 3 | 1.2 | 3 |
| | FP-5.1 P | PRACTICAL OF DAIRY TECHNOLOGY | 41 | 92.68 | 3 | 1.8 | 100 | 3 | 1.2 | 3 |
| | FP-5.2 P | ENTREPRENEURSHIP DEVELOPMENT | 41 | 100 | 3 | 1.8 | 100 | 3 | 1.2 | 3 |
| | FP-5.3 P | PROJECT | 41 | 100 | 3 | 1.8 | 100 | 3 | 1.2 | 3 |
| VI | FP-16 T | ANIMAL PRODUCT TECHNOLOGY | 41 | 80.49 | 3 | 1.8 | 100 | 3 | 1.2 | 3 |
| | FP-17 T | FOOD, SAFETY, HYGIENE AND SANITATION | 41 | 65.85 | 3 | 1.8 | 100 | 3 | 1.2 | 3 |
| | FP-18 T | PACKAGING TECHNOLOGY | 41 | 63.41 | 3 | 1.8 | 100 | 3 | 1.2 | 3 |
| | FP-6.1 P | ANIMAL PRODUCT TECHNOLOGY | 41 | 90.24 | 3 | 1.8 | 100 | 3 | 1.2 | 3 |
| | FP-6.2 P | PRACTICAL OF PACKAGING TECHNOLOGY | 41 | 97.56 | 3 | 1.8 | 100 | 3 | 1.2 | 3 |
| | FP-6.3 P | INTERNSHIP | 41 | 100 | 3 | 1.8 | 100 | 3 | 1.2 | 3 |
| | | Total | 492 | 1007.29 | 34 | 20.4 | 1200 | 36 | 14.4 | 34.8 |
| | | Average | 41 | 83.94 | 2.83 | 1.7 | 100 | 3 | 1.2 | 2.9 |



Where: ESE: End Semester Examination; CIA: Continuous Internal Assessment,

Website - www.tccollege.org

| | Levels of End Semester Examination | | | | | | |
|---------|-----------------------------------------------------------------|--|--|--|--|--|--|
| Level 1 | Below 40 % of students scoring more than average marks | | | | | | |
| Level 2 | 40-59.99 % of students scored more than average marks | | | | | | |
| Level 3 | Level 3 60 % and above students scoring more than average marks | | | | | | |
| | Levels of Continuous Internal Assessment | | | | | | |
| Level 1 | Below 40 % of students scoring more than average marks | | | | | | |
| Level 2 | 40-59.99 % of students scoring more than average marks | | | | | | |
| Level 3 | 60 % and above students scoring more than average marks | | | | | | |

| Average Attainment by Direct Method | Average Attainment by Indirect Method | 70% of Average Attainment by direct method | 30 % of Average Attainment by indirect method | Average | Attainment Level |
|-------------------------------------------|---------------------------------------------|-----------------------------------------------------|-----------------------------------------------------|---------|------------------|
| 2.9 | 3 | 2.03 | 0.9 | 2.93 | 5 |

| Program Outcome Level | Target Attainment | |
|--------------------------|----------------------|-------|
| Level 1 | 0.5 - 1.0 | |
| Level 2 | 1.0 - 1.5 | (HA |
| Level 3 | 1.5 - 2.0 | NV BI |
| Level 4 | 2.0 - 2.5 | AR |
| Level 5 | 2.5 - 3.0 | 121 |



Department of Food Processing

Post Graduate Program : M.Voc.Food Processing

Attainment of Course Outcomes (Direct Attainment) for Academic Year 2023 - 2024

| Sem | Course Code | Course Title | Total No.of Students | % of Students above 60 % in ESE | Level of Attainment ESE | 60 % Attainment Level in endīterm exam (I) | % of Students above 60 % in CIA | Level of Attain ment CIA | 40 % Attainment Level in CIA exam (II) | Attain ment of Course (I+II) |
|-----|----------------|--------------------------------------------|-------------------------|---------------------------------------------|-------------------------------|--------------------------------------------------------|------------------------------------------|-----------------------------------|----------------------------------------------------|---------------------------------------|
| III | PMFP231A | DAIRY PROCESSING TECHNOLOGY | 20 | 70 | 3 | 1.8 | 100 | 3 | 1.2 | 3 |
| | PMFP232 | POST HARVEST TECHNOLOGY | 20 | 60 | 3 | 1.8 | 100 | 3 | 1.2 | 3 |
| | PMFP233 | FOOD SAFETY AND QUALITY MANAGEMENT | 20 | 85 | 3 | 1.8 | 100 | 3 | 1.2 | 3 |
| | PMFP234 | DAIRY PROCESSING TECHNOLOGY | 20 | 100 | 3 | 1.8 | 100 | 3 | 1.2 | 3 |
| | PMFP235 | POST HARVEST TECHNOLOGY | 20 | 100 | 3 | 1.8 | 100 | 3 | 1.2 | 3 |
| | PMFP236 | STATISTICS AND RESEARCH METHODOLOGY | 20 | 100 | 3 | 1.8 | 100 | 3 | 1.2 | 3 |
| | PMFP237 | INDUSTRIAL TRAINING / DISSERTATION PART-I | 20 | 100 | 3 | 1.2 | NA | NA | NA | 1.2 |
| IV | PMFP241 | SEMINAR BASED ON CASE STUDY | 20 | 90 | 3 | 1.8 | 100 | 3 | 1.2 | 3 |
| | PMFP242 | INDUSTRIAL VISIT | 20 | 90 | 3 | 1.8 | 100 | 3 | 1.2 | 3 |
| | PMFP243 | INDUSTRIAL TRAINING / DISSERTATION PART-II | 20 | 90 | 3 | 1.8 | 100 | 3 | 1.2 | 3 |
| | | Total | 200 | 785 | 27 | 16.2 | 1000 | 30 | 12 | 28.2 |
| | | Average | 20 | 78.5 | 2.7 | 1.62 | 100 | 3 | 1.2 | 2.82 |



Where: ESE: End Semester Examination; CIA: Continuous Internal Assessment,

Website - www.tccollege.org

| | Levels of End Semester Examination | | | | | | |
|---------|-----------------------------------------------------------------|--|--|--|--|--|--|
| Level 1 | Below 40 % of students scoring more than average marks | | | | | | |
| Level 2 | 40-59.99 % of students scored more than average marks | | | | | | |
| Level 3 | Level 3 60 % and above students scoring more than average marks | | | | | | |
| | Levels of Continuous Internal Assessment | | | | | | |
| Level 1 | Below 40 % of students scoring more than average marks | | | | | | |
| Level 2 | 40-59.99 % of students scoring more than average marks | | | | | | |
| Level 3 | 60 % and above students scoring more than average marks | | | | | | |

| Average Attainment by Direct Method | Average Attainment by Indirect Method | 70% of Average Attainment by direct method | 30 % of Average Attainment by indirect method | Average | Attainment Level |
|-------------------------------------------|---------------------------------------------|-----------------------------------------------------|-----------------------------------------------------|---------|------------------|
| 2.82 | 3 | 1.97 | 0.9 | 2.87 | 5 |

| Program Outcome Level | Target Attainment | |
|--------------------------|----------------------|---------|
| Level 1 | 0.5 - 1.0 | |
| Level 2 | 1.0 - 1.5 | CHATURC |
| Level 3 | 1.5 - 2.0 | BARAM |
| Level 4 | 2.0 - 2.5 | 413 10 |
| Level 5 | 2.5 - 3.0 | 3 * PUN |

Department of Journailism

Under Graduate Program : B.Voc.Journailism

Attainment of Course Outcomes (Direct Attainment) for Academic Year 2023 - 2024

| Sem | Course Code | Course Title | Total No.of Students | % of Students above 60 % in ESE | Level of Attainment ESE | 60 % Attainment Level in end⊓term exam (I) | % of Students above 60 % in CIA | Level of Attain ment CIA | 40 % Attainment Level in CIA exam (II) | Attain ment of Course (I+II) |
|-----|----------------|---------------------------------------|-------------------------|---------------------------------------------|-------------------------------|--------------------------------------------------------|------------------------------------------|-----------------------------------|----------------------------------------------------|---------------------------------------|
| ۷ | JR-501 T | INTRODUCTION TO DIGITAL MEDIA | 12 | 41.67 | 2 | 1.2 | 16.67 | 1 | 0.4 | 1.6 |
| | JR-502 T | INTRODUCTION TO MEDIA RESEARCH | 12 | 8.33 | 1 | 0.6 | 83.33 | 3 | 1.2 | 1.8 |
| | JR-503 T | MASS COMMUNICATION THEORY | 12 | 25 | 1 | 0.6 | 16.67 | 1 | 0.4 | 1 |
| | JR-504 P | CONTENT DEVELOPMENT FOR DIGITAL MEDIA | 12 | 83.33 | 3 | 1.8 | 65.45 | 3 | 1.2 | 3 |
| | JR-505 P | VIDEO PRODUCTION PROJECT | 12 | 83.33 | 3 | 1.8 | 66.67 | 3 | 1.2 | 3 |
| | JR-506 P | INDUSTRY INTERNSHIP | 12 | 100 | 3 | 1.8 | NA | NA | NA | 1.8 |
| VI | JR-601 T | BASICS OF ADVERTISING | 12 | 16.67 | 1 | 0.6 | 8.33 | 1 | 0.4 | 1 |
| | JR-602 T | BASICS OF PUBLIC RELATIONS | 12 | 25 | 1 | 0.4 | NA | NA | NA | 0.4 |
| | JR-603 T | MEDIA MANAGEMENT | 12 | 8.33 | 1 | 0.6 | 75 | 3 | 1.2 | 1.8 |
| | JR-604 P | ADVERTISING PRACTICES | 12 | 83.33 | 3 | 1.8 | 41.67 | 2 | 0.8 | 2.6 |
| | JR-605 P | DISSERTATION/IN-DEPTH REPORTING (IDR) | 12 | 83.33 | 3 | 1.8 | 83.33 | 3 | 1.2 | 3 |
| | JR-606 P | INTERNSHIP | 12 | 83.33 | 3 | 1.8 | NA | NA | NA | 1.8 |
| | | Total | 144 | 616.65 | 24 | 14.4 | 416.67 | 18 | 7.2 | 21.6 |
| | | Average | 12 | 51.39 | 2 | 1.2 | 34.72 | 1.5 | 0.6 | 1.8 |



Where: ESE: End Semester Examination; CIA: Continuous Internal Assessment,

Website - www.tccollege.org

| | Levels of End Semester Examination | | | | | | |
|---------|-----------------------------------------------------------------|--|--|--|--|--|--|
| Level 1 | Below 40 % of students scoring more than average marks | | | | | | |
| Level 2 | 40-59.99 % of students scored more than average marks | | | | | | |
| Level 3 | Level 3 60 % and above students scoring more than average marks | | | | | | |
| | Levels of Continuous Internal Assessment | | | | | | |
| Level 1 | Below 40 % of students scoring more than average marks | | | | | | |
| Level 2 | 40-59.99 % of students scoring more than average marks | | | | | | |
| Level 3 | 60 % and above students scoring more than average marks | | | | | | |

| Average Attainment by Direct Method | Average Attainment by Indirect Method | 70% of Average Attainment by direct method | 30 % of Average Attainment by indirect method | Average | Attainment Level |
|-------------------------------------------|---------------------------------------------|-----------------------------------------------------|-----------------------------------------------------|---------|------------------|
| 1.8 | 3 | 1.26 | 0.9 | 2.16 | 4 |

| Program Outcome Level | Target Attainment | |
|--------------------------|----------------------|------|
| Level 1 | 0.5 - 1.0 | |
| Level 2 | 1.0 - 1.5 | CHAT |
| Level 3 | 1.5 - 2.0 | R BA |
| Level 4 | 2.0 - 2.5 | AR |
| Level 5 | 2.5 - 3.0 | 21 |



Department of Journailism

Post Graduate Program : M.Voc.Journailism

Attainment of Course Outcomes (Direct Attainment) for Academic Year 2023 - 2024

| Sem | Course Code | Course Title | Total No.of Students | % of Students above 60 % in ESE | Level of Attainment ESE | 60 % Attainment Level in endīterm exam (I) | % of Students above 60 % in CIA | Level of Attain ment CIA | 40 % Attainment Level in CIA exam (II) | Attain ment of Course (I+II) |
|-----|----------------|---------------------------------------|-------------------------|---------------------------------------------|-------------------------------|--------------------------------------------------------|------------------------------------------|-----------------------------------|----------------------------------------------------|---------------------------------------|
| III | PMMS231B | DIGITAL ADVERTISING AND MARKETING | 12 | 58.33 | 2 | 1.2 | 91.67 | 3 | 1.2 | 2.4 |
| | PMMS232B | NEW MEDIA STUDIES AND DIGITAL CULTURE | 12 | 25 | 1 | 0.6 | 91.67 | 3 | 1.2 | 1.8 |
| | PMMS233B | NEW FRONTIERS OF DIGITAL JOURNALISM | 12 | 16.67 | 1 | 0.6 | 8.33 | 1 | 0.4 | 1 |
| | PMMS234B | GROUP PROJECT | 12 | 58.33 | 2 | 1.2 | 41.67 | 2 | 0.8 | 2 |
| | PMMS235B | AUDIO PRODUCTION | 12 | 83.33 | 3 | 1.8 | 41.67 | 2 | 0.8 | 2.6 |
| | PMMS236B | DIGITAL CONTENT DEVELOPMENT-I | 12 | 75 | 3 | 1.8 | 91.67 | 3 | 1.2 | 3 |
| IV | PMMS241B | INDUSTRIAL INTERNSHIP | 12 | 91.67 | 3 | 1.8 | 100 | 3 | 1.2 | 3 |
| | PMMS242B | STUDY VISITS AND REPORT | 12 | 100 | 3 | 1.8 | 100 | 3 | 1.2 | 3 |
| | PMMS243B | RESEARCH PROJECT / IN-DEPTH REPORTING | 12 | 100 | 3 | 1.8 | 83.33 | 3 | 1.2 | 3 |
| | | Total | 108 | 608.33 | 21 | 12.6 | 650.01 | 23 | 9.2 | 21.8 |
| | | Average | 12 | 67.59 | 2.33 | 1.4 | 72.22 | 2.56 | 1.02 | 2.42 |



Where: ESE: End Semester Examination; CIA: Continuous Internal Assessment,

Website - www.tccollege.org

| | Levels of End Semester Examination |
|---------|---------------------------------------------------------|
| Level 1 | Below 40 % of students scoring more than average marks |
| Level 2 | 40-59.99 % of students scored more than average marks |
| Level 3 | 60 % and above students scoring more than average marks |
| | Levels of Continuous Internal Assessment |
| Level 1 | Below 40 % of students scoring more than average marks |
| Level 2 | 40-59.99 % of students scoring more than average marks |
| Level 3 | 60 % and above students scoring more than average marks |

| Average Attainment by Direct Method | Average Attainment by Indirect Method | 70% of Average Attainment by direct method | 30 % of Average Attainment by indirect method | Average | Attainment Level |
|-------------------------------------------|---------------------------------------------|-----------------------------------------------------|-----------------------------------------------------|---------|------------------|
| 2.42 | 3 | 1.69 | 0.9 | 2.59 | 5 |

| Program Outcome Level | Target Attainment | |
|--------------------------|----------------------|---------|
| Level 1 | 0.5 - 1.0 | |
| Level 2 | 1.0 - 1.5 | CHATURC |
| Level 3 | 1.5 - 2.0 | BARAM |
| Level 4 | 2.0 - 2.5 | 413 10 |
| Level 5 | 2.5 - 3.0 | 3 * PUN |

0



Anekant Education Society's Tuljaram Chaturchand College of Arts,Science & Commerce,Baramati (Autonomous)

Course and Program Outcome Attainment

Department of Computer Science

Under Graduate Program : B.Sc.Computer Science

Attainment of Course Outcomes (Direct Attainment) for Academic Year 2023 - 2024

| Sem | Course Code | Course Title | Total No.of Students | % of Students above 60 % in ESE | Level of Attainment ESE | 60 % Attainment Level in endïterm exam (I) | % of Students above 60 % in CIA | Level of Attain ment CIA | 40 % Attainment Level in CIA exam (II) | Attain ment of Course (I+II) |
|-----|----------------|-------------------------------------------------------------|-------------------------|---------------------------------------------|-------------------------------|--------------------------------------------------------|------------------------------------------|-----------------------------------|----------------------------------------------------|---------------------------------------|
| V | CSCO3501 | SYSTEM PROGRAMMING & OPERATING SYSTEM | 117 | 21.37 | 1 | 0.6 | 68.38 | 3 | 1.2 | 1.8 |
| | CSCO3502 | THEORETICAL COMPUTER SCIENCE | 117 | 12.82 | 1 | 0.6 | 63.25 | 3 | 1.2 | 1.8 |
| | CSCO3503 | COMPUTER NETWORKS - I | 117 | 21.37 | 1 | 0.6 | 100 | 3 | 1.2 | 1.8 |
| | CSCO3504 | WEB DEVELOPMENT – I | 117 | 17.09 | 1 | 0.6 | 79.49 | 3 | 1.2 | 1.8 |
| | CSCO3505 | ADVANCED PROGRAMMING IN JAVA | 117 | 5.98 | 1 | 0.6 | 66.67 | 3 | 1.2 | 1.8 |
| | CSCO3506 | OBJECT ORIENTED SOFTWARE ENGINEERING | 117 | 52.14 | 2 | 1.2 | 64.96 | 3 | 1.2 | 2.4 |
| | CSCO3507 | LAB COURSE I: BASED ON CSCO3501 | 117 | 52.14 | 2 | 1.2 | 86.32 | 3 | 1.2 | 2.4 |
| | CSCO3508 | LAB COURSE II: BASED ON CSCO3505 | 117 | 41.88 | 2 | 1.2 | 100 | 3 | 1.2 | 2.4 |
| | CSCO3509 | LAB COURSE III: BASED ON CSCO3504 | 117 | 63.25 | 3 | 1.8 | 72.65 | 3 | 1.2 | 3 |
| VI | CSCO3601 | ADVANCED OPERATING SYSTEM | 117 | 28.21 | 1 | 0.6 | 80.34 | 3 | 1.2 | 1.8 |
| | CSCO3602 | COMPILER CONSTRUCTION | 117 | 33.33 | 1 | 0.6 | 83.76 | 3 | 1.2 | 1.8 |
| | CSCO3603 | COMPUTER NETWORKS - II | 117 | 54.7 | 2 | 1.2 | 96.58 | 3 | 1.2 | 2.4 |
| | CSCO3604 | WEB DEVELOPMENT-II | 117 | 52.14 | 2 | 1.2 | 72.65 | 3 | 1.2 | 2.4 |
| | CSCO3605 | ADVANCED JAVA TECHNOLOGIES – FRAMEWORKS | 117 | 11.11 | 1 | 0.6 | 99.15 | 3 | 1.2 | 1.8 |
| | CSCO3606 | SOFTWARE METRICS & PROJECT MANAGEMENT | 117 | 52.99 | 2 | 1.2 | 91.45 | 3 | 1.2 | 2.4 |
| | CSCO3607 | LAB COURSE I: BASED ON CSCO3601 | 117 | 56.41 | 2 | 1.2 | 89.74 | 3 | 1.2 | 2.4 |
| | CSCO3608 | LAB COURSE II: BASED ON CSCO3605 & MINI PROJECT USING JAVA | 117 | 37.61 | 1 | 0.6 | 62.39 | 3 | 1.2 | 1.8 |
| | CSCO3609 | LAB COURSE III: BASED ON CSCO3604 & MINI PROJECT USING PHP. | 117 | 81.2 | 3 | 1.8 | 84.62 | 3 | 1.2 | 3 |
| | | | | | | | | | | |

| | Total | 2106 | 695.74 | 29 | 17.4 | 1462.4 | 54 | 21.6 | 39 |
|--|---------|------|--------|------|------|--------|----|------|------|
| | Average | 117 | 38.65 | 1.61 | 0.97 | 81.24 | 3 | 1.2 | 2.17 |



Where: ESE: End Semester Examination; CIA: Continuous Internal Assessment,



| | Levels of End Semester Examination |
|---------|---------------------------------------------------------|
| Level 1 | Below 40 % of students scoring more than average marks |
| Level 2 | 40-59.99 % of students scored more than average marks |
| Level 3 | 60 % and above students scoring more than average marks |
| | Levels of Continuous Internal Assessment |
| Level 1 | Below 40 % of students scoring more than average marks |
| Level 2 | 40-59.99 % of students scoring more than average marks |
| Level 3 | 60 % and above students scoring more than average marks |

| Average Attainment by Direct Method | Average Attainment by Indirect Method | 70% of Average Attainment by direct method | 30 % of Average Attainment by indirect method | Average | Attainment Level |
|-------------------------------------------|---------------------------------------------|-----------------------------------------------------|-----------------------------------------------------|---------|------------------|
| 2.17 | 3 | 1.52 | 0.9 | 2.42 | 4 |

| Program Outcome Level | Target Attainment | |
|--------------------------|----------------------|----------|
| Level 1 | 0.5 - 1.0 | |
| Level 2 | 1.0 - 1.5 | CHATURCA |
| Level 3 | 1.5 - 2.0 | BARAMA |
| Level 4 | 2.0 - 2.5 | 413 10 |
| Level 5 | 2.5 - 3.0 | 2 * PUN |

Department of Computer Science

Post Graduate Program : M.Sc.Computer Science

Attainment of Course Outcomes (Direct Attainment) for Academic Year 2023 - 2024

| Sem | Course Code | Course Title | Total No.of Students | % of Students above 60 % in ESE | Level of Attainment ESE | | % of Students above 60 % in CIA | | 40 % Attainment Level in CIA exam (II) | Attain ment of Course (I+II) |
|-----|----------------|--------------------------------------------------|-------------------------|---------------------------------------------|-------------------------------|------|------------------------------------------|----|----------------------------------------------------|---------------------------------------|
| | PSCS231 | SOFTWARE ARCHITECTURE AND DESIGN PATTERN | 33 | 9.09 | 1 | 0.6 | 100 | 3 | 1.2 | 1.8 |
| | PSCS232 | SOFT COMPUTING | 33 | 72.73 | 3 | 1.8 | 72.73 | 3 | 1.2 | 3 |
| | PSCS233 | DATA SCIENCE AND ANALYTICS | 33 | 69.7 | 3 | 1.8 | 87.88 | 3 | 1.2 | 3 |
| | PSCS234 | WEB SERVICES ARCHITECCTURE USING . NET FRAMEWORK | 33 | 33.33 | 1 | 0.6 | 96.97 | 3 | 1.2 | 1.8 |
| | PSCS235A | EMERGING TECHNOLOGIES PYTHON PROGRAMMING | 33 | 12.12 | 1 | 0.6 | 93.94 | 3 | 1.2 | 1.8 |
| | PSCS236 | LAB COURSE ON PSCS233, 234 AND PSCS235A | 33 | 75.76 | 3 | 1.8 | 93.94 | 3 | 1.2 | 3 |
| | PSCS237 | PROJECT | 33 | 100 | 3 | 1.8 | 78.79 | 3 | 1.2 | 3 |
| IV | PSCS241 | INDUSTRIAL TRAINING / INSTITUTIONAL PROJECT(IT) | 33 | 100 | 3 | 1.8 | 100 | 3 | 1.2 | 3 |
| | | Total | 264 | 472.73 | 18 | 10.8 | 724.25 | 24 | 9.6 | 20.4 |
| | | Average | 33 | 59.09 | 2.25 | 1.35 | 90.53 | 3 | 1.2 | 2.55 |



Where: ESE: End Semester Examination; CIA: Continuous Internal Assessment,

| | Levels of End Semester Examination |
|---------|---------------------------------------------------------|
| Level 1 | Below 40 % of students scoring more than average marks |
| Level 2 | 40-59.99 % of students scored more than average marks |
| Level 3 | 60 % and above students scoring more than average marks |
| | Levels of Continuous Internal Assessment |
| Level 1 | Below 40 % of students scoring more than average marks |
| Level 2 | 40-59.99 % of students scoring more than average marks |
| Level 3 | 60 % and above students scoring more than average marks |

| Average Attainment by Direct Method | Average Attainment by Indirect Method | 70% of Average Attainment by direct method | 30 % of Average Attainment by indirect method | Average | Attainment Level |
|-------------------------------------------|---------------------------------------------|-----------------------------------------------------|-----------------------------------------------------|---------|------------------|
| 2.55 | 3 | 1.78 | 0.9 | 2.68 | 5 |

| Program Outcome Level | Target Attainment | |
|--------------------------|----------------------|---------|
| Level 1 | 0.5 - 1.0 | |
| Level 2 | 1.0 - 1.5 | CHATURC |
| Level 3 | 1.5 - 2.0 | BARAM |
| Level 4 | 2.0 - 2.5 | 413 10 |
| Level 5 | 2.5 - 3.0 | 3 * PUN |

0

Anekant Education Society's



Tuljaram Chaturchand College of Arts, Science & Commerce, Baramati (Autonomous)

Course and Program Outcome Attainment

Department of Statistics

Under Graduate Program : B.Sc.Statistics

Attainment of Course Outcomes (Direct Attainment) for Academic Year 2023 - 2024

| Sem | Course Code | Course Title | Total No.of Students | % of Students above 60 % in ESE | Level of Attainment ESE | 60 % Attainment Level in end∎term exam (I) | % of Students above 60 % in CIA | Level of Attain ment CIA | 40 % Attainment Level in CIA exam (II) | Attain ment of Course (I+II) |
|-----|----------------|---------------------------------------------|-------------------------|---------------------------------------------|-------------------------------|--------------------------------------------------------|------------------------------------------|-----------------------------------|----------------------------------------------------|---------------------------------------|
| V | STAT3501 | DISTRIBUTION THEORY | 29 | 93.1 | 3 | 1.8 | 82.76 | 3 | 1.2 | 3 |
| | STAT3502 | STATISTICAL INFERENCE- I | 29 | 86.21 | 3 | 1.8 | 100 | 3 | 1.2 | 3 |
| | STAT3503 | SAMPLING METHODS | 29 | 55.17 | 2 | 1.2 | 100 | 3 | 1.2 | 2.4 |
| | STAT3504 | DESIGN OF EXPERIMENTS | 29 | 51.72 | 2 | 1.2 | 89.66 | 3 | 1.2 | 2.4 |
| | STAT3505 | C- PROGRAMMING | 29 | 37.93 | 1 | 0.6 | 89.66 | 3 | 1.2 | 1.8 |
| | STAT3506(A) | INTRODUCTION TO STOCHASTIC PROCESSES | 29 | 27.59 | 1 | 0.6 | 75.86 | 3 | 1.2 | 1.8 |
| | STAT3507 | STATISTICS PRACTICAL- V | 29 | 24.14 | 1 | 0.6 | 100 | 3 | 1.2 | 1.8 |
| | STAT3508 | STATISTICS PRACTICAL- VI | 29 | 79.31 | 3 | 1.8 | 100 | 3 | 1.2 | 3 |
| | STAT3509 | STATISTICS PRACTICAL- VII | 29 | 75.86 | 3 | 1.8 | 100 | 3 | 1.2 | 3 |
| VI | STAT3601 | INTRODUCTION TO REGRESSION ANALYSIS | 29 | 34.48 | 1 | 0.6 | 96.55 | 3 | 1.2 | 1.8 |
| | STAT3602 | STATISTICAL INFERENCE- II | 29 | 58.62 | 2 | 1.2 | 55.17 | 2 | 0.8 | 2 |
| | STAT3603 | STATISTICAL QUALITY CONTROL AND RELIABILITY | 29 | 34.48 | 1 | 0.6 | 100 | 3 | 1.2 | 1.8 |
| | STAT3604 | OPERATIONS RESEARCH | 29 | 44.83 | 2 | 1.2 | 82.76 | 3 | 1.2 | 2.4 |
| | STAT3605 | STATISTICAL COMPUTING USING R- SOFTWARE | 29 | 48.28 | 2 | 1.2 | 100 | 3 | 1.2 | 2.4 |
| | STAT3606(B) | ACTURIAL STATISTICS | 29 | 37.93 | 1 | 0.6 | 79.31 | 3 | 1.2 | 1.8 |
| | STAT3607 | STATISTICS PRACTICAL- VIII | 29 | 65.52 | 3 | 1.8 | 100 | 3 | 1.2 | 3 |
| | STAT3608 | STATISTICS PRACTICAL- IX | 29 | 89.66 | 3 | 1.8 | 100 | 3 | 1.2 | 3 |
| | STAT3609 | PROJECT | 29 | 100 | 3 | 1.8 | 100 | 3 | 1.2 | 3 |
| | | | | | | | | | | |

| Total | 522 | 1044.83 | 37 | 22.2 | 1651.73 | 53 | 21.2 | 43.4 |
|---------|-----|---------|------|------|---------|------|------|------|
| Average | 29 | 58.05 | 2.06 | 1.23 | 91.76 | 2.94 | 1.18 | 2.41 |



Where: ESE: End Semester Examination; CIA: Continuous Internal Assessment,



| | Levels of End Semester Examination | | | | |
|---------|-----------------------------------------------------------------|--|--|--|--|
| Level 1 | Below 40 % of students scoring more than average marks | | | | |
| Level 2 | Level 2 40-59.99 % of students scored more than average marks | | | | |
| Level 3 | Level 3 60 % and above students scoring more than average marks | | | | |
| | Levels of Continuous Internal Assessment | | | | |
| Level 1 | Below 40 % of students scoring more than average marks | | | | |
| Level 2 | Level 2 40-59.99 % of students scoring more than average marks | | | | |
| Level 3 | 60 % and above students scoring more than average marks | | | | |

| Average Attainment by Direct Method | Average Attainment by Indirect Method | 70% of Average Attainment by direct method | 30 % of Average Attainment by indirect method | Average | Attainment Level |
|-------------------------------------------|---------------------------------------------|-----------------------------------------------------|-----------------------------------------------------|---------|------------------|
| 2.41 | 3 | 1.69 | 0.9 | 2.59 | 5 |

| Program Outcome Level | Target Attainment | |
|--------------------------|----------------------|---------|
| Level 1 | 0.5 - 1.0 | |
| Level 2 | 1.0 - 1.5 | CHATURC |
| Level 3 | 1.5 - 2.0 | BARAM |
| Level 4 | 2.0 - 2.5 | 413 10 |
| Level 5 | 2.5 - 3.0 | 3 * PUN |

Department of Statistics

Post Graduate Program : M.Sc.Statistics

Attainment of Course Outcomes (Direct Attainment) for Academic Year 2023 - 2024

| Sem | Course Code | Course Title | Total No.of Students | % of Students above 60 % in ESE | Level of Attainment ESE | 60 % Attainment Level in end⊪term exam (I) | % of Students above 60 % in CIA | Level of Attain ment CIA | 40 % Attainment Level in CIA exam (II) | Attain ment of Course (I+II) |
|-----|----------------|------------------------------------|-------------------------|---------------------------------------------|-------------------------------|--------------------------------------------------------|------------------------------------------|-----------------------------------|----------------------------------------------------|---------------------------------------|
| III | PSST231 | ASYMPTOTIC INFERENCE | 42 | 9.52 | 1 | 0.6 | 59.52 | 2 | 0.8 | 1.4 |
| | PSST232 | DESIGN AND ANALYSIS OF EXPERIMENTS | 42 | 38.1 | 1 | 0.6 | 88.1 | 3 | 1.2 | 1.8 |
| | PSST233 | TIME SERIES ANALYSIS | 42 | 7.14 | 1 | 0.6 | 80.95 | 3 | 1.2 | 1.8 |
| | PSST234A | DATA MINING | 42 | 42.86 | 2 | 1.2 | 78.57 | 3 | 1.2 | 2.4 |
| | PSST235 | PRACTICAL PAPER-V | 42 | 88.1 | 3 | 1.8 | 100 | 3 | 1.2 | 3 |
| | PSST236 | PRACTICAL PAPER-VI | 42 | 95.24 | 3 | 1.8 | 100 | 3 | 1.2 | 3 |
| IV | PSST241 | STOCHASTIC PROCESSES | 42 | 85.71 | 3 | 1.8 | 83.33 | 3 | 1.2 | 3 |
| | PSST242 | STATISTICAL PROCESS CONTROL | 42 | 69.05 | 3 | 1.8 | 97.62 | 3 | 1.2 | 3 |
| | PSST243 | SURVIVAL ANALYSIS | 42 | 33.33 | 1 | 0.6 | 95.24 | 3 | 1.2 | 1.8 |
| | PSST244A | ACTUARIAL STATISTICS | 42 | 73.81 | 3 | 1.8 | 97.62 | 3 | 1.2 | 3 |
| | PSST245 | PRACTICAL PAPER-VII | 42 | 71.43 | 3 | 1.8 | 97.62 | 3 | 1.2 | 3 |
| | PSST246 | PROJECT | 42 | 100 | 3 | 1.8 | 100 | 3 | 1.2 | 3 |
| | | Total | 504 | 714.29 | 27 | 16.2 | 078.57 | 35 | 14 | 30.2 |
| | | Average | 42 | 59.52 | 2.25 | 1.35 | 89.88 | 2.92 | 1.17 | 2.52 |



Where: ESE: End Semester Examination; CIA: Continuous Internal Assessment,

Website - www.tccollege.org

| | Levels of End Semester Examination | | | | |
|---------|-----------------------------------------------------------------|--|--|--|--|
| Level 1 | Below 40 % of students scoring more than average marks | | | | |
| Level 2 | Level 2 40-59.99 % of students scored more than average marks | | | | |
| Level 3 | Level 3 60 % and above students scoring more than average marks | | | | |
| | Levels of Continuous Internal Assessment | | | | |
| Level 1 | Below 40 % of students scoring more than average marks | | | | |
| Level 2 | Level 2 40-59.99 % of students scoring more than average marks | | | | |
| Level 3 | 60 % and above students scoring more than average marks | | | | |

| Average Attainment by Direct Method | Average Attainment by Indirect Method | 70% of Average Attainment by direct method | 30 % of Average Attainment by indirect method | Average | Attainment Level |
|-------------------------------------------|---------------------------------------------|-----------------------------------------------------|-----------------------------------------------------|---------|------------------|
| 2.52 | 3 | 1.76 | 0.9 | 2.66 | 5 |

| Program Outcome Level | Target Attainment | |
|--------------------------|----------------------|------|
| Level 1 | 0.5 - 1.0 | |
| Level 2 | 1.0 - 1.5 | HA |
| Level 3 | 1.5 - 2.0 | NV B |
| Level 4 | 2.0 - 2.5 | AR |
| Level 5 | 2.5 - 3.0 | |



Anekant Education Society's

Tuljaram Chaturchand College of Arts, Science & Commerce, Baramati (Autonomous)


Course and Program Outcome Attainment

Department of Zoology

Under Graduate Program : B.Sc.Zoology

Attainment of Course Outcomes (Direct Attainment) for Academic Year 2023 - 2024

| Sem | Course Code | Course Title | Total No.of Students | % of Students above 60 % in ESE | Level of Attainment ESE | 60 % Attainment Level in endīterm exam (I) | % of Students above 60 % in CIA | Level of Attain ment CIA | 40 % Attainment Level in CIA exam (II) | Attain ment of Course (I+II) |
|-----|----------------|--------------------------------------|-------------------------|---------------------------------------------|-------------------------------|--------------------------------------------------------|------------------------------------------|-----------------------------------|----------------------------------------------------|---------------------------------------|
| V | ZOO3501 | ANIMAL SYSTEMATICS & DIVERSITY-V | 38 | 68.42 | 3 | 1.8 | 86.84 | 3 | 1.2 | 3 |
| | ZOO3502 | MAMMALIAN HISTOLOGY | 38 | 28.95 | 1 | 0.6 | 84.21 | 3 | 1.2 | 1.8 |
| | ZOO3503 | BIOCHEMISTRY | 38 | 28.95 | 1 | 0.6 | 81.58 | 3 | 1.2 | 1.8 |
| | ZOO3504 | ENVIRONMENTAL BIOLOGY & TOXICOLOGY | 38 | 42.11 | 2 | 1.2 | 78.95 | 3 | 1.2 | 2.4 |
| | ZOO3505 | PARASITOLOGY | 38 | 63.16 | 3 | 1.8 | 94.74 | 3 | 1.2 | 3 |
| | ZOO3506 | CELL BIOLOGY | 38 | 26.32 | 1 | 0.6 | 81.58 | 3 | 1.2 | 1.8 |
| | ZOO3507 | ZOOLOGY PRACTICAL-V | 38 | 65.79 | 3 | 1.8 | 100 | 3 | 1.2 | 3 |
| | ZOO3508 | ZOOLOGY PRACTICAL-VI | 38 | 68.42 | 3 | 1.8 | 92.11 | 3 | 1.2 | 3 |
| | ZOO3509 | ZOOLOGY PRACTICAL-VII | 38 | 73.68 | 3 | 1.8 | 97.37 | 3 | 1.2 | 3 |
| VI | ZOO3601 | BIOLOGICAL TECHNIQUES | 38 | 39.47 | 1 | 0.6 | 97.37 | 3 | 1.2 | 1.8 |
| | ZOO3602 | MAMMALIAN PHYSIOLOGY & ENDOCRINOLOGY | 38 | 31.58 | 1 | 0.6 | 65.79 | 3 | 1.2 | 1.8 |
| | ZOO3603 | GENETICS & MOLECULAR BIOLOGY | 38 | 39.47 | 1 | 0.6 | 81.58 | 3 | 1.2 | 1.8 |
| | ZOO3604 | ORGANIC EVOLUTION | 38 | 42.11 | 2 | 1.2 | 94.74 | 3 | 1.2 | 2.4 |
| | ZOO3605 | GENERAL EMBRYOLOGY | 38 | 55.26 | 2 | 1.2 | 86.84 | 3 | 1.2 | 2.4 |
| | ZOO3606 | MEDICAL ENTOMOLOGY | 38 | 68.42 | 3 | 1.8 | 92.11 | 3 | 1.2 | 3 |
| | ZOO3607 | ZOOLOGY PRACTICAL-VIII | 38 | 78.95 | 3 | 1.8 | 81.58 | 3 | 1.2 | 3 |
| | ZOO3608 | ZOOLOGY PRACTICAL-IX | 38 | 71.05 | 3 | 1.8 | 84.21 | 3 | 1.2 | 3 |
| | ZOO3609 | PROJECT | 38 | 97.37 | 3 | 1.8 | 92.11 | 3 | 1.2 | 3 |
| | | | | | | | | | | |



| Total | 684 | 989.48 | 39 | 23.4 | 1573.71 | 54 | 21.6 | 45 |
|---------|-----|--------|------|------|---------|----|------|-----|
| Average | 38 | 54.97 | 2.17 | 1.3 | 87.43 | 3 | 1.2 | 2.5 |



Where: ESE: End Semester Examination; CIA: Continuous Internal Assessment,



| | Levels of End Semester Examination | | | | |
|---------|-----------------------------------------------------------------|--|--|--|--|
| Level 1 | Below 40 % of students scoring more than average marks | | | | |
| Level 2 | Level 2 40-59.99 % of students scored more than average marks | | | | |
| Level 3 | Level 3 60 % and above students scoring more than average marks | | | | |
| | Levels of Continuous Internal Assessment | | | | |
| Level 1 | Below 40 % of students scoring more than average marks | | | | |
| Level 2 | Level 2 40-59.99 % of students scoring more than average marks | | | | |
| Level 3 | 60 % and above students scoring more than average marks | | | | |

| Average Attainment by Direct Method | Average Attainment by Indirect Method | 70% of Average Attainment by direct method | 30 % of Average Attainment by indirect method | Average | Attainment Level |
|-------------------------------------------|---------------------------------------------|-----------------------------------------------------|-----------------------------------------------------|---------|------------------|
| 2.5 | 3 | 1.75 | 0.9 | 2.65 | 5 |

| Program Outcome Level | Target Attainment | |
|--------------------------|----------------------|------|
| Level 1 | 0.5 - 1.0 | |
| Level 2 | 1.0 - 1.5 | (HA |
| Level 3 | 1.5 - 2.0 | NV B |
| Level 4 | 2.0 - 2.5 | AR |
| Level 5 | 2.5 - 3.0 | |



Department of Zoology

Post Graduate Program : M.Sc.Zoology

Attainment of Course Outcomes (Direct Attainment) for Academic Year 2023 - 2024

| Sem | Course Code | Course Title | Total No.of Students | % of Students above 60 % in ESE | Level of Attainment ESE | 60 % Attainment Level in endīterm exam (I) | % of Students above 60 % in CIA | Level of Attain ment CIA | 40 % Attainment Level in CIA exam (II) | Attain ment of Course (I+II) |
|-----|----------------|--------------------------------------------------------------------|-------------------------|---------------------------------------------|-------------------------------|--------------------------------------------------------|------------------------------------------|-----------------------------------|----------------------------------------------------|---------------------------------------|
| III | PSZO231B | ANIMAL PHYSIOLOGY-I | 15 | 60 | 3 | 1.8 | 93.33 | 3 | 1.2 | 3 |
| | PSZO232 | PHYSIOLOGY, BIOCHEMISTRY AND ECOLOGY OF INSECTS | 15 | 73.33 | 3 | 1.8 | 93.33 | 3 | 1.2 | 3 |
| | PSZO233 | REPRODUCTIVE PHYSIOLOGY, HISTOLOGY AND HIS TO CHEMISTRY OF MAMMALS | 15 | 80 | 3 | 1.8 | 93.33 | 3 | 1.2 | 3 |
| | PSZO234 | ECONOMIC ZOOLOGY | 15 | 86.67 | 3 | 1.8 | 93.33 | 3 | 1.2 | 3 |
| | PSZO235B | PRACTICAL CORRESPONDING TO PSZO231B, PSZO232 | 15 | 93.33 | 3 | 1.8 | 100 | 3 | 1.2 | 3 |
| | PSZO236 | PRACTICAL CORRESPONDING TO PSZO233, PSZO234 | 15 | 93.33 | 3 | 1.8 | 100 | 3 | 1.2 | 3 |
| IV | PSZO241B | ANIMAL PHYSIOLOGY-II | 15 | 80 | 3 | 1.8 | 93.33 | 3 | 1.2 | 3 |
| | PSZO242 | IMMUNOLOGY AND PARASITOLOGY | 15 | 86.67 | 3 | 1.8 | 93.33 | 3 | 1.2 | 3 |
| | PSZO243 | PEST CONTROL AND TOXICOLOGY | 15 | 86.67 | 3 | 1.8 | 86.67 | 3 | 1.2 | 3 |
| | PSZO244 | ENVIORNMENTAL BIOLOGY AND ANIMAL SYSTEMATICS AND DIVERSITY | 15 | 80 | 3 | 1.8 | 93.33 | 3 | 1.2 | 3 |
| | PSZO245B | PRACTICAL CORRESPONDING TO PSZO241B, PSZO242, PSZO243 AND PSZO244 | 15 | 93.33 | 3 | 1.8 | 100 | 3 | 1.2 | 3 |
| | PSZO246 | RESEARCH PROJECT | 15 | 86.67 | 3 | 1.8 | 86.67 | 3 | 1.2 | 3 |
| | | Total | 180 | 1000 | 36 | 21.6 | 126.65 | 36 | 14.4 | 36 |
| | | Average | 15 | 83.33 | 3 | 1.8 | 93.89 | 3 | 1.2 | 3 |



Where: ESE: End Semester Examination; CIA: Continuous Internal Assessment,

| | Levels of End Semester Examination | | | | |
|---------|-----------------------------------------------------------------|--|--|--|--|
| Level 1 | Below 40 % of students scoring more than average marks | | | | |
| Level 2 | 40-59.99 % of students scored more than average marks | | | | |
| Level 3 | Level 3 60 % and above students scoring more than average marks | | | | |
| | Levels of Continuous Internal Assessment | | | | |
| Level 1 | Below 40 % of students scoring more than average marks | | | | |
| Level 2 | 40-59.99 % of students scoring more than average marks | | | | |
| Level 3 | 60 % and above students scoring more than average marks | | | | |

| Average Attainment by Direct Method | Average Attainment by Indirect Method | 70% of Average Attainment by direct method | 30 % of Average Attainment by indirect method | Average | Attainment Level |
|-------------------------------------------|---------------------------------------------|-----------------------------------------------------|-----------------------------------------------------|---------|------------------|
| 3 | 3 | 2.1 | 0.9 | 3 | 5 |

| Program Outcome Level | Target Attainment | |
|--------------------------|----------------------|--|
| Level 1 | 0.5 - 1.0 | |
| Level 2 | 1.0 - 1.5 | |
| Level 3 | 1.5 - 2.0 | |
| Level 4 | 2.0 - 2.5 | |
| Level 5 | 2.5 - 3.0 | |



Department of Botany

Under Graduate Program : B.Sc.Botany

Attainment of Course Outcomes (Direct Attainment) for Academic Year 2023 - 2024

| Sem | Course Code | Course Title | Total No.of Students | % of Students above 60 % in ESE | Level of Attainment ESE | 60 % Attainment Level in endîterm exam (I) | % of Students above 60 % in CIA | Level of Attain ment CIA | 40 % Attainment Level in CIA exam (II) | Attain ment of Course (I+II) |
|-----|----------------|---------------------------------------------------------------|-------------------------|---------------------------------------------|-------------------------------|--------------------------------------------------------|------------------------------------------|-----------------------------------|----------------------------------------------------|---------------------------------------|
| V | BOT3501 | CRYPTOGAMIC BOTANY (ALGAE, FUNGI, BRYOPHYTES & PTERIDOPHYTES) | 8 | 12.5 | 1 | 0.6 | 37.5 | 1 | 0.4 | 1 |
| | BOT3502 | SPERMATOPHYTA AND PALAEOBOTANY | 8 | 12.5 | 1 | 0.6 | 100 | 3 | 1.2 | 1.8 |
| | BOT3503 | CELL AND MOLECULAR BIOLOGY | 8 | 37.5 | 1 | 0.6 | 37.5 | 1 | 0.4 | 1 |
| | BOT3504 | INDUSTRIAL BOTANY | 8 | 12.5 | 1 | 0.6 | 62.5 | 3 | 1.2 | 1.8 |
| | BOT3505 | BIOSTATISTICS | 8 | 12.5 | 1 | 0.6 | 75 | 3 | 1.2 | 1.8 |
| | BOT3506 | RESEARCH METHODOLOGY | 8 | 12.5 | 1 | 0.6 | 62.5 | 3 | 1.2 | 1.8 |
| | BOT3507 | BOTANY PRACTICAL - I | 8 | 12.5 | 1 | 0.6 | 37.5 | 1 | 0.4 | 1 |
| | BOT3508 | BOTANY PRACTICAL - II | 8 | 37.5 | 1 | 0.6 | 25 | 1 | 0.4 | 1 |
| | BOT3509 | BOTANY PRACTICAL - III | 8 | 75 | 3 | 1.8 | 62.5 | 3 | 1.2 | 3 |
| VI | BOT3601 | PLANT PHYSIOLOGY AND BIOCHEMISTRY | 8 | 25 | 1 | 0.6 | 100 | 3 | 1.2 | 1.8 |
| | BOT3602 | PLANT BIOTECHNOLOGY | 8 | 12.5 | 1 | 0.6 | 100 | 3 | 1.2 | 1.8 |
| | BOT3603 | GENETICS AND PLANT BREEDING | 8 | 12.5 | 1 | 0.6 | 37.5 | 1 | 0.4 | 1 |
| | BOT3604 | PLANT PATHOLOGY | 8 | 25 | 1 | 0.6 | 87.5 | 3 | 1.2 | 1.8 |
| | BOT3605 | PHARMACOGNOSY | 8 | 25 | 1 | 0.6 | 100 | 3 | 1.2 | 1.8 |
| | BOT3606 | BOTANICAL TECHNIQUES | 8 | 12.5 | 1 | 0.6 | 75 | 3 | 1.2 | 1.8 |
| | BOT3607 | BOTANY PRACTICAL - I | 8 | 75 | 3 | 1.8 | 100 | 3 | 1.2 | 3 |
| | BOT3608 | BOTANY PRACTICAL - II | 8 | 62.5 | 3 | 1.8 | 25 | 1 | 0.4 | 2.2 |
| | BOT3609 | PROJECT | 8 | 100 | 3 | 1.8 | 75 | 3 | 1.2 | 3 |
| | | | | | | | | | | |

| | Total | 144 | 575 | 26 | 15.6 | 1200 | 42 | 16.8 | 32.4 |
|--|---------|-----|-------|------|------|-------|------|------|------|
| | Average | 8 | 31.94 | 1.44 | 0.87 | 66.67 | 2.33 | 0.93 | 1.8 |



Where: ESE: End Semester Examination; CIA: Continuous Internal Assessment,

| | Levels of End Semester Examination |
|---------|---------------------------------------------------------|
| Level 1 | Below 40 % of students scoring more than average marks |
| Level 2 | 40-59.99 % of students scored more than average marks |
| Level 3 | 60 % and above students scoring more than average marks |
| | Levels of Continuous Internal Assessment |
| Level 1 | Below 40 % of students scoring more than average marks |
| Level 2 | 40-59.99 % of students scoring more than average marks |
| Level 3 | 60 % and above students scoring more than average marks |

| Average Attainment by Direct Method | Average Attainment by Indirect Method | 70% of Average Attainment by direct method | 30 % of Average Attainment by indirect method | Average | Attainment Level |
|-------------------------------------------|---------------------------------------------|-----------------------------------------------------|-----------------------------------------------------|---------|------------------|
| 1.8 | 3 | 1.26 | 0.9 | 2.16 | 4 |

| Program Outcome Level | Target Attainment | |
|--------------------------|----------------------|------|
| Level 1 | 0.5 - 1.0 | |
| Level 2 | 1.0 - 1.5 | CHAT |
| Level 3 | 1.5 - 2.0 | R BA |
| Level 4 | 2.0 - 2.5 | AR |
| Level 5 | 2.5 - 3.0 | 21 |



Anekant Education Society's Tuljaram Chaturchand College of Arts, Science & Commerce, Baramati (Autonomous)

Course and Program Outcome Attainment

Department of Botany

Post Graduate Program : M.Sc.Botany

Attainment of Course Outcomes (Direct Attainment) for Academic Year 2023 - 2024

| Sem | Course Code | Course Title | Total No.of Students | % of Students above 60 % in ESE | Level of Attainment ESE | 60 % Attainment Level in endīterm exam (I) | % of Students above 60 % in CIA | Level of Attain ment CIA | 40 % Attainment Level in CIA exam (II) | Attain ment of Course (I+II) |
|-----|----------------|--------------------------------------------------------------|-------------------------|---------------------------------------------|-------------------------------|--------------------------------------------------------|------------------------------------------|-----------------------------------|----------------------------------------------------|---------------------------------------|
| | PSBT231 | ANGIOSPERS AND EVOLUTION | 21 | 76.19 | 3 | 1.8 | 100 | 3 | 1.2 | 3 |
| | PSBT232 | DEVELOPMENTAL BOTANY | 21 | 76.19 | 3 | 1.8 | 100 | 3 | 1.2 | 3 |
| | PSBT233 | COMPUTATIONAL BOTANY | 21 | 61.9 | 3 | 1.8 | 100 | 3 | 1.2 | 3 |
| | PSBT234A | ADVANCED PLANT PHYSIOLOGY-I | 6 | 100 | 3 | 1.8 | 100 | 3 | 1.2 | 3 |
| | PSBT234B | ADVANCED MYCOLOGY AND PLANT PATHOLOGY-I | 5 | 100 | 3 | 1.8 | 100 | 3 | 1.2 | 3 |
| | PSBT234C | BRYOLOGY-I | 5 | 100 | 3 | 1.8 | 100 | 3 | 1.2 | 3 |
| | PSBT234D | ANGIOSPERM TAXONOMY-I | 5 | 60 | 3 | 1.8 | 100 | 3 | 1.2 | 3 |
| | PSBT235 | PRACTICAL BASED ON PSBT231, 232 AND 233 | 21 | 100 | 3 | 1.8 | 100 | 3 | 1.2 | 3 |
| | PSBT236A | PRACTICAL BASED ON SPECIAL PAPER ADVANCED PLANT PHYSIOLOGY-I | 6 | 100 | 3 | 1.8 | 100 | 3 | 1.2 | 3 |
| | PSBT236B | PRACTICAL BASED ON SPECIAL PAPER ADVANCED MYCOLOGY AND PLANT | 5 | 100 | 3 | 1.8 | 100 | 3 | 1.2 | 3 |
| | PSBT236C | PATHOLOGY-I PRACTICAL BASED ON SPECIAL PAPER BRYOLOGY-I | 5 | 100 | 3 | 1.8 | 100 | 3 | 1.2 | 3 |
| | PSBT236D | PRACTICALS BASED ON SPECIAL PAPER ANGIOSPERM TAXONOMY-I | 5 | 100 | 3 | 1.8 | 100 | 3 | 1.2 | 3 |
| IV | PSBT241 | PLANT PATHOLOGY | 21 | 90.48 | 3 | 1.8 | 95.24 | 3 | 1.2 | 3 |
| | PSBT242 | INDUSTRIAL BOTANY | 21 | 61.9 | 3 | 1.8 | 95.24 | 3 | 1.2 | 3 |
| | PSBT243 | PLANT BIOTECHNOLOGY | 21 | 52.38 | 2 | 1.2 | 100 | 3 | 1.2 | 2.4 |
| | PSBT244A | ADVANCED PLANT PHYSIOLOGY-II | 6 | 100 | 3 | 1.8 | 100 | 3 | 1.2 | 3 |
| | PSBT244B | ADVANCED MYCOLOGY AND PLANT PATHOLOGY-II | 5 | 100 | 3 | 1.8 | 100 | 3 | 1.2 | 3 |
| | PSBT244C | BRYOLOGY-II | 5 | 60 | 3 | 1.8 | 100 | 3 | 1.2 | 3 |
| | PSBT244D | ANGIOSPERM TAXONOMY-II | 5 | 60 | 3 | 1.8 | 100 | 3 | 1.2 | 3 |



Contact - 02112-222405 / 223635

| IV | PSBT245 | PRACTICAL BASED ON PSBT411, 412 AND 413 | 21 | 90.48 | 3 | 1.8 | 90.48 | 3 | 1.2 | 3 |
|----|----------------------------------------------|-----------------------------------------|-----|---------|------|------|---------|----|------|------|
| | PSBT246 RESEARCH PROIJET AND SUMMER TRAINING | | 21 | 95.24 | 3 | 1.8 | 80.95 | 3 | 1.2 | 3 |
| | • | Total | 252 | 1784.76 | 62 | 37.2 | 2061.91 | 63 | 25.2 | 62.4 |
| | | Average | 12 | 84.99 | 2.95 | 1.77 | 98.19 | 3 | 1.2 | 2.97 |



Where: ESE: End Semester Examination; CIA: Continuous Internal Assessment,



| | Levels of End Semester Examination | | | | | | |
|---------|-----------------------------------------------------------------|--|--|--|--|--|--|
| Level 1 | Below 40 % of students scoring more than average marks | | | | | | |
| Level 2 | Level 2 40-59.99 % of students scored more than average marks | | | | | | |
| Level 3 | Level 3 60 % and above students scoring more than average marks | | | | | | |
| | Levels of Continuous Internal Assessment | | | | | | |
| Level 1 | Below 40 % of students scoring more than average marks | | | | | | |
| Level 2 | 40-59.99 % of students scoring more than average marks | | | | | | |
| Level 3 | 60 % and above students scoring more than average marks | | | | | | |

| Average Attainment by Direct Method | Average Attainment by Indirect Method | 70% of Average Attainment by direct method | 30 % of Average Attainment by indirect method | Average | Attainment Level |
|-------------------------------------------|---------------------------------------------|-----------------------------------------------------|-----------------------------------------------------|---------|------------------|
| 2.97 | 3 | 2.08 | 0.9 | 2.98 | 5 |

| Program Outcome Level | Target Attainment | |
|--------------------------|----------------------|---------|
| Level 1 | 0.5 - 1.0 | |
| Level 2 | 1.0 - 1.5 | CHATURC |
| Level 3 | 1.5 - 2.0 | BARAM |
| Level 4 | 2.0 - 2.5 | 413 10 |
| Level 5 | 2.5 - 3.0 | 3 * PUN |

Anekant Education Society's




Course and Program Outcome Attainment

Department of Chemistry

Under Graduate Program : B.Sc.Chemistry

Attainment of Course Outcomes (Direct Attainment) for Academic Year 2023 - 2024

| Sem | Course Code | Course Title | Total No.of Students | % of Students above 60 % in ESE | Level of Attainment ESE | 60 % Attainment Level in endīterm exam (I) | % of Students above 60 % in CIA | Level of Attain ment CIA | 40 % Attainment Level in CIA exam (II) | Attain ment of Course (I+II) |
|-----|----------------|------------------------------------------------------------------|-------------------------|---------------------------------------------|-------------------------------|--------------------------------------------------------|------------------------------------------|-----------------------------------|----------------------------------------------------|---------------------------------------|
| V | CHEM3501 | PHYSICAL CHEMISTRY- I | 60 | 30 | 1 | 0.6 | 100 | 3 | 1.2 | 1.8 |
| | CHEM3502 | INORGANIC CHEMISTRY-I | 60 | 60 | 3 | 1.8 | 96.67 | 3 | 1.2 | 3 |
| | CHEM3503 | ORGANIC CHEMISTRY-I | 60 | 10 | 1 | 0.6 | 100 | 3 | 1.2 | 1.8 |
| | CHEM3504 | ANALYTICAL CHEMISTRY-I | 60 | 40 | 2 | 1.2 | 86.67 | 3 | 1.2 | 2.4 |
| | CHEM3505 | INDUSTRIAL CHEMISTRY-I | 60 | 61.67 | 3 | 1.8 | 100 | 3 | 1.2 | 3 |
| | CHEM3506(D) | ENVIRONMENTAL AND GREEN CHEMISTRY-I | 60 | 18.33 | 1 | 0.6 | 95 | 3 | 1.2 | 1.8 |
| | CHEM3507 | PHYSICAL CHEMISTRY PRACTICAL-I | 60 | 91.67 | 3 | 1.8 | 100 | 3 | 1.2 | 3 |
| | CHEM3508 | INORGANIC CHEMISTRY PRACTICAL- I | 60 | 95 | 3 | 1.8 | 100 | 3 | 1.2 | 3 |
| | CHEM3509 | ORGANIC CHEMISTRY PRACTICAL - I | 60 | 90 | 3 | 1.8 | 100 | 3 | 1.2 | 3 |
| VI | CHEM3601 | PHYSICAL CHEMISTRY- II | 60 | 33.33 | 1 | 0.6 | 96.67 | 3 | 1.2 | 1.8 |
| | CHEM3602 | INORGANIC CHEMISTRY-II | 60 | 36.67 | 1 | 0.6 | 85 | 3 | 1.2 | 1.8 |
| | CHEM3603 | ORGANIC CHEMISTRY-II | 60 | 10 | 1 | 0.6 | 71.67 | 3 | 1.2 | 1.8 |
| | CHEM3604 | ANALYTICAL CHEMISTRY-II | 60 | 31.67 | 1 | 0.6 | 88.33 | 3 | 1.2 | 1.8 |
| | CHEM3605 | INDUSTRIAL CHEMISTRY-II | 60 | 60 | 3 | 1.8 | 98.33 | 3 | 1.2 | 3 |
| | CHEM3606(D) | ENVIRONMENTAL AND GREEN CHEMISTRY-II | 60 | 15 | 1 | 0.6 | 70 | 3 | 1.2 | 1.8 |
| | CHEM3607 | PHYSICAL CHEMISTRY PRACTICAL-II OR PHYSICAL CHEMISTRY PROJECT | 60 | 75 | 3 | 1.8 | 100 | 3 | 1.2 | 3 |
| | CHEM3608 | INORGANIC CHEMISTRY PRACTICAL- II OR INORGANIC CHEMISTRY PROJECT | 60 | 71.67 | 3 | 1.8 | 100 | 3 | 1.2 | 3 |
| | CHEM3609 | ORGANIC CHEMISTRY PRACTICAL – II OR ORGANIC CHEMISTRY PROJECT | 60 | 91.67 | 3 | 1.8 | 98.33 | 3 | 1.2 | 3 |
| | | | | | | | | | | |



| | Total | 1080 | 921.68 | 37 | 22.2 | 1686.67 | 54 | 21.6 | 43.8 |
|--|---------|------|--------|------|------|---------|----|------|------|
| | Average | 60 | 51.2 | 2.06 | 1.23 | 93.7 | 3 | 1.2 | 2.43 |



Where: ESE: End Semester Examination; CIA: Continuous Internal Assessment,



| | Levels of End Semester Examination | | | | | | |
|---------|-----------------------------------------------------------------|--|--|--|--|--|--|
| Level 1 | Below 40 % of students scoring more than average marks | | | | | | |
| Level 2 | Level 2 40-59.99 % of students scored more than average marks | | | | | | |
| Level 3 | Level 3 60 % and above students scoring more than average marks | | | | | | |
| | Levels of Continuous Internal Assessment | | | | | | |
| Level 1 | Below 40 % of students scoring more than average marks | | | | | | |
| Level 2 | 40-59.99 % of students scoring more than average marks | | | | | | |
| Level 3 | 60 % and above students scoring more than average marks | | | | | | |

| Average Attainment by Direct Method | Average Attainment by Indirect Method | 70% of Average Attainment by direct method | 30 % of Average Attainment by indirect method | Average | Attainment Level |
|-------------------------------------------|---------------------------------------------|-----------------------------------------------------|-----------------------------------------------------|---------|------------------|
| 2.43 | 3 | 1.7 | 0.9 | 2.6 | 5 |

| Program Outcome Level | Target Attainment | |
|--------------------------|----------------------|---|
| Level 1 | 0.5 - 1.0 | |
| Level 2 | 1.0 - 1.5 | |
| Level 3 | 1.5 - 2.0 | |
| Level 4 | 2.0 - 2.5 | |
| Level 5 | 2.5 - 3.0 | Ň |

0

Department of Chemistry

Post Graduate Program : M.Sc.Chemistry (Analytical)

Attainment of Course Outcomes (Direct Attainment) for Academic Year 2023 - 2024

| Sem | Course Code | Course Title | Total No.of Students | % of Students above 60 % in ESE | Level of Attainment ESE | Level in | % of Students above 60 % in CIA | Level of Attain ment CIA | 40 % Attainment Level in CIA exam (II) | Attain ment of Course (I+II) |
|-----|----------------|-------------------------------------------------------------------|-------------------------|---------------------------------------------|-------------------------------|----------|------------------------------------------|-----------------------------------|----------------------------------------------------|---------------------------------------|
| III | PSCHA231 | ANALYTICAL METHOD DEVELOPMENT AND VALIDATION, NANOTECHONOLOGY | 45 | 48.89 | 2 | 1.2 | 91.11 | 3 | 1.2 | 2.4 |
| | PSCHA232 | ELECTROCHEMICAL METHODS AND FOOD ANALYSIS | 45 | 46.67 | 2 | 1.2 | 97.78 | 3 | 1.2 | 2.4 |
| | PSCHA233 | PHARMACEUTICAL ANALYSIS | 45 | 73.33 | 3 | 1.8 | 86.67 | 3 | 1.2 | 3 |
| | PSCHA234 | CHARACTERIZATION TECHNIQUES | 45 | 31.11 | 1 | 0.6 | 95.56 | 3 | 1.2 | 1.8 |
| | PSCHA235 | ANALYSIS OF MATERIALS | 45 | 100 | 3 | 1.8 | 100 | 3 | 1.2 | 3 |
| | PSCHA236 | INSTRUMENTAL ANALYSIS | 45 | 100 | 3 | 1.8 | 100 | 3 | 1.2 | 3 |
| IV | PSCHA241 | FORENSIC SCIENCE | 45 | 64.44 | 3 | 1.8 | 91.11 | 3 | 1.2 | 3 |
| | PSCHA242 | ADVANCES IN ANALYTICAL TECHNIQUES | 45 | 48.89 | 2 | 1.2 | 100 | 3 | 1.2 | 2.4 |
| | PSCHA243 | ANALYTICAL METHODS FOR ANALYSIS OF FERTILIZERS, DETERGENTS, WATER | 45 | 42.22 | 2 | 1.2 | 100 | 3 | 1.2 | 2.4 |
| | PSCHA244 | METHOD OF ANALYSIS AND APPLICATIONS | 45 | 44.44 | 2 | 1.2 | 97.78 | 3 | 1.2 | 2.4 |
| | PSCHA245 | ANALYSIS OF PHARMACEUTICAL, FOOD AND BIO ANALYTICAL SAMPLES | 45 | 100 | 3 | 1.8 | 100 | 3 | 1.2 | 3 |
| | PSCHA246 | PROJECT WORK | 45 | 100 | 3 | 1.8 | 100 | 3 | 1.2 | 3 |
| | | Total | 540 | 799.99 | 29 | 17.4 | 160.01 | 36 | 14.4 | 31.8 |
| | | Average | 45 | 66.67 | 2.42 | 1.45 | 96.67 | 3 | 1.2 | 2.65 |



Where: ESE: End Semester Examination; CIA: Continuous Internal Assessment,

Website - www.tccollege.org

| | Levels of End Semester Examination | | | | | | |
|---------|-----------------------------------------------------------------|--|--|--|--|--|--|
| Level 1 | Below 40 % of students scoring more than average marks | | | | | | |
| Level 2 | Level 2 40-59.99 % of students scored more than average marks | | | | | | |
| Level 3 | Level 3 60 % and above students scoring more than average marks | | | | | | |
| | Levels of Continuous Internal Assessment | | | | | | |
| Level 1 | Below 40 % of students scoring more than average marks | | | | | | |
| Level 2 | 40-59.99 % of students scoring more than average marks | | | | | | |
| Level 3 | 60 % and above students scoring more than average marks | | | | | | |

| Average Attainment by Direct Method | Average Attainment by Indirect Method | 70% of Average Attainment by direct method | 30 % of Average Attainment by indirect method | Average | Attainment Level |
|-------------------------------------------|---------------------------------------------|-----------------------------------------------------|-----------------------------------------------------|---------|------------------|
| 2.65 | 3 | 1.86 | 0.9 | 2.76 | 5 |

| Program Outcome Level | Target Attainment |
|--------------------------|----------------------|
| Level 1 | 0.5 - 1.0 |
| Level 2 | 1.0 - 1.5 |
| Level 3 | 1.5 - 2.0 |
| Level 4 | 2.0 - 2.5 |
| Level 5 | 2.5 - 3.0 |



Department of Chemistry

Post Graduate Program : M.Sc.Chemistry (Inorganic)

Attainment of Course Outcomes (Direct Attainment) for Academic Year 2023 - 2024

| Sem | Course Code | Course Title | Total No.of Students | % of Students above 60 % in ESE | Level of Attainment ESE | | % of Students above 60 % in CIA | Level of Attain ment CIA | 40 % Attainment Level in CIA exam (II) | Attain ment of Course (I+II) |
|-----|----------------|------------------------------------------------------------------|-------------------------|---------------------------------------------|-------------------------------|-----|------------------------------------------|-----------------------------------|----------------------------------------------------|---------------------------------------|
| III | PSCHI231 | ORGANOMETALLIC CHEMISTRY AND HOMOGENEOUS CATALYSIS | 13 | 61.54 | 3 | 1.8 | 76.92 | 3 | 1.2 | 3 |
| | PSCHI232 | INORGANIC REACTION MECHANISM AND PHOTOCHEMISTRY | 13 | 46.15 | 2 | 1.2 | 84.62 | 3 | 1.2 | 2.4 |
| | PSCHI233 | PHYSICAL METHODS IN INORGANIC CHEMISTRY | 13 | 38.46 | 1 | 0.6 | 69.23 | 3 | 1.2 | 1.8 |
| | PSCHI234 | BIOINORGANIC AND INORGANIC MEDICINAL CHEMISTRY | 13 | 69.23 | 3 | 1.8 | 84.62 | 3 | 1.2 | 3 |
| | PSCHI235 | ANALYSIS, ESTIMATIONS AND COMPUTER APPLICATIONS | 13 | 100 | 3 | 1.8 | 92.31 | 3 | 1.2 | 3 |
| | PSCHI236 | INORGANIC PREPARATIONS AND INSTRUMENTAL ANALYSIS | 13 | 84.62 | 3 | 1.8 | 100 | 3 | 1.2 | 3 |
| IV | PSCHI241 | HETEROGENEOUS CATALYSIS AND INORGANIC POLYMERS | 13 | 69.23 | 3 | 1.8 | 92.31 | 3 | 1.2 | 3 |
| | PSCHI242 | MATERIAL SCIENCE-I INORGANIC MATERIALS AND SOILD STATE CHEMISTRY | 13 | 53.85 | 2 | 1.2 | 76.92 | 3 | 1.2 | 2.4 |
| | PSCHI243 | MATERIAL SCIENCE-II NANO MATERIALS | 13 | 46.15 | 2 | 1.2 | 100 | 3 | 1.2 | 2.4 |
| | PSCHI244 | INORGANIC APPLICATIONS IN INDUSTRY AND ENVIRONMENTAL CHEMISTRY | 13 | 46.15 | 2 | 1.2 | 76.92 | 3 | 1.2 | 2.4 |
| | PSCHI245 | EXTENDED PRACTICCALS IN INORGANIC CHEMISTRY | 13 | 100 | 3 | 1.8 | 100 | 3 | 1.2 | 3 |
| | PSCHI246 | PROJECT WORK | 13 | 100 | 3 | 1.8 | 100 | 3 | 1.2 | 3 |
| | | Total | 156 | 815.38 | 30 | 18 | 1053.85 | 36 | 14.4 | 32.4 |
| | | Average | 13 | 67.95 | 2.5 | 1.5 | 87.82 | 3 | 1.2 | 2.7 |



Where: ESE: End Semester Examination; CIA: Continuous Internal Assessment,

Website - www.tccollege.org

| | Levels of End Semester Examination | | | | | |
|---------|---------------------------------------------------------------|--|--|--|--|--|
| Level 1 | evel 1 Below 40 % of students scoring more than average marks | | | | | |
| Level 2 | 40-59.99 % of students scored more than average marks | | | | | |
| Level 3 | 60 % and above students scoring more than average marks | | | | | |
| | Levels of Continuous Internal Assessment | | | | | |
| Level 1 | Below 40 % of students scoring more than average marks | | | | | |
| Level 2 | 40-59.99 % of students scoring more than average marks | | | | | |
| Level 3 | 60 % and above students scoring more than average marks | | | | | |

| Average Attainment by Direct Method | Average Attainment by Indirect Method | 70% of Average Attainment by direct method | 30 % of Average Attainment by indirect method | Average | Attainment Level |
|-------------------------------------------|---------------------------------------------|-----------------------------------------------------|-----------------------------------------------------|---------|------------------|
| 2.7 | 3 | 1.89 | 0.9 | 2.79 | 5 |

| Program Outcome Level | Target Attainment | |
|--------------------------|----------------------|-----------|
| Level 1 | 0.5 - 1.0 | |
| Level 2 | 1.0 - 1.5 | CHATURCA |
| Level 3 | 1.5 - 2.0 | BARAMA |
| Level 4 | 2.0 - 2.5 | 413 10 |
| Level 5 | 2.5 - 3.0 | 2 * PLINE |

Department of Chemistry

Post Graduate Program : M.Sc.Chemistry (Organic)

Attainment of Course Outcomes (Direct Attainment) for Academic Year 2023 - 2024

| Sem | Course Code | Course Title | Total No.of Students | % of Students above 60 % in ESE | Level of Attainment ESE | | % of Students above 60 % in CIA | Level of Attain ment CIA | 40 % Attainment Level in CIA exam (II) | Attain ment of Course (I+II) |
|-----|----------------|-----------------------------------------------------------------|-------------------------|---------------------------------------------|-------------------------------|------|------------------------------------------|-----------------------------------|----------------------------------------------------|---------------------------------------|
| III | PSCHO231 | DESIGNING OF ORGANIC SYNTHESIS AND HETEROCYCLIC CHEMISTRY | 48 | 64.58 | 3 | 1.8 | 93.75 | 3 | 1.2 | 3 |
| | PSCHO232 | SPECTROSCOPIC METHODS IN STRUCTURE DETERMINATION | 48 | 89.58 | 3 | 1.8 | 93.75 | 3 | 1.2 | 3 |
| | PSCHO233 | ORGANIC STEREOCHENISTRY-I AND ORGANIC REACTION MECHANISM | 48 | 66.67 | 3 | 1.8 | 87.5 | 3 | 1.2 | 3 |
| | PSCHO234 | PHOTOCHEMISTRY, FREE RADICALS AND PERICYCLIC REACTIONS | 48 | 31.25 | 1 | 0.6 | 91.67 | 3 | 1.2 | 1.8 |
| | PSCHO235 | SINGLE STAGE PREPARATIONS | 48 | 100 | 3 | 1.8 | 100 | 3 | 1.2 | 3 |
| | PSCHO236 | DOUBLE STAGE PREPARATIONS | 48 | 100 | 3 | 1.8 | 100 | 3 | 1.2 | 3 |
| IV | PSCHO241 | CHEMISTRY OF NATURAL PRODUCTS | 48 | 50 | 2 | 1.2 | 100 | 3 | 1.2 | 2.4 |
| | PSCHO242 | ADVANCED SYNTHETIC ORGANIC CHEMISTRY | 48 | 87.5 | 3 | 1.8 | 95.83 | 3 | 1.2 | 3 |
| | PSCHO243 | BIOMOLECULES, ORGANIC CHEMISTRY OF DRUG DESIGN AND CHIRAL DRUGS | 48 | 64.58 | 3 | 1.8 | 100 | 3 | 1.2 | 3 |
| | PSCHO244 | ORGANIC STEREOCHENISTRY-II AND ASYMMETRIC SYNTHESIS | 48 | 41.67 | 2 | 1.2 | 97.92 | 3 | 1.2 | 2.4 |
| | PSCHO245 | INNOVATIVE EXPERIMENTS IN ORGANIC CHEMISTRY | 48 | 100 | 3 | 1.8 | 100 | 3 | 1.2 | 3 |
| | PSCHO246 | PROJECT WORK | 48 | 100 | 3 | 1.8 | 100 | 3 | 1.2 | 3 |
| | | Total | 576 | 895.83 | 32 | 19.2 | 160.42 | 36 | 14.4 | 33.6 |
| | | Average | 48 | 74.65 | 2.67 | 1.6 | 96.7 | 3 | 1.2 | 2.8 |



Where: ESE: End Semester Examination; CIA: Continuous Internal Assessment,

Website - www.tccollege.org

| | Levels of End Semester Examination |
|---------|---------------------------------------------------------|
| Level 1 | Below 40 % of students scoring more than average marks |
| Level 2 | 40-59.99 % of students scored more than average marks |
| Level 3 | 60 % and above students scoring more than average marks |
| | Levels of Continuous Internal Assessment |
| Level 1 | Below 40 % of students scoring more than average marks |
| Level 2 | 40-59.99 % of students scoring more than average marks |
| Level 3 | 60 % and above students scoring more than average marks |

| Average Attainment by Direct Method | Average Attainment by Indirect Method | 70% of Average Attainment by direct method | 30 % of Average Attainment by indirect method | Average | Attainment Level |
|-------------------------------------------|---------------------------------------------|-----------------------------------------------------|-----------------------------------------------------|---------|------------------|
| 2.8 | 3 | 1.96 | 0.9 | 2.86 | 5 |

| Program Outcome Level | Target Attainment | |
|--------------------------|----------------------|---------|
| Level 1 | 0.5 - 1.0 | |
| Level 2 | 1.0 - 1.5 | CHATURC |
| Level 3 | 1.5 - 2.0 | BARAM |
| Level 4 | 2.0 - 2.5 | 413 10 |
| Level 5 | 2.5 - 3.0 | 3 * PUN |

0

Department of Commerce

Under Graduate Program : B.Com.Commerce

Attainment of Course Outcomes (Direct Attainment) for Academic Year 2023 - 2024

| Sem | Course Code | Course Title | Total No.of Students | % of Students above 60 % in ESE | Level of Attainment ESE | 60 % Attainment Level in endîterm exam (I) | % of Students above 60 % in CIA | Level of Attain ment CIA | 40 % Attainment Level in CIA exam (II) | Attain ment of Course (I+II) |
|-----|----------------|----------------------------------|-------------------------|---------------------------------------------|-------------------------------|--------------------------------------------------------|------------------------------------------|-----------------------------------|----------------------------------------------------|---------------------------------------|
| V | COMBRF3501 | BUSINESS REGULATORY FRAMEWORK-I | 366 | 45.9 | 2 | 1.2 | 65.57 | 3 | 1.2 | 2.4 |
| | COMAA3502 | ADVANCED ACCOUNTING - I | 366 | 34.15 | 1 | 0.6 | 83.88 | 3 | 1.2 | 1.8 |
| | COMIE3503 | INTERNATIONAL ECONOMICS - I | 366 | 48.91 | 2 | 1.2 | 94.81 | 3 | 1.2 | 2.4 |
| | COMA3504 | AUDITING | 366 | 35.25 | 1 | 0.6 | 75.68 | 3 | 1.2 | 1.8 |
| | COMMM3505A | MARKETING MANAGEMENT - III | 69 | 63.77 | 3 | 1.8 | 86.96 | 3 | 1.2 | 3 |
| | COMCWA3505 | COST AND WORKS ACCOUNTING - III | 127 | 62.99 | 3 | 1.8 | 80.31 | 3 | 1.2 | 3 |
| | COMBF3505C | BANKING AND FINANCE - III | 102 | 46.08 | 2 | 1.2 | 90.2 | 3 | 1.2 | 2.4 |
| | COMBS3505D | BUSINESS STATISTICS - III | 68 | 32.35 | 1 | 0.6 | 42.65 | 2 | 0.8 | 1.4 |
| | COMMM3506A | MARKETING MANAGEMENT - IV | 69 | 21.74 | 1 | 0.6 | 98.55 | 3 | 1.2 | 1.8 |
| | COMCWA3506 | COST AND WORKS ACCOUNTING - IV | 127 | 52.76 | 2 | 1.2 | 84.25 | 3 | 1.2 | 2.4 |
| | COMBF3506C | BANKING AND FINANCE - IV | 102 | 23.53 | 1 | 0.6 | 96.08 | 3 | 1.2 | 1.8 |
| | COMBS3506D | BUSINESS STATISTICS - IV | 68 | 36.76 | 1 | 0.6 | 91.18 | 3 | 1.2 | 1.8 |
| VI | COMBRF3601 | BUSINESS REGULATORY FRAMEWORK-II | 366 | 50 | 2 | 1.2 | 83.06 | 3 | 1.2 | 2.4 |
| | COMAA3602 | ADVANCED ACCOUNTING - II | 366 | 61.48 | 3 | 1.8 | 90.71 | 3 | 1.2 | 3 |
| | COMIE3603 | INTERNATIONAL ECONOMICS - II | 366 | 43.44 | 2 | 1.2 | 92.62 | 3 | 1.2 | 2.4 |
| | COMT3604 | ΤΑΧΑΤΙΟΝ | 366 | 60.66 | 3 | 1.8 | 83.33 | 3 | 1.2 | 3 |
| | COMMM3605A | MARKETING MANAGEMENT - V | 69 | 36.23 | 1 | 0.6 | 86.96 | 3 | 1.2 | 1.8 |
| | COMCWA3605 | COST AND WORKS ACCOUNTING - V | 127 | 68.5 | 3 | 1.8 | 87.4 | 3 | 1.2 | 3 |
| | COMBF3605C | BANKING AND FINANCE - V | 102 | 41.18 | 2 | 1.2 | 74.51 | 3 | 1.2 | 2.4 |
| | | | | | | | | | | |

Website - www.tccollege.org

Contact - 02112-222405 / 223635

| VI | COMBS3605D | BUSINESS STATISTICS - V | 68 | 38.24 | 1 | 0.6 | 64.71 | 3 | 1.2 | 1.8 |
|----|------------|-------------------------------|------|---------|------|------|---------|------|------|------|
| | COMMM3606A | MARKETING MANAGEMENT - VI | 69 | 26.09 | 1 | 0.6 | 85.51 | 3 | 1.2 | 1.8 |
| | COMCWA3606 | COST AND WORKS ACCOUNTING- VI | 127 | 81.89 | 3 | 1.8 | 94.49 | 3 | 1.2 | 3 |
| | COMBF3606C | BANKING AND FINANCE – VI | 102 | 29.41 | 1 | 0.6 | 97.06 | 3 | 1.2 | 1.8 |
| | COMBS3606D | BUSINESS STATISTICS - VI | 68 | 61.76 | 3 | 1.8 | 88.24 | 3 | 1.2 | 3 |
| | | Total | 4392 | 1103.07 | 45 | 27 | 2018.72 | 71 | 28.4 | 55.4 |
| | | Average | 183 | 45.96 | 1.88 | 1.13 | 84.11 | 2.96 | 1.18 | 2.31 |



Where: ESE: End Semester Examination; CIA: Continuous Internal Assessment,

Website - <u>www.tccollege.org</u>

| | Levels of End Semester Examination |
|---------|---------------------------------------------------------|
| Level 1 | Below 40 % of students scoring more than average marks |
| Level 2 | 40-59.99 % of students scored more than average marks |
| Level 3 | 60 % and above students scoring more than average marks |
| | Levels of Continuous Internal Assessment |
| Level 1 | Below 40 % of students scoring more than average marks |
| Level 2 | 40-59.99 % of students scoring more than average marks |
| Level 3 | 60 % and above students scoring more than average marks |

| Average Attainment by Direct Method | Average Attainment by Indirect Method | 70% of Average Attainment by direct method | 30 % of Average Attainment by indirect method | Average | Attainment Level |
|-------------------------------------------|---------------------------------------------|-----------------------------------------------------|-----------------------------------------------------|---------|------------------|
| 2.31 | 3 | 1.62 | 0.9 | 2.52 | 5 |

| Program Outcome Level | Target Attainment | |
|--------------------------|----------------------|---|
| Level 1 | 0.5 - 1.0 | |
| Level 2 | 1.0 - 1.5 | |
| Level 3 | 1.5 - 2.0 | |
| Level 4 | 2.0 - 2.5 | |
| Level 5 | 2.5 - 3.0 | Ň |

Department of Commerce

Post Graduate Program : M.Com.Commerce

Attainment of Course Outcomes (Direct Attainment) for Academic Year 2023 - 2024

| Sem | Course Code | Course Title | Total No.of Students | % of Students above 60 % in ESE | Level of Attainment ESE | 60 % Attainment Level in endīterm exam (I) | % of Students above 60 % in CIA | Level of Attain ment CIA | 40 % Attainment Level in CIA exam (II) | Attain ment of Course (I+II) |
|-----|----------------|------------------------------------------|-------------------------|---------------------------------------------|-------------------------------|--------------------------------------------------------|------------------------------------------|-----------------------------------|----------------------------------------------------|---------------------------------------|
| ≡ | PCCO231 | Business Finance | 57 | 26.32 | 1 | 0.6 | 80.7 | 3 | 1.2 | 1.8 |
| | PCCO232 | Reserch Methodology for Business | 57 | 43.86 | 2 | 1.2 | 78.95 | 3 | 1.2 | 2.4 |
| | PCCO233 | Advanced Auditing | 57 | 31.58 | 1 | 0.6 | 89.47 | 3 | 1.2 | 1.8 |
| | PCCO234 | Specialized Areas in Auditing | 57 | 31.58 | 1 | 0.6 | 82.46 | 3 | 1.2 | 1.8 |
| | PCCOSEC1 | Skill Development-I | 57 | 94.74 | 3 | 1.8 | | | | 1.8 |
| IV | PCCO241 | Capital Markets and Financial Services | 57 | 43.86 | 2 | 1.2 | 77.19 | 3 | 1.2 | 2.4 |
| | PCCO242 | Industrial Economic Environment | 57 | 54.39 | 2 | 1.2 | 94.74 | 3 | 1.2 | 2.4 |
| | PCCO243 | Recent Trends in Accounting and Taxation | 57 | 43.86 | 2 | 1.2 | 98.25 | 3 | 1.2 | 2.4 |
| | PCCO244 | Recent Trends in Auditing | 57 | 43.86 | 2 | 1.2 | 64.91 | 3 | 1.2 | 2.4 |
| | PCCO245 | Project Work | 57 | 60.81 | 3 | 1.8 | NA | NA | NA | 1.8 |
| | PCCOSEC2 S | kill Development-II | 57 | 54.39 | 2 | 1.2 | NA | NA | NA | 1.2 |
| | | Total | 627 | 468.44 | 18 | 10.8 | 666.67 | 24 | 9.6 | 20.4 |
| | | Average | 57 | 42.59 | 1.64 | 0.98 | 60.61 | 2.18 | 0.87 | 1.85 |



Where: ESE: End Semester Examination; CIA: Continuous Internal Assessment,

| | Levels of End Semester Examination |
|---------|---------------------------------------------------------|
| Level 1 | Below 40 % of students scoring more than average marks |
| Level 2 | 40-59.99 % of students scored more than average marks |
| Level 3 | 60 % and above students scoring more than average marks |
| | Levels of Continuous Internal Assessment |
| Level 1 | Below 40 % of students scoring more than average marks |
| Level 2 | 40-59.99 % of students scoring more than average marks |
| Level 3 | 60 % and above students scoring more than average marks |

| Average Attainment by Direct Method | Average Attainment by Indirect Method | 70% of Average Attainment by direct method | 30 % of Average Attainment by indirect method | Average | Attainment Level |
|-------------------------------------------|---------------------------------------------|-----------------------------------------------------|-----------------------------------------------------|---------|------------------|
| 1.85 | 3 | 1.3 | 0.9 | 2.2 | 4 |

| Program Outcome Level | Target Attainment | |
|--------------------------|----------------------|---------|
| Level 1 | 0.5 - 1.0 | |
| Level 2 | 1.0 - 1.5 | CHATURC |
| Level 3 | 1.5 - 2.0 | BARAM |
| Level 4 | 2.0 - 2.5 | 413 10 |
| Level 5 | 2.5 - 3.0 | 3 * PUN |

Department of Economics

Under Graduate Program : B.A.Economics

Attainment of Course Outcomes (Direct Attainment) for Academic Year 2023 - 2024

| Sem | Course Code | Course Title | | % of Students above 60 % in ESE | Level of Attainment ESE | | % of Students above 60 % in CIA | ment | 40 % Attainment Level in CIA exam (II) | Attain ment of Course (I+II) |
|-----|----------------|--------------------------------------|-------|---------------------------------------------|-------------------------------|-----|------------------------------------------|------|----------------------------------------------------|---------------------------------------|
| V | ECOGEN3501 | ECONOMIC DEVELOPMENT AND PLANNING-I | 50 | 16 | 1 | 0.6 | 80 | 3 | 1.2 | 1.8 |
| | ECOSPL3502 | INTERNATIONAL ECONOMICS-I | 16 | 18.75 | 1 | 0.6 | 87.5 | 3 | 1.2 | 1.8 |
| | ECOSPL3503 | ELEMENTARY QUANTITATIVE TECHNIQUE-I | 16 | 12.5 | 1 | 0.6 | 81.25 | 3 | 1.2 | 1.8 |
| VI | ECOGEN3601 | ECONOMIC DEVELOPMENT AND PLANNING-II | 50 | 16 | 1 | 0.6 | 82 | 3 | 1.2 | 1.8 |
| | ECOSPL3602 | INTERNATIONAL ECONOMICS-II | 16 | 31.25 | 1 | 0.6 | 25 | 1 | 0.4 | 1 |
| | ECOSPL3603 | ELEMENTARY QUANTITATIVE TECHNIQUE-II | 16 | 62.5 | 3 | 1.8 | 18.75 | 1 | 0.4 | 2.2 |
| | | Total | 164 | 157 | 8 | 4.8 | 374.5 | 14 | 5.6 | 10.4 |
| | | Average | 27.33 | 26.17 | 1.33 | 0.8 | 62.42 | 2.33 | 0.93 | 1.73 |



Where: ESE: End Semester Examination; CIA: Continuous Internal Assessment,

| | Levels of End Semester Examination | | | | |
|---------|-----------------------------------------------------------------|--|--|--|--|
| Level 1 | Below 40 % of students scoring more than average marks | | | | |
| Level 2 | Level 2 40-59.99 % of students scored more than average marks | | | | |
| Level 3 | Level 3 60 % and above students scoring more than average marks | | | | |
| | Levels of Continuous Internal Assessment | | | | |
| Level 1 | Below 40 % of students scoring more than average marks | | | | |
| Level 2 | 40-59.99 % of students scoring more than average marks | | | | |
| Level 3 | 60 % and above students scoring more than average marks | | | | |

| Average Attainment by Direct Method | Average Attainment by Indirect Method | 70% of Average Attainment by direct method | 30 % of Average Attainment by indirect method | Average | Attainment Level |
|-------------------------------------------|---------------------------------------------|-----------------------------------------------------|-----------------------------------------------------|---------|------------------|
| 1.73 | 3 | 1.21 | 0.9 | 2.11 | 4 |

| Program Outcome Level | Target Attainment | |
|--------------------------|----------------------|---------|
| Level 1 | 0.5 - 1.0 | |
| Level 2 | 1.0 - 1.5 | CHATURC |
| Level 3 | 1.5 - 2.0 | BARAM |
| Level 4 | 2.0 - 2.5 | 413 10 |
| Level 5 | 2.5 - 3.0 | 3 * PUN |

0

Department of Economics

Post Graduate Program : M.A.Economics

Attainment of Course Outcomes (Direct Attainment) for Academic Year 2023 - 2024

| Sem | Course Code | Course Title | Total No.of Students | % of Students above 60 % in ESE | Level of Attainment ESE | | % of Students above 60 % in CIA | Level of Attain ment CIA | 40 % Attainment Level in CIA exam (II) | Attain ment of Course (I+II) |
|-----|----------------|----------------------------------------|-------------------------|---------------------------------------------|-------------------------------|------|------------------------------------------|-----------------------------------|----------------------------------------------------|---------------------------------------|
| | PAEC231 | MACRO ECONOMICS-I | 24 | 45.83 | 2 | 1.2 | 95.83 | 3 | 1.2 | 2.4 |
| | PAEC232 | ECONOMICS OF GROWTH AND DEVELOPMENT-I | 24 | 50 | 2 | 1.2 | 100 | 3 | 1.2 | 2.4 |
| | PAEC233 | AGRIBUSINESS ECONOMICS-I | 24 | 41.67 | 2 | 1.2 | 100 | 3 | 1.2 | 2.4 |
| | PAEC234 | RESEARCH METHODOLOGY | 24 | 50 | 2 | 1.2 | 100 | 3 | 1.2 | 2.4 |
| | PAECSEC1 | COMPUTER APPLICATION-I | 24 | 100 | 3 | 1.8 | 91.67 | 3 | 1.2 | 3 |
| | PAECSEC2 | TOURISM MANAGEMENT-I | 24 | 100 | 3 | 1.8 | 100 | 3 | 1.2 | 3 |
| IV | PAEC241 | MACRO ECONOMICS-II | 24 | 33.33 | 1 | 0.6 | 100 | 3 | 1.2 | 1.8 |
| | PAEC242 | ECONOMICS OF GROWTH AND DEVELOPMENT-II | 24 | 37.5 | 1 | 0.6 | 100 | 3 | 1.2 | 1.8 |
| | PAEC243 | AGRIBUSINESS ECONOMICS-II | 24 | 41.67 | 2 | 1.2 | 100 | 3 | 1.2 | 2.4 |
| | PAEC244A | MODERN BANKING | 24 | 37.5 | 1 | 0.6 | 91.67 | 3 | 1.2 | 1.8 |
| | PAECRP | RESEARCH PROJECT | 24 | 91.67 | 3 | 1.8 | 95.83 | 3 | 1.2 | 3 |
| | PAECSEC3 | COMPUTER APPLICATION-II | 24 | 100 | 3 | 1.8 | 100 | 3 | 1.2 | 3 |
| | PAECSEC4 | TOURISM MANAGEMENT-II | 24 | 95.83 | 3 | 1.8 | 100 | 3 | 1.2 | 3 |
| | | Total | 312 | 825 | 28 | 16.8 | 1275 | 39 | 15.6 | 32.4 |
| | | Average | 24 | 63.46 | 2.15 | 1.29 | 98.08 | 3 | 1.2 | 2.49 |



Where: ESE: End Semester Examination; CIA: Continuous Internal Assessment,

| | Levels of End Semester Examination | | | | |
|---------|-----------------------------------------------------------------|--|--|--|--|
| Level 1 | Below 40 % of students scoring more than average marks | | | | |
| Level 2 | Level 2 40-59.99 % of students scored more than average marks | | | | |
| Level 3 | Level 3 60 % and above students scoring more than average marks | | | | |
| | Levels of Continuous Internal Assessment | | | | |
| Level 1 | Below 40 % of students scoring more than average marks | | | | |
| Level 2 | 40-59.99 % of students scoring more than average marks | | | | |
| Level 3 | 60 % and above students scoring more than average marks | | | | |

| Average Attainment by Direct Method | Average Attainment by Indirect Method | 70% of Average Attainment by direct method | 30 % of Average Attainment by indirect method | Average | Attainment Level |
|-------------------------------------------|---------------------------------------------|-----------------------------------------------------|-----------------------------------------------------|---------|------------------|
| 2.49 | 3 | 1.74 | 0.9 | 2.64 | 5 |

| Program Outcome Level | Target Attainment | |
|--------------------------|----------------------|-------|
| Level 1 | 0.5 - 1.0 | |
| Level 2 | 1.0 - 1.5 | (HA |
| Level 3 | 1.5 - 2.0 | NV BI |
| Level 4 | 2.0 - 2.5 | AR |
| Level 5 | 2.5 - 3.0 | 121 |



Anekant Education Society's



Course and Program Outcome Attainment

Department of Electronics

Under Graduate Program : B.Sc.Electronics

Attainment of Course Outcomes (Direct Attainment) for Academic Year 2023 - 2024

| Sem | Course Code | Course Title | Total No.of Students | % of Students above 60 % in ESE | Level of Attainment ESE | 60 % Attainment Level in end⊪term exam (I) | % of Students above 60 % in CIA | Level of Attain ment CIA | 40 % Attainment Level in CIA exam (II) | Attain ment of Course (I+II) |
|-----|----------------|----------------------------------------------------------|-------------------------|---------------------------------------------|-------------------------------|--------------------------------------------------------|------------------------------------------|-----------------------------------|----------------------------------------------------|---------------------------------------|
| V | ELE3501 | ADVANCED DIGITAL SYSTEM DESIGN USING VERILOG | 9 | 22.22 | 1 | 0.6 | 100 | 3 | 1.2 | 1.2 |
| | ELE3502 | 8051 MICROCONTROLLER | 9 | 22.22 | 1 | 0.6 | 100 | 3 | 1.2 | 1.8 |
| | ELE3503 | ANALOG CIRCUIT DESIGN AND APPLICATIONS OF LINEAR ICS | 9 | 22.22 | 1 | 0.6 | 100 | 3 | 1.2 | 1.8 |
| | ELE3504 | PRINCIPLES OF SEMICONDUCTOR DEVICES | 9 | 22.22 | 1 | 0.6 | 100 | 3 | 1.2 | 1.8 |
| | ELE3505 | FUNDAMENTALS OF 'C' PROGRAMMING | 9 | 49.76 | 1 | 0.6 | 100 | 3 | 1.2 | 1.8 |
| | ELE3506 | OPTICAL FIBER COMMUNICATION | 9 | 33.33 | 1 | 0.6 | 100 | 3 | 1.2 | 1.8 |
| | ELE3507 | ELECTRONICS PRACTICAL - I | 9 | 100 | 3 | 1.8 | 100 | 3 | 1.2 | 3 |
| | ELE3508 | ELECTRONICS PRACTICAL – II | 9 | 100 | 3 | 1.8 | 100 | 3 | 1.2 | 3 |
| | ELE3509 | ELECTRONICS PRACTICAL – III (PROJECT) | 9 | 100 | 3 | 1.8 | 100 | 3 | 1.2 | 3 |
| VI | ELE3601 | ADVANCED COMMUNICATION SYSTEMS | 9 | 11.11 | 1 | 0.6 | 100 | 3 | 1.2 | 1.8 |
| | ELE3602 | 8051 'C' PROGRAMMING AND EMBEDDED SYSTEMS | 9 | 22.22 | 1 | 0.6 | 55.56 | 2 | 0.8 | 1.4 |
| | ELE3603 | POWER DEVICES AND CIRCUITS | 9 | 11.11 | 1 | 0.6 | 100 | 3 | 1.2 | 1.8 |
| | ELE3604 | FOUNDATION OF NANO ELECTRONICS | 9 | 22.22 | 1 | 0.6 | 100 | 3 | 1.2 | 1.8 |
| | ELE3605 | MATHEMATICAL METHODS AND CIRCUIT SIMULATION USING MATLAB | 9 | 22.22 | 1 | 0.6 | 100 | 3 | 1.2 | 1.8 |
| | ELE3606 | INDUSTRIAL AUTOMATION | 9 | 44.44 | 2 | 1.2 | 100 | 3 | 1.2 | 2.4 |
| | ELE3607 | ELECTRONICS PRACTICAL - I | 9 | 55.56 | 2 | 1.2 | 100 | 3 | 1.2 | 2.4 |
| | ELE3608 | ELECTRONICS PRACTICAL – II | 9 | 55.56 | 2 | 1.2 | 100 | 3 | 1.2 | 2.4 |
| | ELE3609 | ELECTRONICS PRACTICAL – III (PROJECT) | 9 | 55.56 | 2 | 1.2 | 100 | 3 | 1.2 | 2.4 |
| | | | | | | | | | | |



| | Total | 162 | 699.99 | 26 | 15.6 | 1755.56 | 53 | 21.2 | 36.8 |
|--|---------|-----|--------|------|------|---------|------|------|------|
| | Average | 9 | 38.89 | 1.44 | 0.87 | 97.53 | 2.94 | 1.18 | 2.04 |



Where: ESE: End Semester Examination; CIA: Continuous Internal Assessment,



| | Levels of End Semester Examination | | | | | | |
|---------|-----------------------------------------------------------------|--|--|--|--|--|--|
| Level 1 | Below 40 % of students scoring more than average marks | | | | | | |
| Level 2 | Level 2 40-59.99 % of students scored more than average marks | | | | | | |
| Level 3 | Level 3 60 % and above students scoring more than average marks | | | | | | |
| | Levels of Continuous Internal Assessment | | | | | | |
| Level 1 | Below 40 % of students scoring more than average marks | | | | | | |
| Level 2 | 40-59.99 % of students scoring more than average marks | | | | | | |
| Level 3 | 60 % and above students scoring more than average marks | | | | | | |

| Average Attainment by Direct Method | Average Attainment by Indirect Method | 70% of Average Attainment by direct method | 30 % of Average Attainment by indirect method | Average | Attainment Level |
|-------------------------------------------|---------------------------------------------|-----------------------------------------------------|-----------------------------------------------------|---------|------------------|
| 2.04 | 3 | 1.43 | 0.9 | 2.33 | 4 |

| Program Outcome Level | Target Attainment |
|--------------------------|----------------------|
| Level 1 | 0.5 - 1.0 |
| Level 2 | 1.0 - 1.5 |
| Level 3 | 1.5 - 2.0 |
| Level 4 | 2.0 - 2.5 |
| Level 5 | 2.5 - 3.0 |



Department of Electronics

Post Graduate Program : M.Sc.Electronics

Attainment of Course Outcomes (Direct Attainment) for Academic Year 2023 - 2024

| Sem | Course Code | Course Title | Total No.of Students | % of Students above 60 % in ESE | Level of Attainment ESE | | % of Students above 60 % in CIA | Level of Attain ment CIA | 40 % Attainment Level in CIA exam (II) | Attain ment of Course (I+II) |
|-----|----------------|-----------------------------------------------------------------|-------------------------|---------------------------------------------|-------------------------------|------|------------------------------------------|-----------------------------------|----------------------------------------------------|---------------------------------------|
| III | PSEL231 | ADVANCED COMMUNICATION ELECTRONICS | 14 | 14.29 | 1 | 0.6 | 100 | 3 | 1.2 | 1.8 |
| | PSEL232 | ADVANCED EMBEDDED SYSTEMS | 14 | 14.29 | 1 | 0.6 | 100 | 3 | 1.2 | 1.8 |
| | PSEL233 | DIGITAL SIGNAL PROCESSING | 14 | 7.14 | 1 | 0.6 | 71.43 | 3 | 1.2 | 1.8 |
| | PSEL234 | PROGRAMMABLE LOGIC CONTROLLERS AND SUPERVISORY CONTROL AND DATA | 14 | 28.57 | 1 | 0.6 | 71.43 | 3 | 1.2 | 1.8 |
| | PSEL235 | ACQUISITION PRACTICAL PAPER-V | 14 | 92.86 | 3 | 1.8 | 100 | 3 | 1.2 | 3 |
| | PSEL236 | PRACTICAL PAPER-VI | 14 | 71.43 | 3 | 1.8 | 71.43 | 3 | 1.2 | 3 |
| IV | PSEL241 | CONTROL SYSTEM | 14 | 28.57 | 1 | 0.6 | 100 | 3 | 1.2 | 1.8 |
| | PSEL242 | ADVANCED POWER ELECTRONICS | 14 | 100 | 3 | 1.8 | 100 | 3 | 1.2 | 3 |
| | PSEL243 | FUNDAMENTALS OF ARTIFICIAL INTELLIGENCE | 14 | 21.43 | 1 | 0.6 | 100 | 3 | 1.2 | 1.8 |
| | PSEL244 | WIRELESS SENSOR NETWORK | 14 | 21.43 | 1 | 0.6 | 92.86 | 3 | 1.2 | 1.8 |
| | PSEL245 | PROJECT | 14 | 64.29 | 3 | 1.8 | 100 | 3 | 1.2 | 3 |
| | | Total | 154 | 364.3 | 16 | 9.6 | 1007.15 | 33 | 13.2 | 22.8 |
| | | Average | 14 | 33.12 | 1.45 | 0.87 | 91.56 | 3 | 1.2 | 2.07 |



Where: ESE: End Semester Examination; CIA: Continuous Internal Assessment,

Website - www.tccollege.org

| | Levels of End Semester Examination | | | | |
|---------|-----------------------------------------------------------------|--|--|--|--|
| Level 1 | Below 40 % of students scoring more than average marks | | | | |
| Level 2 | Level 2 40-59.99 % of students scored more than average marks | | | | |
| Level 3 | Level 3 60 % and above students scoring more than average marks | | | | |
| | Levels of Continuous Internal Assessment | | | | |
| Level 1 | Below 40 % of students scoring more than average marks | | | | |
| Level 2 | 40-59.99 % of students scoring more than average marks | | | | |
| Level 3 | 60 % and above students scoring more than average marks | | | | |

| Average Attainment by Direct Method | Average Attainment by Indirect Method | 70% of Average Attainment by direct method | 30 % of Average Attainment by indirect method | Average | Attainment Level |
|-------------------------------------------|---------------------------------------------|-----------------------------------------------------|-----------------------------------------------------|---------|------------------|
| 2.07 | 3 | 1.45 | 0.9 | 2.35 | 4 |

| Program Outcome Level | Target Attainment |
|--------------------------|----------------------|
| Level 1 | 0.5 - 1.0 |
| Level 2 | 1.0 - 1.5 |
| Level 3 | 1.5 - 2.0 |
| Level 4 | 2.0 - 2.5 |
| Level 5 | 2.5 - 3.0 |



Department of English

Under Graduate Program : B.A.English

Attainment of Course Outcomes (Direct Attainment) for Academic Year 2023 - 2024

| Sem | Course Code | Course Title | Total No.of Students | % of Students above 60 % in ESE | Level of Attainment ESE | 60 % Attainment Level in end⊪term exam (I) | % of Students above 60 % in CIA | | 40 % Attainment Level in CIA exam (II) | Attain ment of Course (I+II) |
|-----|----------------|---------------------------------------------------|-------------------------|---------------------------------------------|-------------------------------|--------------------------------------------------------|------------------------------------------|------|----------------------------------------------------|---------------------------------------|
| V | ENGCO3501 | COMPULSORY ENGLISH | 157 | 3.82 | 1 | 0.6 | 43.31 | 2 | 0.8 | 1.4 |
| | ENGGEN3502 | ADVANCED STUDY OF ENGLISH LANGUAGE AND LITERATURE | 5 | 60 | 3 | 1.8 | 40 | 2 | 0.8 | 2.6 |
| | ENGSPL3503 | APPRECIATING NOVEL | 4 | 50 | 2 | 1.2 | 75 | 3 | 1.2 | 2.4 |
| | ENGSPL3504 | INTRODUCTION TO LITERARY CRITICISM | 4 | 50 | 2 | 1.2 | 50 | 2 | 0.8 | 2 |
| VI | ENGCO3601 | COMPULSORY ENGLISH | 157 | 7.01 | 1 | 0.6 | 74.52 | 3 | 1.2 | 1.8 |
| | ENGGE3602 | ADVANCED STUDY OF ENGLISHLANGUAGE AND LITERATURE | 5 | 60 | 3 | 1.8 | 100 | 3 | 1.2 | 3 |
| | ENGSPL3603 | APPRECIATING NOVEL | 4 | 50 | 2 | 1.2 | 100 | 3 | 1.2 | 2.4 |
| | ENGSPL3604 | INTRODUCTION TO LITERARY CRITICISM | 4 | 50 | 2 | 1.2 | 100 | 3 | 1.2 | 2.4 |
| | | Total | 340 | 330.83 | 16 | 9.6 | 582.83 | 21 | 8.4 | 18 |
| | | Average | 42.5 | 41.35 | 2 | 1.2 | 72.85 | 2.62 | 1.05 | 2.25 |



Where: ESE: End Semester Examination; CIA: Continuous Internal Assessment,

| | Levels of End Semester Examination | | | | |
|---------|---------------------------------------------------------------|--|--|--|--|
| Level 1 | Below 40 % of students scoring more than average marks | | | | |
| Level 2 | Level 2 40-59.99 % of students scored more than average marks | | | | |
| Level 3 | 60 % and above students scoring more than average marks | | | | |
| | Levels of Continuous Internal Assessment | | | | |
| Level 1 | Below 40 % of students scoring more than average marks | | | | |
| Level 2 | 40-59.99 % of students scoring more than average marks | | | | |
| Level 3 | 60 % and above students scoring more than average marks | | | | |

| Average Attainment by Direct Method | Average Attainment by Indirect Method | 70% of Average Attainment by direct method | 30 % of Average Attainment by indirect method | Average | Attainment Level |
|-------------------------------------------|---------------------------------------------|-----------------------------------------------------|-----------------------------------------------------|---------|------------------|
| 2.25 | 3 | 1.58 | 0.9 | 2.48 | 4 |

| Program Outcome Level | Target Attainment | |
|--------------------------|----------------------|---|
| Level 1 | 0.5 - 1.0 | |
| Level 2 | 1.0 - 1.5 | |
| Level 3 | 1.5 - 2.0 | |
| Level 4 | 2.0 - 2.5 | |
| Level 5 | 2.5 - 3.0 | Ň |

Department of English

Post Graduate Program : M.A.English

Attainment of Course Outcomes (Direct Attainment) for Academic Year 2023 - 2024

| Sem | Course Code | Course Title | Total No.of Students | % of Students above 60 % in ESE | Level of Attainment ESE | Level in | % of Students above 60 % in CIA | Level of Attain ment CIA | 40 % Attainment Level in CIA exam (II) | Attain ment of Course (I+II) |
|-----|----------------|---------------------------------------------|-------------------------|---------------------------------------------|-------------------------------|----------|------------------------------------------|-----------------------------------|----------------------------------------------------|---------------------------------------|
| ш | PAEN231 | INDIAN WRITINGS IN ENGLISH-I | 11 | 45.45 | 2 | 1.2 | 90.91 | 3 | 1.2 | 2.4 |
| | PAEN232 | ENGLISH LANGUAGE AND LITERATURE TEACHING-I | 11 | 63.64 | 3 | 1.8 | 54.55 | 2 | 0.8 | 2.6 |
| | PAEN233 | DRAMA IN ENGLISH-I | 11 | 36.36 | 1 | 0.6 | 63.64 | 3 | 1.2 | 1.8 |
| | PAEN234 | AMERICAN LITERATURE-I | 11 | 45.45 | 2 | 1.2 | 90.91 | 3 | 1.2 | 2.4 |
| | PAENSEC1 | RESEARCH METHODOLOGY IN ENGLISH-I | 11 | 100 | 3 | 1.8 | 100 | 3 | 1.2 | 3 |
| | PAENSEC2 | RESEARCH METHODOLOGY IN ENGLISH-II | 11 | 81.82 | 3 | 1.8 | 100 | 3 | 1.2 | 3 |
| IV | PAEN241 | INDIAN WRITINGS IN ENGLISH-II | 11 | 72.73 | 3 | 1.8 | 63.64 | 3 | 1.2 | 3 |
| | PAEN242 | ENGLISH LANGUAGE AND LITERATURE TEACHING-II | 11 | 81.82 | 3 | 1.8 | 72.73 | 3 | 1.2 | 3 |
| | PAEN243 | DRAMA IN ENGLISH-II | 11 | 18.18 | 1 | 0.6 | 90.91 | 3 | 1.2 | 1.8 |
| | PAEN244 | AMERICAN LITERATURE-II | 11 | 54.55 | 2 | 1.2 | 54.55 | 2 | 0.8 | 2 |
| | PAENRP | RESEARCH PROJECT | 11 | 45.45 | 2 | 1.2 | 72.73 | 3 | 1.2 | 2.4 |
| | PAENSEC3 | RESEARCH METHODOLOGY IN ENGLISH-III | 11 | 90.91 | 3 | 1.8 | 81.82 | 3 | 1.2 | 3 |
| | PAENSEC4 | RESEARCH METHODOLOGY IN ENGLISH-IV | 11 | 72.73 | 3 | 1.8 | 45.45 | 2 | 0.8 | 2.6 |
| | | Total | 143 | 809.09 | 31 | 18.6 | 981.84 | 36 | 14.4 | 33 |
| | | Average | 11 | 62.24 | 2.38 | 1.43 | 75.53 | 2.77 | 1.11 | 2.54 |



Where: ESE: End Semester Examination; CIA: Continuous Internal Assessment,

Website - www.tccollege.org



| | Levels of End Semester Examination | | | | |
|---------|-----------------------------------------------------------------|--|--|--|--|
| Level 1 | Below 40 % of students scoring more than average marks | | | | |
| Level 2 | Level 2 40-59.99 % of students scored more than average marks | | | | |
| Level 3 | Level 3 60 % and above students scoring more than average marks | | | | |
| | Levels of Continuous Internal Assessment | | | | |
| Level 1 | Below 40 % of students scoring more than average marks | | | | |
| Level 2 | 40-59.99 % of students scoring more than average marks | | | | |
| Level 3 | 60 % and above students scoring more than average marks | | | | |

| Average Attainment by Direct Method | Average Attainment by Indirect Method | 70% of Average Attainment by direct method | 30 % of Average Attainment by indirect method | Average | Attainment Level |
|-------------------------------------------|---------------------------------------------|-----------------------------------------------------|-----------------------------------------------------|---------|------------------|
| 2.54 | 3 | 1.78 | 0.9 | 2.68 | 5 |

| Program Outcome Level | Target Attainment | |
|--------------------------|----------------------|------|
| Level 1 | 0.5 - 1.0 | |
| Level 2 | 1.0 - 1.5 | HA |
| Level 3 | 1.5 - 2.0 | NV B |
| Level 4 | 2.0 - 2.5 | B |
| Level 5 | 2.5 - 3.0 | |



Department of Geography

Under Graduate Program : B.A.Geography

Attainment of Course Outcomes (Direct Attainment) for Academic Year 2023 - 2024

| Sem | Course Code | Course Title | Total No.of Students | % of Students above 60 % in ESE | Level of Attainment ESE | | % of Students above 60 % in CIA | | 40 % Attainment Level in CIA exam (II) | Attain ment of Course (I+II) |
|-----|----------------|-----------------------------------------|-------------------------|---------------------------------------------|-------------------------------|-----|------------------------------------------|----|----------------------------------------------------|---------------------------------------|
| V | GEOGEN3501 | GEOGRAPHY OF TOURISM-I | 55 | 69.09 | 3 | 1.8 | 76.36 | 3 | 1.2 | 3 |
| | GEOSPL3502 | PHYSICAL GEOGRAPHY OF INDIA | 21 | 38.1 | 1 | 0.6 | 85.71 | 3 | 1.2 | 1.8 |
| | GEOSPL3503 | PRACTICAL IN MAP READING AND MAP MAKING | 21 | 85.71 | 3 | 1.8 | 90.48 | 3 | 1.2 | 3 |
| VI | GEOGEN3601 | GEOGRAPHY OF TOURISM-II | 55 | 56.36 | 2 | 1.2 | 72.73 | 3 | 1.2 | 2.4 |
| | GEOSPL3602 | HUMAN GEOGRAPHY OF INDIA | 21 | 52.38 | 2 | 1.2 | 80.95 | 3 | 1.2 | 2.4 |
| | GEOSPL3603 | PRACTICAL IN STATISTICAL TECHNIQUES | 21 | 100 | 3 | 1.8 | 90.48 | 3 | 1.2 | 3 |
| | | Total | 194 | 401.64 | 14 | 8.4 | 496.71 | 18 | 7.2 | 15.6 |
| | | Average | 32.33 | 66.94 | 2.33 | 1.4 | 82.79 | 3 | 1.2 | 2.6 |



Where: ESE: End Semester Examination; CIA: Continuous Internal Assessment,

| | Levels of End Semester Examination | | | | | |
|---------|-----------------------------------------------------------------|--|--|--|--|--|
| Level 1 | I 1 Below 40 % of students scoring more than average marks | | | | | |
| Level 2 | Level 2 40-59.99 % of students scored more than average marks | | | | | |
| Level 3 | Level 3 60 % and above students scoring more than average marks | | | | | |
| | Levels of Continuous Internal Assessment | | | | | |
| Level 1 | Below 40 % of students scoring more than average marks | | | | | |
| Level 2 | 40-59.99 % of students scoring more than average marks | | | | | |
| Level 3 | 60 % and above students scoring more than average marks | | | | | |

| Average Attainment by Direct Method | Average Attainment by Indirect Method | 70% of Average Attainment by direct method | 30 % of Average Attainment by indirect method | Average | Attainment Level |
|-------------------------------------------|---------------------------------------------|-----------------------------------------------------|-----------------------------------------------------|---------|------------------|
| 2.6 | 3 | 1.82 | 0.9 | 2.72 | 5 |

| Program Outcome Level | Target Attainment | |
|--------------------------|----------------------|----------|
| Level 1 | 0.5 - 1.0 | |
| Level 2 | 1.0 - 1.5 | CHATURCA |
| Level 3 | 1.5 - 2.0 | BARAMA |
| Level 4 | 2.0 - 2.5 | 413 10 |
| Level 5 | 2.5 - 3.0 | 2 * PUN |

Department of Geography

Post Graduate Program : M.A.Geography

Attainment of Course Outcomes (Direct Attainment) for Academic Year 2023 - 2024

| Sem | Course Code | Course Title | Total No.of Students | % of Students above 60 % in ESE | Level of Attainment ESE | 60 % Attainment Level in endïterm exam (I) | % of Students above 60 % in CIA | Level of Attain ment CIA | 40 % Attainment Level in CIA exam (II) | Attain ment of Course (I+II) |
|-----|----------------|------------------------------------|-------------------------|---------------------------------------------|-------------------------------|--------------------------------------------------------|------------------------------------------|-----------------------------------|----------------------------------------------------|---------------------------------------|
| Ш | PAGG231 | GEO INFORMATICS-II | 4 | 100 | 3 | 1.8 | 100 | 3 | 1.2 | 3 |
| | PAGG232 | RESEARCH METHODOLOGY | 4 | 75 | 3 | 1.8 | 100 | 3 | 1.2 | 3 |
| | PAGG233 | AGRO METEOROLOGY | 4 | 100 | 3 | 1.8 | 100 | 3 | 1.2 | 3 |
| | PAGG234 | PRACTICAL IN GIS | 4 | 100 | 3 | 1.8 | 100 | 3 | 1.2 | 3 |
| | PAGG235 | WATERSHED MANAGEMENT | 4 | 100 | 3 | 1.8 | 100 | 3 | 1.2 | 3 |
| | PAGG236B | PRACTICAL IN CLIMATLOGY | 4 | 100 | 3 | 1.8 | 100 | 3 | 1.2 | 3 |
| | PAGGSEC1 | ADVANCED TECHNIQUESIN GOOGLE EARTH | 4 | 100 | 3 | 1.8 | 100 | 3 | 1.2 | 3 |
| IV | PAGG241 | GEOGRAPHY OF INDIA | 4 | 100 | 3 | 1.8 | 100 | 3 | 1.2 | 3 |
| | PAGG242 | OCEANOGRAPHY | 4 | 100 | 3 | 1.8 | 100 | 3 | 1.2 | 3 |
| | PAGG243 | GEOGRAPHICAL THOUGHTS | 4 | 100 | 3 | 1.8 | 100 | 3 | 1.2 | 3 |
| | PAGG244 | GEOGRAPHY OF SOILS | 4 | 100 | 3 | 1.8 | 100 | 3 | 1.2 | 3 |
| | PAGG245 | PRACTICAL IN REMOTE SENSING | 4 | 100 | 3 | 1.8 | 100 | 3 | 1.2 | 3 |
| | PAGG246 | DISSERTATION | 4 | 100 | 3 | 1.8 | NA | NA | NA | 1.8 |
| | PAGGSEC2 | ADVANCED TECHNIQUESIN GOOGLE MAP | 4 | 100 | 3 | 1.8 | 100 | 3 | 1.2 | 3 |
| | | Total | 56 | 1375 | 42 | 25.2 | 1300 | 39 | 15.6 | 40.8 |
| | | Average | 4 | 98.21 | 3 | 1.8 | 92.86 | 2.79 | 1.11 | 2.91 |



Where: ESE: End Semester Examination; CIA: Continuous Internal Assessment,

| | Levels of End Semester Examination | | | | | |
|---------|-----------------------------------------------------------------|--|--|--|--|--|
| Level 1 | I 1 Below 40 % of students scoring more than average marks | | | | | |
| Level 2 | Level 2 40-59.99 % of students scored more than average marks | | | | | |
| Level 3 | Level 3 60 % and above students scoring more than average marks | | | | | |
| | Levels of Continuous Internal Assessment | | | | | |
| Level 1 | Below 40 % of students scoring more than average marks | | | | | |
| Level 2 | 40-59.99 % of students scoring more than average marks | | | | | |
| Level 3 | 60 % and above students scoring more than average marks | | | | | |

| Average Attainment by Direct Method | Average Attainment by Indirect Method | 70% of Average Attainment by direct method | 30 % of Average Attainment by indirect method | Average | Attainment Level |
|-------------------------------------------|---------------------------------------------|-----------------------------------------------------|-----------------------------------------------------|---------|------------------|
| 2.91 | 3 | 2.04 | 0.9 | 2.94 | 5 |

| Program Outcome Level | Target Attainment | |
|--------------------------|----------------------|---------|
| Level 1 | 0.5 - 1.0 | |
| Level 2 | 1.0 - 1.5 | CHATURC |
| Level 3 | 1.5 - 2.0 | BARAM |
| Level 4 | 2.0 - 2.5 | 413 10 |
| Level 5 | 2.5 - 3.0 | 3 * PUN |

0

Under Graduate Program : B.A.Hindi

Attainment of Course Outcomes (Direct Attainment) for Academic Year 2023 - 2024

| Sem | Course Code | Course Title | Total No.of Students | % of Students above 60 % in ESE | Level of Attainment ESE | 1 | % of Students above 60 % in CIA | ment | 40 % Attainment Level in CIA exam (II) | Attain ment of Course (I+II) |
|-----|----------------|-------------------------|-------------------------|---------------------------------------------|-------------------------------|-----|------------------------------------------|------|----------------------------------------------------|---------------------------------------|
| V | HINGEN3501 | HINDI SAMANYA | 18 | 22.22 | 1 | 0.6 | 94.44 | 3 | 1.2 | 1.8 |
| | HINSPL3502 | HINDI SAHITYA KA ITIHAS | 6 | 16.67 | 1 | 0.6 | 100 | 3 | 1.2 | 1.8 |
| | HINSPL3503 | HINDI BHASHA KA VIKAS | 6 | 66.67 | 3 | 1.8 | 100 | 3 | 1.2 | 3 |
| VI | HINGEN3601 | HINDI SAMANYA | 18 | 50 | 2 | 1.2 | 94.44 | 3 | 1.2 | 2.4 |
| | HINSPL3602 | HINDI SAHITYA KA ITIHAS | 6 | 100 | 3 | 1.8 | 100 | 3 | 1.2 | 3 |
| | HINSPL3603 | HINDI BHASHA KA VIKAS | 6 | 33.33 | 1 | 0.6 | 100 | 3 | 1.2 | 1.8 |
| | | Total | 60 | 188.89 | 8 | 4.8 | 588.88 | 18 | 7.2 | 12 |
| | | Average | 10 | 31.48 | 1.33 | 0.8 | 98.15 | 3 | 1.2 | 2 |



Where: ESE: End Semester Examination; CIA: Continuous Internal Assessment,

| | Levels of End Semester Examination | | | | | |
|---------|-----------------------------------------------------------------|--|--|--|--|--|
| Level 1 | evel 1 Below 40 % of students scoring more than average marks | | | | | |
| Level 2 | Level 2 40-59.99 % of students scored more than average marks | | | | | |
| Level 3 | Level 3 60 % and above students scoring more than average marks | | | | | |
| | Levels of Continuous Internal Assessment | | | | | |
| Level 1 | Below 40 % of students scoring more than average marks | | | | | |
| Level 2 | 40-59.99 % of students scoring more than average marks | | | | | |
| Level 3 | 60 % and above students scoring more than average marks | | | | | |

| Average Attainment by Direct Method | Average Attainment by Indirect Method | 70% of Average Attainment by direct method | 30 % of Average Attainment by indirect method | Average | Attainment Level |
|-------------------------------------------|---------------------------------------------|-----------------------------------------------------|-----------------------------------------------------|---------|------------------|
| 2 | 3 | 1.4 | 0.9 | 2.3 | 4 |

| Program Outcome Level | Target Attainment | |
|--------------------------|----------------------|---|
| Level 1 | 0.5 - 1.0 | |
| Level 2 | 1.0 - 1.5 | |
| Level 3 | 1.5 - 2.0 | |
| Level 4 | 2.0 - 2.5 | |
| Level 5 | 2.5 - 3.0 | Ň |

0

Department of Hindi

Post Graduate Program : M.A.Hindi

Attainment of Course Outcomes (Direct Attainment) for Academic Year 2023 - 2024

| Sem | Course Code | Course Title | Total No.of Students | % of Students above 60 % in ESE | Level of Attainment ESE | I see al los | % of Students above 60 % in CIA | Level of Attain ment CIA | 40 % Attainment Level in CIA exam (II) | Attain ment of Course (I+II) |
|-----|----------------|-----------------------------------------------------|-------------------------|---------------------------------------------|-------------------------------|--------------|------------------------------------------|-----------------------------------|----------------------------------------------------|---------------------------------------|
| | PAHN231 | ADHUNIK KAVYA-1 | 6 | 83.33 | 3 | 1.8 | 100 | 3 | 1.2 | 3 |
| | PAHN232 | BHASHA VIDNYAN | 6 | 83.33 | 3 | 1.8 | 100 | 3 | 1.2 | 3 |
| | PAHN233 | HINDI SAHITYA KA ITIHAS | 6 | 83.33 | 3 | 1.8 | 100 | 3 | 1.2 | 3 |
| | PAHN234 | ADHUNIK HINDI ALOCHANA | 6 | 100 | 3 | 1.8 | 100 | 3 | 1.2 | 3 |
| | PAHNSEC1 | ANUVAD: SWAROOP EVAM VYAVAHAR | 6 | 100 | 3 | 1.8 | 100 | 3 | 1.2 | 3 |
| | PAHNSEC2 | NIVEDAN KAUSHALY : SWARUP EVAM VYAVHAR | 6 | 100 | 3 | 1.8 | 100 | 3 | 1.2 | 3 |
| IV | PAHN241 | VISHESH STAR: ADHUNIK KAVYA-2 | 6 | 83.33 | 3 | 1.8 | 100 | 3 | 1.2 | 3 |
| | PAHN242 | VISHESH STAR: BHASAH VIDNYAN | 6 | 100 | 3 | 1.8 | 100 | 3 | 1.2 | 3 |
| | PAHN243 | VISHESH STAR: HINDI SAHITYA KA ITIHAS (ADHUNIK KAL) | 6 | 100 | 3 | 1.8 | 100 | 3 | 1.2 | 3 |
| | PAHN244A | VISHESH STAR: VAIKALPIK : LOKSAHITYA | 6 | 100 | 3 | 1.8 | 100 | 3 | 1.2 | 3 |
| | PAHNRP | RESERCH PROJECT | 6 | 100 | 3 | 1.8 | 100 | 3 | 1.2 | 3 |
| | PAHNSEC3 | ANUVAD: PRATYAKSH VYAVHAR | 6 | 100 | 3 | 1.8 | 100 | 3 | 1.2 | 3 |
| | PAHNSEC4 | NIVEDAN KAUSHAL:PRATYAKSH VYAVHAR | 6 | 100 | 3 | 1.8 | 100 | 3 | 1.2 | 3 |
| | | Total | 78 | 1233.32 | 39 | 23.4 | 1300 | 39 | 15.6 | 39 |
| | | Average | 6 | 94.87 | 3 | 1.8 | 100 | 3 | 1.2 | 3 |



Where: ESE: End Semester Examination; CIA: Continuous Internal Assessment,

| | Levels of End Semester Examination | | | | | |
|---------|-----------------------------------------------------------------|--|--|--|--|--|
| Level 1 | 1 Below 40 % of students scoring more than average marks | | | | | |
| Level 2 | Level 2 40-59.99 % of students scored more than average marks | | | | | |
| Level 3 | Level 3 60 % and above students scoring more than average marks | | | | | |
| | Levels of Continuous Internal Assessment | | | | | |
| Level 1 | Below 40 % of students scoring more than average marks | | | | | |
| Level 2 | 40-59.99 % of students scoring more than average marks | | | | | |
| Level 3 | 60 % and above students scoring more than average marks | | | | | |

| Average Attainment by Direct Method | Average Attainment by Indirect Method | 70% of Average Attainment by direct method | 30 % of Average Attainment by indirect method | Average | Attainment Level |
|-------------------------------------------|---------------------------------------------|-----------------------------------------------------|-----------------------------------------------------|---------|------------------|
| 3 | 3 | 2.1 | 0.9 | 3 | 5 |

| Program Outcome Level | Target Attainment | |
|--------------------------|----------------------|--|
| Level 1 | 0.5 - 1.0 | |
| Level 2 | 1.0 - 1.5 | |
| Level 3 | 1.5 - 2.0 | |
| Level 4 | 2.0 - 2.5 | |
| Level 5 | 2.5 - 3.0 | |



Department of History

Under Graduate Program : B.A.History

Attainment of Course Outcomes (Direct Attainment) for Academic Year 2023 - 2024

| Sem | Course Code | Course Title | Total No.of Students | % of Students above 60 % in ESE | Level of Attainment ESE | 60 % Attainment Level in endïterm exam (I) | % of Students above 60 % in CIA | ment | 40 % Attainment Level in CIA exam (II) | Attain ment of Course (I+II) |
|-----|----------------|----------------------------------------------------------|-------------------------|---------------------------------------------|-------------------------------|--------------------------------------------------------|------------------------------------------|------|----------------------------------------------------|---------------------------------------|
| V | HISGEN3501 | HISTORY OF THE WORLD IN 20TH CENTURY (1914-1992) PART I | 64 | 3.12 | 1 | 0.6 | 79.69 | 3 | 1.2 | 1.8 |
| | HISSPL3502 | INTRODUCTION TO HISTORY PART I | 16 | 12.5 | 1 | 0.6 | 100 | 3 | 1.2 | 1.8 |
| | HISSPL3503 | HISTORY OF ASIA IN 20TH CENTURY (1914-1992) PART I | 16 | 43.75 | 2 | 1.2 | 100 | 3 | 1.2 | 2.4 |
| VI | HISGEN3601 | HISTORY OF THE WORLD IN 20TH CENTURY (1914-1992) PART II | 64 | 14.06 | 1 | 0.6 | 78.12 | 3 | 1.2 | 1.8 |
| | HISSPL3602 | INTRODUCTION TO HISTORY PART II | 16 | 68.00 | 3 | 1.8 | 100 | 3 | 1.2 | 3 |
| | HISSPL3603 | HISTORY OF ASIA IN 20TH CENTURY (1914-1992) PART II | 16 | 37.5 | 1 | 0.6 | 100 | 3 | 1.2 | 1.8 |
| | | Total | 192 | 110.93 | 6 | 3.6 | 557.81 | 18 | 7.2 | 10.8 |
| | | Average | 32 | 18.49 | 1 | 0.6 | 92.97 | 3 | 1.2 | 1.8 |



Where: ESE: End Semester Examination; CIA: Continuous Internal Assessment,

| | Levels of End Semester Examination | | | | | |
|---------|-----------------------------------------------------------------|--|--|--|--|--|
| Level 1 | vel 1 Below 40 % of students scoring more than average marks | | | | | |
| Level 2 | Level 2 40-59.99 % of students scored more than average marks | | | | | |
| Level 3 | Level 3 60 % and above students scoring more than average marks | | | | | |
| | Levels of Continuous Internal Assessment | | | | | |
| Level 1 | Below 40 % of students scoring more than average marks | | | | | |
| Level 2 | 40-59.99 % of students scoring more than average marks | | | | | |
| Level 3 | 60 % and above students scoring more than average marks | | | | | |

| Average Attainment by Direct Method | Average Attainment by Indirect Method | 70% of Average Attainment by direct method | 30 % of Average Attainment by indirect method | Average | Attainment Level |
|-------------------------------------------|---------------------------------------------|-----------------------------------------------------|-----------------------------------------------------|---------|------------------|
| 1.8 | 3 | 1.26 | 0.9 | 2.16 | 4 |

| Program Outcome Level | Target Attainment | |
|--------------------------|----------------------|------|
| Level 1 | 0.5 - 1.0 | |
| Level 2 | 1.0 - 1.5 | CHAT |
| Level 3 | 1.5 - 2.0 | R BA |
| Level 4 | 2.0 - 2.5 | AR |
| Level 5 | 2.5 - 3.0 | 121 |



Department of History

Post Graduate Program : M.A.History

Attainment of Course Outcomes (Direct Attainment) for Academic Year 2023 - 2024

| Sem | Course Code | Course Title | Total No.of Students | % of Students above 60 % in ESE | Level of Attainment ESE | 60 % Attainment Level in endīterm exam (I) | % of Students above 60 % in CIA | Level of Attain ment CIA | 40 % Attainment Level in CIA exam (II) | Attain ment of Course (I+II) |
|-----|----------------|-----------------------------------------------------|-------------------------|---------------------------------------------|-------------------------------|--------------------------------------------------------|------------------------------------------|-----------------------------------|----------------------------------------------------|---------------------------------------|
| III | PAHS231 | BRITISH ADMINISTRATIVE POLICIES IN INDIA | 21 | 42.86 | 2 | 1.2 | 52.38 | 2 | 0.8 | 2 |
| | PAHS232 | INTELLECTUAL HISTORY OF MODERN WORLD | 21 | 33.33 | 1 | 0.6 | 38.1 | 1 | 0.4 | 1 |
| | PAHS233 | ECONOMIC HISTORY OF THE MODERN INDIA | 21 | 42.86 | 2 | 1.2 | 33.33 | 1 | 0.4 | 1.6 |
| | PAHS234 | ANCIENT AND MEDIEVAL CIVILIZATION OF THE WORLD | 21 | 28.57 | 1 | 0.6 | 95.24 | 3 | 1.2 | 1.8 |
| | PAHSSEC1 | RESEARCH PAPER WRITING | 21 | 71.43 | 3 | 1.8 | 76.19 | 3 | 1.2 | 3 |
| | PAHSSEC2 | Yoga : History and Practice | 21 | 47.62 | 2 | 1.2 | 52.38 | 2 | 0.8 | 2 |
| IV | PAHS241 | MODERN MAHARASHTRA : A HISTORY OF IDEAS (1818-1960) | 21 | 23.81 | 1 | 0.6 | 76.19 | 3 | 1.2 | 1.8 |
| | PAHS242 | DEBATES IN INDIAN HISTORIOGRAPHY | 21 | 19.05 | 1 | 0.6 | 52.38 | 2 | 0.8 | 1.4 |
| | PAHS243 | WORLD AFTER WORLD WAR-II (1945-2000) | 21 | 19.05 | 1 | 0.6 | 52.38 | 2 | 0.8 | 1.4 |
| | PAHS244 | HISTORY OF MODERN INDIA (1857-1971) | 21 | 28.57 | 1 | 0.6 | 57.14 | 2 | 0.8 | 1.4 |
| | PAHSRP | RESEARCH PROJECT | 21 | 95.24 | 3 | 1.8 | 52.38 | 2 | 0.8 | 2.6 |
| | PAHSSEC3 | SOUTH INDIAN ART AND ARCHITECTURE | 20 | 95 | 3 | 1.8 | 100 | 3 | 1.2 | 3 |
| | PAHSSEC4 | ARCHEOLOGY | 20 | 90 | 3 | 1.8 | 85 | 3 | 1.2 | 3 |
| | | Total | 271 | 637.39 | 24 | 14.4 | 823.09 | 29 | 11.6 | 26 |
| | | Average | 20.85 | 49.03 | 1.85 | 1.11 | 63.31 | 2.23 | 0.89 | 2 |



Where: ESE: End Semester Examination; CIA: Continuous Internal Assessment,

Website - www.tccollege.org

| | Levels of End Semester Examination | | | | | |
|---------|-----------------------------------------------------------------|--|--|--|--|--|
| Level 1 | vel 1 Below 40 % of students scoring more than average marks | | | | | |
| Level 2 | Level 2 40-59.99 % of students scored more than average marks | | | | | |
| Level 3 | Level 3 60 % and above students scoring more than average marks | | | | | |
| | Levels of Continuous Internal Assessment | | | | | |
| Level 1 | Below 40 % of students scoring more than average marks | | | | | |
| Level 2 | 40-59.99 % of students scoring more than average marks | | | | | |
| Level 3 | 60 % and above students scoring more than average marks | | | | | |

| Average Attainment by Direct Method | Average Attainment by Indirect Method | 70% of Average Attainment by direct method | 30 % of Average Attainment by indirect method | Average | Attainment Level |
|-------------------------------------------|---------------------------------------------|-----------------------------------------------------|-----------------------------------------------------|---------|------------------|
| 2 | 3 | 1.4 | 0.9 | 2.3 | 4 |

| Program Outcome Level | Target Attainment | |
|--------------------------|----------------------|---|
| Level 1 | 0.5 - 1.0 | |
| Level 2 | 1.0 - 1.5 | 1 |
| Level 3 | 1.5 - 2.0 | |
| Level 4 | 2.0 - 2.5 | |
| Level 5 | 2.5 - 3.0 | |

0

Under Graduate Program : B.A.Logic

Attainment of Course Outcomes (Direct Attainment) for Academic Year 2023 - 2024

| Sem | Course Code | Course Title | Total No.of Students | % of Students above 60 % in ESE | Level of Attainment ESE | Level in | % of Students above 60 % in CIA | ment | 40 % Attainment Level in CIA exam (II) | Attain ment of Course (I+II) |
|-----|----------------|--------------------------------------|-------------------------|---------------------------------------------|-------------------------------|----------|------------------------------------------|------|----------------------------------------------------|---------------------------------------|
| V | LOGGEN3501 | LOGIC: METHODOLOGY OF SOCIAL SCIENCE | 21 | 10.01 | 1 | 0.6 | 100 | 3 | 1.2 | 1.8 |
| VI | LOGGEN3601 | LOGIC: METHODOLOGY OF SOCIAL SCIENCE | 21 | 9.52 | 1 | 0.6 | 100 | 3 | 1.2 | 1.8 |
| | | Total | 42 | 9.52 | 1 | 0.6 | 200 | 6 | 2.4 | 3 |
| | | Average | 21 | 4.76 | 0.5 | 0.3 | 100 | 3 | 1.2 | 1.5 |



Where: ESE: End Semester Examination; CIA: Continuous Internal Assessment,

| | Levels of End Semester Examination |
|---------|---------------------------------------------------------|
| Level 1 | Below 40 % of students scoring more than average marks |
| Level 2 | 40-59.99 % of students scored more than average marks |
| Level 3 | 60 % and above students scoring more than average marks |
| | Levels of Continuous Internal Assessment |
| Level 1 | Below 40 % of students scoring more than average marks |
| Level 2 | 40-59.99 % of students scoring more than average marks |
| Level 3 | 60 % and above students scoring more than average marks |

| Average Attainment by Direct Method | Average Attainment by Indirect Method | 70% of Average Attainment by direct method | 30 % of Average Attainment by indirect method | Average | Attainment Level |
|-------------------------------------------|---------------------------------------------|-----------------------------------------------------|-----------------------------------------------------|---------|------------------|
| 1.5 | 3 | 1.05 | 0.9 | 1.95 | 3 |

| Program Outcome Level | Target Attainment | |
|--------------------------|----------------------|----------|
| Level 1 | 0.5 - 1.0 | |
| Level 2 | 1.0 - 1.5 | HATURC |
| Level 3 | 1.5 - 2.0 | BARAM |
| Level 4 | 2.0 - 2.5 | 413 10 |
| Level 5 | 2.5 - 3.0 | 3 * PHIN |

0

Under Graduate Program : B.A. Marathi

Attainment of Course Outcomes (Direct Attainment) for Academic Year 2023 - 2024

| Sem | Course Code | Course Title | Total No.of Students | % of Students above 60 % in ESE | Level of Attainment ESE | 60 % Attainment Level in end⊪term exam (I) | % of Students above 60 % in CIA | Level of Attain ment CIA | 40 % Attainment Level in CIA exam (II) | Attain ment of Course (I+II) |
|-----|----------------|--------------------------------------------|-------------------------|---------------------------------------------|-------------------------------|--------------------------------------------------------|------------------------------------------|-----------------------------------|----------------------------------------------------|---------------------------------------|
| V | MARGEN3501 | ADHUNIK MARATHI SAHITYA PRAKARANCHA ABHYAS | 52 | 26.92 | 1 | 0.6 | 88.46 | 3 | 1.2 | 1.8 |
| | MARSPL3502 | SAHITYAVICHAR | 10 | 30 | 1 | 0.6 | 60 | 3 | 1.2 | 1.8 |
| | MARSPL3503 | MARATHICHA BHASHIK ABHYAS (ETIHASIK) | 10 | 50 | 2 | 1.2 | 40 | 2 | 0.8 | 2 |
| VI | MARGEN3601 | ADHUNIK MARATHI SAHITYA PRAKARANCHA ABHYAS | 52 | 76.92 | 3 | 1.8 | 88.46 | 3 | 1.2 | 3 |
| | MARSPL3602 | SAHITYAVICHAR | 10 | 10 | 1 | 0.6 | 60 | 3 | 1.2 | 1.8 |
| | MARSPL3603 | MARATHICHA BHASHIK ABHYAS (ETIHASIK) | 10 | 70 | 3 | 1.8 | 60 | 3 | 1.2 | 3 |
| | | Total | 144 | 263.84 | 11 | 6.6 | 396.92 | 17 | 6.8 | 13.4 |
| | | Average | 24 | 43.97 | 1.83 | 1.1 | 66.15 | 2.83 | 1.13 | 2.23 |



Where: ESE: End Semester Examination; CIA: Continuous Internal Assessment,

| | Levels of End Semester Examination |
|---------|---------------------------------------------------------|
| Level 1 | Below 40 % of students scoring more than average marks |
| Level 2 | 40-59.99 % of students scored more than average marks |
| Level 3 | 60 % and above students scoring more than average marks |
| | Levels of Continuous Internal Assessment |
| Level 1 | Below 40 % of students scoring more than average marks |
| Level 2 | 40-59.99 % of students scoring more than average marks |
| Level 3 | 60 % and above students scoring more than average marks |

| Average Attainment by Direct Method | Average Attainment by Indirect Method | 70% of Average Attainment by direct method | 30 % of Average Attainment by indirect method | Average | Attainment Level |
|-------------------------------------------|---------------------------------------------|-----------------------------------------------------|-----------------------------------------------------|---------|------------------|
| 2.23 | 3 | 1.56 | 0.9 | 2.46 | 4 |

| Program Outcome Level | Target Attainment | |
|--------------------------|----------------------|----------|
| Level 1 | 0.5 - 1.0 | |
| Level 2 | 1.0 - 1.5 | CHATURCA |
| Level 3 | 1.5 - 2.0 | BARAMA |
| Level 4 | 2.0 - 2.5 | 413 10 |
| Level 5 | 2.5 - 3.0 | A PINE |

Department of Marathi

Post Graduate Program : M.A.Marathi

Attainment of Course Outcomes (Direct Attainment) for Academic Year 2023 - 2024

| Sem | Course Code | Course Title | Total No.of Students | % of Students above 60 % in ESE | Level of Attainment ESE | 60 % Attainment Level in endïterm exam (I) | % of Students above 60 % in CIA | Level of Attain ment CIA | 40 % Attainment Level in CIA exam (II) | Attain ment of Course (I+II) |
|-----|----------------|--------------------------------------------------------------|-------------------------|---------------------------------------------|-------------------------------|--------------------------------------------------------|------------------------------------------|-----------------------------------|----------------------------------------------------|---------------------------------------|
| III | PAMR231 | PRASARMADHAYME ANI SAHITAVYAVAHAR | 12 | 66.67 | 3 | 1.8 | 100 | 3 | 1.2 | 3 |
| | PAMR232 | SAHITYA: SAMIKSHA VA SANSHODHAN | 12 | 83.33 | 3 | 1.8 | 100 | 3 | 1.2 | 3 |
| | PAMR233 | VISHESH LEKHAKACHA ABHYAS (AADHUNIK) LEKHAK: DR. SADANAND | 12 | 75 | 3 | 1.8 | 100 | 3 | 1.2 | 3 |
| | PAMR234 | DESHMUKH VAICHARIK SAHITYA | 12 | 75 | 3 | 1.8 | 91.67 | 3 | 1.2 | 3 |
| | PAMRSEC1 | BHASHA AAVISHKARACHI RUPE-1 | 12 | 58.33 | 2 | 1.2 | 100 | 3 | 1.2 | 2.4 |
| | PAMRSEC2 | KATHA LEKHAN KOUSHALYA-1 | 12 | 41.67 | 2 | 1.2 | 100 | 3 | 1.2 | 2.4 |
| IV | PAMR241 | PRASARMADHAYME ANI SAHITAVYAVAHAR | 12 | 66.67 | 3 | 1.8 | 100 | 3 | 1.2 | 3 |
| | PAMR242 | SAHITYA SAMIKSHA VA SANSHODHAN | 12 | 75 | 3 | 1.8 | 100 | 3 | 1.2 | 3 |
| | PAMR243 | VISHESH LEKHAKACHA ABHYAS (AADHUNIK) : DR. SADANAND DESHMUKH | 12 | 91.67 | 3 | 1.8 | 100 | 3 | 1.2 | 3 |
| | PAMR244 | SAHITYACHA SAMAJIK DRUSTINE ABHYAS | 12 | 83.33 | 3 | 1.8 | 100 | 3 | 1.2 | 3 |
| | PAMRRP | RESEARCH PROJECT | 12 | 58.33 | 2 | 1.2 | 100 | 3 | 1.2 | 2.4 |
| | PAMRSEC3 | BHASHA AAVISHKARACHI RUPE-2 | 12 | 91.67 | 3 | 1.8 | 100 | 3 | 1.2 | 3 |
| | PAMRSEC4 | KATHA LEKHAN KOUSHALYA-2 | 12 | 75 | 3 | 1.8 | 100 | 3 | 1.2 | 3 |
| | | Total | 156 | 941.67 | 36 | 21.6 | 1291.67 | 39 | 15.6 | 37.2 |
| | | Average | 12 | 72.44 | 2.77 | 1.66 | 99.36 | 3 | 1.2 | 2.86 |



Where: ESE: End Semester Examination; CIA: Continuous Internal Assessment,

| | Levels of End Semester Examination | | | | |
|---------|------------------------------------------------------------|--|--|--|--|
| Level 1 | Below 40 % of students scoring more than average marks | | | | |
| Level 2 | el 2 40-59.99 % of students scored more than average marks | | | | |
| Level 3 | 60 % and above students scoring more than average marks | | | | |
| | Levels of Continuous Internal Assessment | | | | |
| Level 1 | Below 40 % of students scoring more than average marks | | | | |
| Level 2 | 40-59.99 % of students scoring more than average marks | | | | |
| Level 3 | 60 % and above students scoring more than average marks | | | | |

| Average Attainment by Direct Method | Average Attainment by Indirect Method | 70% of Average Attainment by direct method | 30 % of Average Attainment by indirect method | Average | Attainment Level |
|-------------------------------------------|---------------------------------------------|-----------------------------------------------------|-----------------------------------------------------|---------|------------------|
| 2.86 | 3 | 2 | 0.9 | 2.9 | 5 |

| Program Outcome Level | Target Attainment | |
|--------------------------|----------------------|----------|
| Level 1 | 0.5 - 1.0 | |
| Level 2 | 1.0 - 1.5 | CHATURCA |
| Level 3 | 1.5 - 2.0 | BARAMA |
| Level 4 | 2.0 - 2.5 | 413 10 |
| Level 5 | 2.5 - 3.0 | 2 * PUN |

Anekant Education Society's



Tuljaram Chaturchand College of Arts, Science & Commerce, Baramati (Autonomous)

Course and Program Outcome Attainment

Department of Mathematics

Under Graduate Program : B.Sc.Mathematics

Attainment of Course Outcomes (Direct Attainment) for Academic Year 2023 - 2024

| Sem | Course Code | Course Title | Total No.of Students | % of Students above 60 % in ESE | Level of Attainment ESE | Level in | % of Students above 60 % in CIA | Level of Attain ment CIA | 40 % Attainment Level in CIA exam (II) | Attain ment of Course (I+II) |
|-----|----------------|--------------------------------|-------------------------|---------------------------------------------|-------------------------------|----------|------------------------------------------|-----------------------------------|----------------------------------------------------|---------------------------------------|
| V | MAT3501 | METRIC SPACES | 5 | 40 | 2 | 1.2 | 100 | 3 | 1.2 | 2.4 |
| | MAT3502 | REAL ANALYSIS I | 5 | 80 | 3 | 1.8 | 80 | 3 | 1.2 | 3 |
| | MAT3503 | GROUP THEORY | 5 | 100 | 3 | 1.8 | 80 | 3 | 1.2 | 3 |
| | MAT3504 | ORDINARY DIFFERENTIAL EQUATION | 5 | 80 | 3 | 1.8 | 80 | 3 | 1.2 | 3 |
| | MAT3505 | OPERATION RESEARCH | 5 | 60 | 3 | 1.8 | 80 | 3 | 1.2 | 3 |
| | MAT3506 | NUMBER THEORY | 5 | 40 | 2 | 1.2 | 100 | 3 | 1.2 | 2.4 |
| | MAT3507 | MATHEMATICS PRACTICAL - I | 5 | 60 | 3 | 1.8 | 100 | 3 | 1.2 | 3 |
| | MAT3508 | MATHEMATICS PRACTICAL – II | 5 | 80 | 3 | 1.8 | 80 | 3 | 1.2 | 3 |
| | MAT3509 | MATHEMATICS PRACTICAL - III | 5 | 80 | 3 | 1.8 | 100 | 3 | 1.2 | 3 |
| VI | MAT3601 | COMPLEX ANALYSIS | 5 | 80 | 3 | 1.8 | 100 | 3 | 1.2 | 3 |
| | MAT3602 | REAL ANALYSIS II | 5 | 80 | 3 | 1.8 | 100 | 3 | 1.2 | 3 |
| | MAT3603 | RING THEORY | 5 | 80 | 3 | 1.8 | 80 | 3 | 1.2 | 3 |
| | MAT3604 | PARTIAL DIFFERENTIAL EQUATION | 5 | 80 | 3 | 1.8 | 80 | 3 | 1.2 | 3 |
| | MAT3605 | OPTIMIZATION TECHNIQUES | 5 | 80 | 3 | 1.8 | 100 | 3 | 1.2 | 3 |
| | MAT3606 | LEBESGUE INTEGRATION | 5 | 80 | 3 | 1.8 | 100 | 3 | 1.2 | 3 |
| | MAT3607 | MATHEMATICS PRACTICAL - I | 5 | 80 | 3 | 1.8 | 100 | 3 | 1.2 | 3 |
| | MAT3608 | MATHEMATICS PRACTICAL – II | 5 | 80 | 3 | 1.8 | 100 | 3 | 1.2 | 3 |
| | MAT3609 | PROJECT | 5 | 100 | 3 | 1.8 | 100 | 3 | 1.2 | 3 |
| | | | | | | | | | | |

| Total | 90 | 1360 | 52 | 31.2 | 1660 | 54 | 21.6 | 52.8 |
|---------|----|-------|------|------|-------|----|------|------|
| Average | 5 | 75.56 | 2.89 | 1.73 | 92.22 | 3 | 1.2 | 2.93 |



Where: ESE: End Semester Examination; CIA: Continuous Internal Assessment,

| | Levels of End Semester Examination | | | |
|---------|------------------------------------------------------------|--|--|--|
| Level 1 | 1 Below 40 % of students scoring more than average marks | | | |
| Level 2 | el 2 40-59.99 % of students scored more than average marks | | | |
| Level 3 | 60 % and above students scoring more than average marks | | | |
| | Levels of Continuous Internal Assessment | | | |
| Level 1 | Below 40 % of students scoring more than average marks | | | |
| Level 2 | 40-59.99 % of students scoring more than average marks | | | |
| Level 3 | 60 % and above students scoring more than average marks | | | |

| Average Attainment by Direct Method | Average Attainment by Indirect Method | 70% of Average Attainment by direct method | 30 % of Average Attainment by indirect method | Average | Attainment Level |
|-------------------------------------------|---------------------------------------------|-----------------------------------------------------|-----------------------------------------------------|---------|------------------|
| 2.93 | 3 | 2.05 | 0.9 | 2.95 | 5 |

| Program Outcome Level | Target Attainment | |
|--------------------------|----------------------|---------|
| Level 1 | 0.5 - 1.0 | |
| Level 2 | 1.0 - 1.5 | CHATURC |
| Level 3 | 1.5 - 2.0 | BARAM |
| Level 4 | 2.0 - 2.5 | 413 10 |
| Level 5 | 2.5 - 3.0 | 3 * PUN |

0

Department of Mathematics

Post Graduate Program : M.Sc.Mathematics

Attainment of Course Outcomes (Direct Attainment) for Academic Year 2023 - 2024

| Sem | Course Code | Course Title | Total No.of Students | % of Students above 60 % in ESE | Level of Attainment ESE | 60 % Attainment Level in endïterm exam (I) | % of Students above 60 % in CIA | Level of Attain ment CIA | 40 % Attainment Level in CIA exam (II) | Attain ment of Course (I+II) |
|-----|----------------|-----------------------|-------------------------|---------------------------------------------|-------------------------------|--------------------------------------------------------|------------------------------------------|-----------------------------------|----------------------------------------------------|---------------------------------------|
| | PSMT231 | COMBINATIORICS | 15 | 33.33 | 1 | 0.6 | 73.33 | 3 | 1.2 | 1.8 |
| | PSMT232 | FIELD THEORY | 15 | 26.67 | 1 | 0.6 | 100 | 3 | 1.2 | 1.8 |
| | PSMT233 | FUNCTIONAL ANALYSIS | 15 | 40 | 2 | 1.2 | 60 | 3 | 1.2 | 2.4 |
| | PSMT234 | INTEGRAL EQUATIONS | 15 | 46.67 | 2 | 1.2 | 100 | 3 | 1.2 | 2.4 |
| | PSMT235B | GRAPH THEORY | 15 | 46.67 | 2 | 1.2 | 93.33 | 3 | 1.2 | 2.4 |
| | PSMT236 | PRACTICAL : PAYTHON | 15 | 100 | 3 | 1.8 | 100 | 3 | 1.2 | 3 |
| IV | PSMT241 | NUMBER THEORY | 15 | 73.33 | 3 | 1.8 | 73.33 | 3 | 1.2 | 3 |
| | PSMT242 | DIFFERENTIAL GEOMETRY | 15 | 80 | 3 | 1.8 | 73.33 | 3 | 1.2 | 3 |
| | PSMT243 | FOURIER ANALYSIS | 15 | 80 | 3 | 1.8 | 46.67 | 2 | 0.8 | 2.6 |
| | PSMT244 | LATTICE THEORY | 15 | 73.33 | 3 | 1.8 | 60 | 3 | 1.2 | 3 |
| | PSMT245B | CRYPTOGRAPHY | 15 | 80 | 3 | 1.8 | 60 | 3 | 1.2 | 3 |
| | PSMT246 | PROJECT | 15 | 100 | 3 | 1.8 | 100 | 3 | 1.2 | 3 |
| | | Total | 180 | 780 | 29 | 17.4 | 939.99 | 35 | 14 | 31.4 |
| | | Average | 15 | 65 | 2.42 | 1.45 | 78.33 | 2.92 | 1.17 | 2.62 |



Where: ESE: End Semester Examination; CIA: Continuous Internal Assessment,

Website - www.tccollege.org

| | Levels of End Semester Examination | | | |
|---------|------------------------------------------------------------|--|--|--|
| Level 1 | 1 Below 40 % of students scoring more than average marks | | | |
| Level 2 | el 2 40-59.99 % of students scored more than average marks | | | |
| Level 3 | 60 % and above students scoring more than average marks | | | |
| | Levels of Continuous Internal Assessment | | | |
| Level 1 | Below 40 % of students scoring more than average marks | | | |
| Level 2 | 40-59.99 % of students scoring more than average marks | | | |
| Level 3 | 60 % and above students scoring more than average marks | | | |

| Average Attainment by Direct Method | Average Attainment by Indirect Method | 70% of Average Attainment by direct method | 30 % of Average Attainment by indirect method | Average | Attainment Level |
|-------------------------------------------|---------------------------------------------|-----------------------------------------------------|-----------------------------------------------------|---------|------------------|
| 2.62 | 3 | 1.83 | 0.9 | 2.73 | 5 |

| Program Outcome Level | Target Attainment | |
|--------------------------|----------------------|----------|
| Level 1 | 0.5 - 1.0 | |
| Level 2 | 1.0 - 1.5 | CHATURCA |
| Level 3 | 1.5 - 2.0 | BARAMA |
| Level 4 | 2.0 - 2.5 | 413 10 |
| Level 5 | 2.5 - 3.0 | 2 * PUN |

Anekant Education Society's



Tuljaram Chaturchand College of Arts, Science & Commerce, Baramati (Autonomous)

Course and Program Outcome Attainment

Department of Microbiology

Under Graduate Program : B.Sc.Microbiology

Attainment of Course Outcomes (Direct Attainment) for Academic Year 2023 - 2024

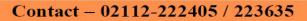
| Sem | Course Code | Course Title | Total No.of Students | % of Students above 60 % in ESE | Level of Attainment ESE | 60 % Attainment Level in end⊪term exam (I) | % of Students above 60 % in CIA | Level of Attain ment CIA | 40 % Attainment Level in CIA exam (II) | Attain ment of Course (I+II) |
|-----|----------------|---------------------------------------------|-------------------------|---------------------------------------------|-------------------------------|--------------------------------------------------------|------------------------------------------|-----------------------------------|----------------------------------------------------|---------------------------------------|
| V | MICRO3501 | MEDICAL MICROBIOLOGY-I | 33 | 18.18 | 1 | 0.6 | 100 | 3 | 1.2 | 1.8 |
| | MICRO3502 | GENETICS AND MOLECULAR BIOLOGY- I | 33 | 54.55 | 2 | 1.2 | 100 | 3 | 1.2 | 2.4 |
| | MICRO3503 | ENZYMOLOGY | 33 | 33.33 | 1 | 0.6 | 100 | 3 | 1.2 | 1.8 |
| | MICRO3504 | IMMUNOLOGY – I | 33 | 9.09 | 1 | 0.6 | 100 | 3 | 1.2 | 1.8 |
| | MICRO3505 | FERMENTATION TECHNOLOGY-I | 33 | 51.52 | 2 | 1.2 | 100 | 3 | 1.2 | 2.4 |
| | MICRO3506 | FOOD AND DAIRY MICROBIOLOGY | 33 | 27.27 | 1 | 0.6 | 90.91 | 3 | 1.2 | 1.8 |
| | MICRO3507 | MICROBIOLOGY PRACTICAL - I | 33 | 100 | 3 | 1.8 | 100 | 3 | 1.2 | 3 |
| | MICRO3508 | MICROBIOLOGY PRACTICAL - II | 33 | 100 | 3 | 1.8 | 100 | 3 | 1.2 | 3 |
| | MICRO3509 | MICROBIOLOGY PRACTICAL - III | 33 | 100 | 3 | 1.8 | 100 | 3 | 1.2 | 3 |
| VI | MICRO3601 | MEDICAL MICROBIOLOGY-II | 33 | 45.45 | 2 | 1.2 | 100 | 3 | 1.2 | 2.4 |
| | MICRO3602 | GENETICS AND MOLECULAR BIOLOGY- II | 33 | 39.39 | 1 | 0.6 | 100 | 3 | 1.2 | 1.8 |
| | MICRO3603 | METABOLISM | 33 | 12.12 | 1 | 0.6 | 100 | 3 | 1.2 | 1.8 |
| | MICRO3604 | IMMUNOLOGY – II | 33 | 15.15 | 1 | 0.6 | 100 | 3 | 1.2 | 1.8 |
| | MICRO3605 | FERMENTATION TECHNOLOGY-II | 33 | 42.42 | 2 | 1.2 | 100 | 3 | 1.2 | 2.4 |
| | MICRO3606 | AGRICULTURAL AND ENVIRONMENTAL MICROBIOLOGY | 33 | 18.18 | 1 | 0.6 | 100 | 3 | 1.2 | 1.8 |
| | MICRO3607 | MICROBIOLOGY PRACTICAL - IV | 33 | 100 | 3 | 1.8 | 100 | 3 | 1.2 | 3 |
| | MICRO3608 | MICROBIOLOGY PRACTICAL - V | 33 | 93.94 | 3 | 1.8 | 100 | 3 | 1.2 | 3 |
| | MICRO3609 | PROJECT | 33 | 100 | 3 | 1.8 | 100 | 3 | 1.2 | 3 |
| | | | | | | | | | | |

| Total | 594 | 960.59 | 34 | 20.4 | 1790.91 | 54 | 21.6 | 42 |
|---------|-----|--------|------|------|---------|----|------|------|
| Average | 33 | 53.37 | 1.89 | 1.13 | 99.49 | 3 | 1.2 | 2.33 |





Website - <u>www.tccollege.org</u>



| | Levels of End Semester Examination | | | | |
|---------|-----------------------------------------------------------------|--|--|--|--|
| Level 1 | Below 40 % of students scoring more than average marks | | | | |
| Level 2 | Level 2 40-59.99 % of students scored more than average marks | | | | |
| Level 3 | Level 3 60 % and above students scoring more than average marks | | | | |
| | Levels of Continuous Internal Assessment | | | | |
| Level 1 | Below 40 % of students scoring more than average marks | | | | |
| Level 2 | Level 2 40-59.99 % of students scoring more than average marks | | | | |
| Level 3 | 60 % and above students scoring more than average marks | | | | |

| Average Attainment by Direct Method | Average Attainment by Indirect Method | 70% of Average Attainment by direct method | 30 % of Average Attainment by indirect method | Average | Attainment Level |
|-------------------------------------------|---------------------------------------------|-----------------------------------------------------|-----------------------------------------------------|---------|------------------|
| 2.33 | 3 | 1.63 | 0.9 | 2.53 | 5 |

| Program Outcome Level | Target Attainment | |
|--------------------------|----------------------|--|
| Level 1 | 0.5 - 1.0 | |
| Level 2 | 1.0 - 1.5 | |
| Level 3 | 1.5 - 2.0 | |
| Level 4 | 2.0 - 2.5 | |
| Level 5 | 2.5 - 3.0 | |

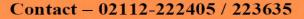
Department of Microbiology

Post Graduate Program : M.Sc.Microbiology

Attainment of Course Outcomes (Direct Attainment) for Academic Year 2023 - 2024

| Sem | Course Code | Course Title | Total No.of Students | % of Students above 60 % in ESE | Level of Attainment ESE | | % of Students above 60 % in CIA | Level of Attain ment CIA | 40 % Attainment Level in CIA exam (II) | Attain ment of Course (I+II) |
|-----|----------------|----------------------------------------------------------------------------------------------------------------|-------------------------|---------------------------------------------|-------------------------------|------|------------------------------------------|-----------------------------------|----------------------------------------------------|---------------------------------------|
| III | PSMB231 | IMMUNOLOGY | 40 | 20 | 1 | 0.6 | 100 | 3 | 1.2 | 1.8 |
| | PSMB232 | MOLECULAR BIOLOGY-I | 40 | 20 | 1 | 0.6 | 100 | 3 | 1.2 | 1.8 |
| | PSMB233 | INDUSTRIAL WASTE WATER RREATMENT | 40 | 47.5 | 2 | 1.2 | 100 | 3 | 1.2 | 2.4 |
| | PSMB234A | BIOPHYSICAL TECHNIQUES | 40 | 17.5 | 1 | 0.6 | 100 | 3 | 1.2 | 1.8 |
| | PSMB235 | PRACTICAL COURSE BASED ON IMMUNOLOGY, PHARMACEUTICAL | 40 | 95 | 3 | 1.8 | 100 | 3 | 1.2 | 3 |
| | PSMB236 | MICROBIOLOGY AND INDUSTRIAL WASTE WATER TREATMENT PRACTICAL COURSE BASED ON MOLECULAR BIOLOGY AND MICROBIAL | 40 | 97.5 | 3 | 1.8 | 100 | 3 | 1.2 | 3 |
| IV | PSMB241 | TECHNOLOGY PHARMACEUTICAL MICROBIOLOGY | 40 | 17.5 | 1 | 0.6 | 97.5 | 3 | 1.2 | 1.8 |
| | PSMB242 | MOLECULAR BIOLOGY-II | 40 | 37.5 | 1 | 0.6 | 100 | 3 | 1.2 | 1.8 |
| | PSMB243 | MICROBIAL TECHNOLOGY | 40 | 65 | 3 | 1.8 | 100 | 3 | 1.2 | 3 |
| | PSMB244A | MEDICAL MICROBIOLOGY | 40 | 62.5 | 3 | 1.8 | 100 | 3 | 1.2 | 3 |
| | PSMB245 | RESEARCH PROJECT - DISSERTATION-I | 40 | 100 | 3 | 1.8 | 100 | 3 | 1.2 | 3 |
| | PSMB246 | RESEARCH PROJECT - DISSERTATION-II | 40 | 100 | 3 | 1.8 | 100 | 3 | 1.2 | 3 |
| | | Total | 480 | 680 | 25 | 15 | 1197.5 | 36 | 14.4 | 29.4 |
| | | Average | 40 | 56.67 | 2.08 | 1.25 | 99.79 | 3 | 1.2 | 2.45 |





| | Levels of End Semester Examination | | | | |
|---------|-----------------------------------------------------------------|--|--|--|--|
| Level 1 | Below 40 % of students scoring more than average marks | | | | |
| Level 2 | Level 2 40-59.99 % of students scored more than average marks | | | | |
| Level 3 | Level 3 60 % and above students scoring more than average marks | | | | |
| | Levels of Continuous Internal Assessment | | | | |
| Level 1 | Below 40 % of students scoring more than average marks | | | | |
| Level 2 | Level 2 40-59.99 % of students scoring more than average marks | | | | |
| Level 3 | 60 % and above students scoring more than average marks | | | | |

| Average Attainment by Direct Method | Average Attainment by Indirect Method | 70% of Average Attainment by direct method | 30 % of Average Attainment by indirect method | Average | Attainment Level |
|-------------------------------------------|---------------------------------------------|-----------------------------------------------------|-----------------------------------------------------|---------|------------------|
| 2.45 | 3 | 1.72 | 0.9 | 2.62 | 5 |

| Program Outcome Level | Target Attainment | |
|--------------------------|----------------------|-------|
| Level 1 | 0.5 - 1.0 | |
| Level 2 | 1.0 - 1.5 | (HA |
| Level 3 | 1.5 - 2.0 | NV BI |
| Level 4 | 2.0 - 2.5 | AR |
| Level 5 | 2.5 - 3.0 | 121 |



Anekant Education Society's

Tuljaram Chaturchand College of Arts, Science & Commerce, Baramati (Autonomous)

Course and Program Outcome Attainment

Department of Physics

Under Graduate Program : B.Sc.Physics

Attainment of Course Outcomes (Direct Attainment) for Academic Year 2023 - 2024

| Sem | Course Code | Course Title | Total No.of Students | % of Students above 60 % in ESE | Level of Attainment ESE | 60 % Attainment Level in endïterm exam (I) | % of Students above 60 % in CIA | Level of Attain ment CIA | 40 % Attainment Level in CIA exam (II) | Attain ment of Course (I+II) |
|-----|----------------|------------------------------------|-------------------------|---------------------------------------------|-------------------------------|--------------------------------------------------------|------------------------------------------|-----------------------------------|----------------------------------------------------|---------------------------------------|
| ۷ | PHY3501 | MATHEMATICAL METHODS OF PHYSICS-II | 22 | 4.55 | 1 | 0.6 | 100 | 3 | 1.2 | 1.8 |
| | PHY3502 | CLASSICAL MECHANICS | 22 | 22.73 | 1 | 0.6 | 100 | 3 | 1.2 | 1.8 |
| | PHY3503 | OPTICS | 22 | 4.55 | 1 | 0.6 | 81.82 | 3 | 1.2 | 1.8 |
| | PHY3504 | SOLID STATE PHYSICS | 22 | 13.64 | 1 | 0.6 | 100 | 3 | 1.2 | 1.8 |
| | PHY3505 | ATOMIC AND MOLECULAR PHYSICS | 22 | 22.73 | 1 | 0.6 | 100 | 3 | 1.2 | 1.8 |
| | PHY3506A | ELEMENTS OF MATERIAL SCIENCE | 11 | 54.55 | 2 | 1.2 | 100 | 3 | 1.2 | 2.4 |
| | PHY3506B | RENEWABLE ENERGY SOURCES | 11 | 72.73 | 3 | 1.8 | 72.73 | 3 | 1.2 | 3 |
| | PHY3507 | PHYSICS PRACTICAL -I | 22 | 100 | 3 | 1.8 | 100 | 3 | 1.2 | 3 |
| | PHY3508 | PHYSICS PRACTICAL -II | 22 | 95.45 | 3 | 1.8 | 100 | 3 | 1.2 | 3 |
| | PHY3509 | PHYSICS PROJECT -I | 22 | 95.45 | 3 | 1.8 | 100 | 3 | 1.2 | 3 |
| VI | PHY3601 | ELECTRODYNAMICS | 22 | 18.18 | 1 | 0.6 | 100 | 3 | 1.2 | 1.8 |
| | PHY3602 | QUANTUM MECHANICS | 22 | 36.36 | 1 | 0.6 | 100 | 3 | 1.2 | 1.8 |
| | PHY3603 | STATISTICAL PHYSICS | 22 | 22.73 | 1 | 0.6 | 100 | 3 | 1.2 | 1.8 |
| | PHY3604 | NUCLEAR PHYSICS | 22 | 27.27 | 1 | 0.6 | 100 | 3 | 1.2 | 1.8 |
| | PHY3605(A) | ELECTRONICS II | 19 | 10.53 | 1 | 0.6 | 94.74 | 3 | 1.2 | 1.8 |
| | PHY3605(B) | ADVANCED ELECTRONICS | 3 | 33.33 | 1 | 0.6 | 100 | 3 | 1.2 | 1.8 |
| | PHY3606(A) | PHYSICS OF NANOMATERIALS | 11 | 54.55 | 2 | 1.2 | 100 | 3 | 1.2 | 2.4 |
| | PHY3606(B) | SOLAR ENERGY CONVERSION DEVICES | 11 | 54.55 | 2 | 1.2 | 100 | 3 | 1.2 | 2.4 |
| | PHY3607 | PHYSICS PRACTICAL -III | 22 | 77.27 | 3 | 1.8 | 86.36 | 3 | 1.2 | 3 |
| | | | | | | | | | | |

Website - www.tccollege.org

Contact - 02112-222405 / 223635



| VI | PHY3608 | PHYSICS PRACTICAL -IV | 22 | 95.45 | 3 | 1.8 | 100 | 3 | 1.2 | 3 |
|----|---------|-----------------------|-------|--------|------|------|---------|----|------|------|
| | PHY3609 | PHYSICS PROJECT - II | 22 | 100 | 3 | 1.8 | 100 | 3 | 1.2 | 3 |
| | • | Total | 396 | 1016.6 | 38 | 22.8 | 2035.65 | 63 | 25.2 | 48 |
| | | Average | 18.86 | 48.41 | 1.81 | 1.09 | 96.94 | 3 | 1.2 | 2.29 |



Where: ESE: End Semester Examination; CIA: Continuous Internal Assessment,

| | Levels of End Semester Examination | | | | |
|---------|-----------------------------------------------------------------|--|--|--|--|
| Level 1 | Below 40 % of students scoring more than average marks | | | | |
| Level 2 | Level 2 40-59.99 % of students scored more than average marks | | | | |
| Level 3 | Level 3 60 % and above students scoring more than average marks | | | | |
| | Levels of Continuous Internal Assessment | | | | |
| Level 1 | Below 40 % of students scoring more than average marks | | | | |
| Level 2 | Level 2 40-59.99 % of students scoring more than average marks | | | | |
| Level 3 | 60 % and above students scoring more than average marks | | | | |

| Average Attainment by Direct Method | Average Attainment by Indirect Method | 70% of Average Attainment by direct method | 30 % of Average Attainment by indirect method | Average | Attainment Level |
|-------------------------------------------|---------------------------------------------|-----------------------------------------------------|-----------------------------------------------------|---------|------------------|
| 2.29 | 3 | 1.6 | 0.9 | 2.5 | 5 |

| Program Outcome Level | Target Attainment | |
|--------------------------|----------------------|---------|
| Level 1 | 0.5 - 1.0 | |
| Level 2 | 1.0 - 1.5 | CHATURC |
| Level 3 | 1.5 - 2.0 | BARAM |
| Level 4 | 2.0 - 2.5 | 413 10 |
| Level 5 | 2.5 - 3.0 | 3 * PUN |

Anekant Education Society's

Tuljaram Chaturchand College of Arts, Science & Commerce, Baramati (Autonomous)

Course and Program Outcome Attainment

Department of Physics

Post Graduate Program : M.Sc.Physics

Attainment of Course Outcomes (Direct Attainment) for Academic Year 2023 - 2024

| Sem | Course Code | Course Title | | % of Students above 60 % in ESE | Level of Attainment ESE | | % of Students above 60 % in CIA | Level of Attain ment CIA | 40 % Attainment Level in CIA exam (II) | Attain ment of Course (I+II) |
|-----|----------------|-------------------------------------------------|----|---------------------------------------------|-------------------------------|------|------------------------------------------|-----------------------------------|----------------------------------------------------|---------------------------------------|
| = | PSPH231 | STATISTICAL PHYSICS | 7 | 71.43 | 3 | 1.8 | 100 | 3 | 1.2 | 3 |
| | PSPH232 | SOLID STATE PHYSICS | 7 | 85.71 | 3 | 1.8 | 85.71 | 3 | 1.2 | 3 |
| | PSPH233 | EXPERIMENTAL TECHNIQUES IN PHYSICS-I | 7 | 71.43 | 3 | 1.8 | 100 | 3 | 1.2 | 3 |
| | PSPH234D | PHYSICS OF THIN FILMS-I | 7 | 71.43 | 3 | 1.8 | 100 | 3 | 1.2 | 3 |
| | PSPH235 | SPECIAL LAB-I | 7 | 100 | 3 | 1.8 | 100 | 3 | 1.2 | 3 |
| | PSPH236 | SPECIAL LAB-II PHYSICS PROGRAMMING USING PYTHON | 7 | 100 | 3 | 1.8 | 100 | 3 | 1.2 | 3 |
| ١V | PSPH241 | NUCLEAR AND PARTICLE PHYSICS | 7 | 85.71 | 3 | 1.8 | 100 | 3 | 1.2 | 3 |
| | PSPH242 | MATERIAL SCIENCE | 7 | 85.71 | 3 | 1.8 | 71.43 | 3 | 1.2 | 3 |
| | PSPH243 | EXPERIMENTAL TECHNIQUES IN PHYSICS-II | 7 | 57.14 | 2 | 1.2 | 71.43 | 3 | 1.2 | 2.4 |
| | PSPH244D | PHYSICS OF THIN FILMS-II | 7 | 71.43 | 3 | 1.8 | 100 | 3 | 1.2 | 3 |
| | PSPH245 | SPECIAL LAB-III | 7 | 100 | 3 | 1.8 | 100 | 3 | 1.2 | 3 |
| | PSPH246 | RESEARCH PROJECT | 7 | 100 | 3 | 1.8 | 100 | 3 | 1.2 | 3 |
| | | Total | 84 | 999.99 | 35 | 21 | 128.57 | 36 | 14.4 | 35.4 |
| | | Average | 7 | 83.33 | 2.92 | 1.75 | 94.05 | 3 | 1.2 | 2.95 |



| | Levels of End Semester Examination | | | | | |
|---------------------------------------------------------------|-----------------------------------------------------------------|--|--|--|--|--|
| Level 1 | Level 1 Below 40 % of students scoring more than average marks | | | | | |
| Level 2 40-59.99 % of students scored more than average marks | | | | | | |
| Level 3 | Level 3 60 % and above students scoring more than average marks | | | | | |
| | Levels of Continuous Internal Assessment | | | | | |
| Level 1 | Below 40 % of students scoring more than average marks | | | | | |
| Level 2 | Level 2 40-59.99 % of students scoring more than average marks | | | | | |
| Level 3 | 60 % and above students scoring more than average marks | | | | | |

| Average Attainment by Direct Method | Average Attainment by Indirect Method | 70% of Average Attainment by direct method | 30 % of Average Attainment by indirect method | Average | Attainment Level |
|-------------------------------------------|---------------------------------------------|-----------------------------------------------------|-----------------------------------------------------|---------|------------------|
| 2.95 | 3 | 2.06 | 0.9 | 2.96 | 5 |

| Program Outcome Level | Target Attainment | |
|--------------------------|----------------------|----------|
| Level 1 | 0.5 - 1.0 | |
| Level 2 | 1.0 - 1.5 | CHATURCA |
| Level 3 | 1.5 - 2.0 | BARAMA |
| Level 4 | 2.0 - 2.5 | 413 10 |
| Level 5 | 2.5 - 3.0 | 2 * PUN |

Under Graduate Program : B.A. Politics

Attainment of Course Outcomes (Direct Attainment) for Academic Year 2023 - 2024

| Sem | Course Code | Course Title | | % of Students above 60 % in ESE | Level of Attainment ESE | 60 % Attainment Level in endïterm exam (I) | % of Students above 60 % in CIA | Level of Attain ment CIA | 40 % Attainment Level in CIA exam (II) | Attain ment of Course (I+II) |
|-----|----------------|------------------------|-------|---------------------------------------------|-------------------------------|--------------------------------------------------------|------------------------------------------|-----------------------------------|----------------------------------------------------|---------------------------------------|
| V | POLGEN3501 | POLITICAL IDEOLOGIES | 52 | 11.54 | 1 | 0.6 | 88.46 | 3 | 1.2 | 1.8 |
| | POLSPL3502 | PUBLIC ADMINISTRATION | 17 | 23.53 | 1 | 0.6 | 88.24 | 3 | 1.2 | 1.8 |
| | POLSPL3503 | INTERNATIONAL POLITICS | 17 | 23.53 | 1 | 0.6 | 82.35 | 3 | 1.2 | 1.8 |
| VI | POLGEN 3601 | POLITICAL IDEOLOGIES | 52 | 21.15 | 1 | 0.6 | 80.77 | 3 | 1.2 | 1.8 |
| | POLSPL 3602 | PUBLIC ADMINISTRATION | 17 | 17.65 | 1 | 0.6 | 88.24 | 3 | 1.2 | 1.8 |
| | POLSPL 3603 | INTERNATIONAL POLITICS | 17 | 5.88 | 1 | 0.6 | 82.35 | 3 | 1.2 | 1.8 |
| | | Total | 172 | 103.28 | 6 | 3.6 | 510.41 | 18 | 7.2 | 10.8 |
| | | Average | 28.67 | 17.21 | 1 | 0.6 | 85.07 | 3 | 1.2 | 1.8 |



Where: ESE: End Semester Examination; CIA: Continuous Internal Assessment,

| | Levels of End Semester Examination | | | | | |
|---------|-----------------------------------------------------------------|--|--|--|--|--|
| Level 1 | Level 1 Below 40 % of students scoring more than average marks | | | | | |
| Level 2 | Level 2 40-59.99 % of students scored more than average marks | | | | | |
| Level 3 | Level 3 60 % and above students scoring more than average marks | | | | | |
| | Levels of Continuous Internal Assessment | | | | | |
| Level 1 | Below 40 % of students scoring more than average marks | | | | | |
| Level 2 | Level 2 40-59.99 % of students scoring more than average marks | | | | | |
| Level 3 | 60 % and above students scoring more than average marks | | | | | |

| Average Attainment by Direct Method | Average Attainment by Indirect Method | 70% of Average Attainment by direct method | 30 % of Average Attainment by indirect method | Average | Attainment Level |
|-------------------------------------------|---------------------------------------------|-----------------------------------------------------|-----------------------------------------------------|---------|------------------|
| 1.8 | 3 | 1.26 | 0.9 | 2.16 | 4 |

| Program Outcome Level | Target Attainment | |
|--------------------------|----------------------|-------|
| Level 1 | 0.5 - 1.0 | |
| Level 2 | 1.0 - 1.5 | CHAT |
| Level 3 | 1.5 - 2.0 | NA BA |
| Level 4 | 2.0 - 2.5 | AR |
| Level 5 | 2.5 - 3.0 | 21 |



Department of Politics

Post Graduate Program : M.A.Politics

Attainment of Course Outcomes (Direct Attainment) for Academic Year 2023 - 2024

| Sem | Course Code | Course Title | Total No.of Students | % of Students above 60 % in ESE | Level of Attainment ESE | 1 | % of Students above 60 % in CIA | Level of Attain ment CIA | 40 % Attainment Level in CIA exam (II) | Attain ment of Course (I+II) |
|-----|----------------|-------------------------------------------------|-------------------------|---------------------------------------------|-------------------------------|------|------------------------------------------|-----------------------------------|----------------------------------------------------|---------------------------------------|
| Ш | PAPO231 | POLITICAL THEORY | 28 | 35.71 | 1 | 0.6 | 53.57 | 2 | 0.8 | 1.4 |
| | PAPO232 | POLITICAL SOCIOLOGY | 28 | 25 | 1 | 0.6 | 46.43 | 2 | 0.8 | 1.4 |
| | PAPO233 | ISSUES IN WORLD POLITICS | 28 | 35.71 | 1 | 0.6 | 53.57 | 2 | 0.8 | 1.4 |
| | PAPO234 | INDIAN ADMINISTRATION | 28 | 32.14 | 1 | 0.6 | 46.43 | 2 | 0.8 | 1.4 |
| | PAPOSEC1 | ACTIVE CITIZENSHIP | 28 | 78.57 | 3 | 1.8 | 89.29 | 3 | 1.2 | 3 |
| | PAPOSEC2 | QUANTITATIVE RESEARCH METHODS AND DATA ANALYSIS | 28 | 85.71 | 3 | 1.8 | 82.14 | 3 | 1.2 | 3 |
| IV | PAPO241 | POLITICAL THINKING IN MODERN INDIA | 28 | 28.57 | 1 | 0.6 | 67.86 | 3 | 1.2 | 1.8 |
| | PAPO242 | POLITICAL PROCESS IN INDIA | 28 | 42.86 | 2 | 1.2 | 64.29 | 3 | 1.2 | 2.4 |
| | PAPO243 | POLITICAL PARTICIPATION | 28 | 46.43 | 2 | 1.2 | 32.14 | 1 | 0.4 | 1.6 |
| | PAPO244 | PARTY SYSTEM IN INDIA | 28 | 60.71 | 3 | 1.8 | 75 | 3 | 1.2 | 3 |
| | PAPORP | RESEARCH PROJECT | 28 | 96.43 | 3 | 1.8 | 75 | 3 | 1.2 | 3 |
| | PAPOSEC3 | POLITICAL LEADERSHIP DEVELOPMENT | 28 | 64.29 | 3 | 1.8 | 82.14 | 3 | 1.2 | 3 |
| | PAPOSEC4 | QUANTITATIVE RESEARCH METHODS AND DATA ANALYSIS | 28 | 92.86 | 3 | 1.8 | 89.29 | 3 | 1.2 | 3 |
| | | Total | 364 | 724.99 | 27 | 16.2 | 857.15 | 33 | 13.2 | 29.4 |
| | | Average | 28 | 55.77 | 2.08 | 1.25 | 65.93 | 2.54 | 1.02 | 2.26 |



| | Levels of End Semester Examination | | | | | |
|---------------------------------------------------------------|-----------------------------------------------------------------|--|--|--|--|--|
| Level 1 | Level 1 Below 40 % of students scoring more than average marks | | | | | |
| Level 2 40-59.99 % of students scored more than average marks | | | | | | |
| Level 3 | Level 3 60 % and above students scoring more than average marks | | | | | |
| | Levels of Continuous Internal Assessment | | | | | |
| Level 1 | Below 40 % of students scoring more than average marks | | | | | |
| Level 2 | Level 2 40-59.99 % of students scoring more than average marks | | | | | |
| Level 3 | 60 % and above students scoring more than average marks | | | | | |

| Average Attainment by Direct Method | Average Attainment by Indirect Method | 70% of Average Attainment by direct method | 30 % of Average Attainment by indirect method | Average | Attainment Level |
|-------------------------------------------|---------------------------------------------|-----------------------------------------------------|-----------------------------------------------------|---------|------------------|
| 2.26 | 3 | 1.58 | 0.9 | 2.48 | 4 |

| Program Outcome Level | Target Attainment | |
|--------------------------|----------------------|----------|
| Level 1 | 0.5 - 1.0 | |
| Level 2 | 1.0 - 1.5 | CHATURC |
| Level 3 | 1.5 - 2.0 | BARAM |
| Level 4 | 2.0 - 2.5 | 413 10 |
| Level 5 | 2.5 - 3.0 | 3 * PHIN |

0

Department of Psychology

Under Graduate Program : B.A.Psychology

Attainment of Course Outcomes (Direct Attainment) for Academic Year 2023 - 2024

| Sem | Course Code | Course Title | Total No.of Students | % of Students above 60 % in ESE | Level of Attainment ESE | | % of Students above 60 % in CIA | ment | 40 % Attainment Level in CIA exam (II) | Attain ment of Course (I+II) |
|-----|----------------|-----------------------------------|-------------------------|---------------------------------------------|-------------------------------|-----|------------------------------------------|------|----------------------------------------------------|---------------------------------------|
| V | PSYGEN3501(| APPLIED PSYCHOLOGY -I | 21 | 14.29 | 1 | 0.6 | 28.57 | 1 | 0.4 | 1 |
| | PSYSPL3502 | PSYCHOLOGICAL REASEARCH | 15 | 6.67 | 1 | 0.6 | 86.67 | 3 | 1.2 | 1.8 |
| | PSYSPL3503 | PSYCHOLOGY PRACTICAL: TEST | 15 | 86.67 | 3 | 1.8 | 80 | 3 | 1.2 | 3 |
| VI | PSYGEN3601(| APPLIED PSYCHOLOGY-II | 21 | 47.62 | 2 | 1.2 | 61.9 | 3 | 1.2 | 2.4 |
| | PSYSPL3602 | EXPERIMENTAL PSYCHOLOGY | 15 | 13.33 | 1 | 0.6 | 86.67 | 3 | 1.2 | 1.8 |
| | PSYSPL3603 | PSYCHOLOGY PRACTICAL: EXPERIMENTS | 15 | 86.67 | 3 | 1.8 | 66.67 | 3 | 1.2 | 3 |
| | | Total | 102 | 255.25 | 11 | 6.6 | 410.48 | 16 | 6.4 | 13 |
| | | Average | 17 | 42.54 | 1.83 | 1.1 | 68.41 | 2.67 | 1.07 | 2.17 |



| | Levels of End Semester Examination | | | | |
|---------|---------------------------------------------------------|--|--|--|--|
| Level 1 | Below 40 % of students scoring more than average marks | | | | |
| Level 2 | 40-59.99 % of students scored more than average marks | | | | |
| Level 3 | 60 % and above students scoring more than average marks | | | | |
| | Levels of Continuous Internal Assessment | | | | |
| Level 1 | Below 40 % of students scoring more than average marks | | | | |
| Level 2 | 40-59.99 % of students scoring more than average marks | | | | |
| Level 3 | 60 % and above students scoring more than average marks | | | | |

| Average Attainment by Direct Method | Average Attainment by Indirect Method | 70% of Average Attainment by direct method | 30 % of Average Attainment by indirect method | Average | Attainment Level |
|-------------------------------------------|---------------------------------------------|-----------------------------------------------------|-----------------------------------------------------|---------|------------------|
| 2.17 | 3 | 1.52 | 0.9 | 2.42 | 4 |

| Program Outcome Level | Target Attainment | |
|--------------------------|----------------------|----------|
| Level 1 | 0.5 - 1.0 | |
| Level 2 | 1.0 - 1.5 | CHATURCA |
| Level 3 | 1.5 - 2.0 | BARAMA |
| Level 4 | 2.0 - 2.5 | 413 10 |
| Level 5 | 2.5 - 3.0 | A PINE |

Department of Psychology

Post Graduate Program : M.A.Psychology

Attainment of Course Outcomes (Direct Attainment) for Academic Year 2023 - 2024

| Sem | Course Code | Course Title | Total No.of Students | % of Students above 60 % in ESE | Level of Attainment ESE | Level in | % of Students above 60 % in CIA | Level of Attain ment CIA | 40 % Attainment Level in CIA exam (II) | Attain ment of Course (I+II) |
|-----|----------------|---------------------------------------------|-------------------------|---------------------------------------------|-------------------------------|----------|------------------------------------------|-----------------------------------|----------------------------------------------------|---------------------------------------|
| Ш | PAPS231 | PERSONALITY | 9 | 22.22 | 1 | 0.6 | 66.67 | 3 | 1.2 | 1.8 |
| | PAPS232 | PSYCHOPATHOLOGY-I | 9 | 88.89 | 3 | 1.8 | 66.67 | 3 | 1.2 | 3 |
| | PAPS233 | PSYCHO-DIAGNOSTICS | 9 | 44.44 | 2 | 1.2 | 66.67 | 3 | 1.2 | 2.4 |
| | PAPS234 | PSYCHOLOGY PRACTICAL : PROJECT | 9 | 22.22 | 1 | 0.6 | 77.78 | 3 | 1.2 | 1.8 |
| | PAPSSEC1 | ADVANCED SKILLS AND PROCESSES IN COUNSELING | 9 | 66.67 | 3 | 1.8 | 100 | 3 | 1.2 | 3 |
| | PAPSSEC2 | CBT AND REBT BASICS AND APPLICATIONS | 9 | 55.56 | 2 | 1.2 | 100 | 3 | 1.2 | 2.4 |
| IV | PAPS241 | MOTIVATION AND EMOTION | 9 | 22.22 | 1 | 0.6 | 77.78 | 3 | 1.2 | 1.8 |
| | PAPS242 | PSYCHOPATHOLOGY-II | 9 | 77.78 | 3 | 1.8 | 77.78 | 3 | 1.2 | 3 |
| | PAPS243 | PSYCHOTERAPIES | 9 | 44.44 | 2 | 1.2 | 77.78 | 3 | 1.2 | 2.4 |
| | PAPS244 | PSYCHOLOGY PRACTICAL - PRACTICUM | 9 | 44.44 | 2 | 1.2 | 77.78 | 3 | 1.2 | 2.4 |
| | PAPSRP | RESEARH PROJECT | 9 | 44.44 | 2 | 1.2 | 66.67 | 3 | 1.2 | 2.4 |
| | PAPSSEC3 | COMMUNICATION & ENHANCING PERSONALITY | 9 | 55.56 | 2 | 1.2 | 77.78 | 3 | 1.2 | 2.4 |
| | PAPSSEC4 | PSYCHOLOGICAL FIRST AID | 9 | 55.56 | 2 | 1.2 | 77.78 | 3 | 1.2 | 2.4 |
| | | Total | 117 | 644.44 | 26 | 15.6 | 1011.14 | 39 | 15.6 | 31.2 |
| | | Average | 9 | 49.57 | 2 | 1.2 | 77.78 | 3 | 1.2 | 2.4 |



| | Levels of End Semester Examination | | |
|---------|--------------------------------------------------------------|--|--|
| Level 1 | Below 40 % of students scoring more than average marks | | |
| Level 2 | 40-59.99 % of students scored more than average marks | | |
| Level 3 | el 3 60 % and above students scoring more than average marks | | |
| | Levels of Continuous Internal Assessment | | |
| Level 1 | Below 40 % of students scoring more than average marks | | |
| Level 2 | 40-59.99 % of students scoring more than average marks | | |
| Level 3 | 60 % and above students scoring more than average marks | | |

| Average Attainment by Direct Method | Average Attainment by Indirect Method | 70% of Average Attainment by direct method | 30 % of Average Attainment by indirect method | Average | Attainment Level |
|-------------------------------------------|---------------------------------------------|-----------------------------------------------------|-----------------------------------------------------|---------|------------------|
| 2.4 | 3 | 1.68 | 0.9 | 2.58 | 5 |

| Program Outcome Level | Target Attainment | |
|--------------------------|----------------------|----|
| Level 1 | 0.5 - 1.0 | |
| Level 2 | 1.0 - 1.5 | 1 |
| Level 3 | 1.5 - 2.0 | VI |
| Level 4 | 2.0 - 2.5 | |
| Level 5 | 2.5 - 3.0 | |



Principal Tuljaram Chaturchand College Baramati