

।। सिध्दिरनेकान्तात्।।

Anekant Education Society's

TULJARAM CHATURCHAND COLLEGE

of Arts, Science and Commerce, Baramati - 413102.

Dist. Pune. Maharashtra, India.

Empowered Autonomous Status

E-mail: principal.tccollege@gmail.com

Religious Minority Institute

NAAC Reaccredited 'A+' Grade, CGPA 3.55

NAAC-SSR

Cycle IV

2019 - 2024

Criterion No. II: TEACHING-LEARNING AND EVALUATION

2.6.1 Q_LM The institution has stated learning outcomes (programme and course outcome)/graduate attributes which are integrated into the assessment process and widely publicized through the website and other documents and the attainment of the same are evaluated by the institution

Attainment of Learning Outcomes for Academic Year 2021 - 2022

Tuljaram Chaturchand College of Arts, Science & Commerce, Baramati (Autonomous) Course and Program Outcome Attainment

Department of BBA

Under Graduate Program: BBA

Sem	Course Code	Course Title	Total No.of Students	% of Students above 60 % in ESE	Level of Attainment ESE	60 % Attainment Level in end⊪term exam (I)	% of Students above 60 % in CIA	Level of Attain ment CIA	40 % Attainment Level in CIA exam (II)	Attain ment of Course (I+II)
V	BBA3501	SUPPLY CHAIN LOGISTIC MANAGEMENT	69	100	3	1.8	97.1	3	1.2	3
	BBA3502	ENTREPRENEURSHIP DEVELOPMENT	69	84.06	3	1.8	14.49	1	0.4	2.2
	BBA3503	BUSINESS LAW	69	95.65	3	1.8	100	3	1.2	3
	BBA3504	RESEARCH METHODOLOGY	69	100	3	1.8	100	3	1.2	3
	BBA3505(B)	FINANCIAL MANAGEMENT-I	42	100	3	1.8	100	3	1.2	3
	BBA3505(C)	MARKETING MANAGEMENT-I	4	100	3	1.8	100	3	1.2	3
	BBA3506(B)	FINANCIAL MANAGEMENT-II	42	28.57	1	0.6	23.81	1	0.4	1
	BBA3506(C)	MARKETING MANAGEMENT-II	4	75	3	1.8	75	3	1.2	3
	BBA3507(B)	FINANCE PROJECT	45	100	3	1.8				1.8
	BBA3507(C)	MARKETING PROJECT	30	100	3	1.8				1.8
VI	BBA3601	BUSINESS PLANNING AND PROJECT MANAGEMENT	76	67.11	3	1.8	100	3	1.2	3
	BBA3602	MANAGEMENT CONTROL SYSTEM	76	64.47	3	1.8	100	3	1.2	3
	BBA3603	E- BUSINESS	76	55.26	2	1.2	100	3	1.2	2.4
	BBA3604	BUSINESS ANALYTICS	76	51.32	2	1.2	100	3	1.2	2.4
	BBA3605(B)	FINANCIAL MANAGEMENT-I	45	75.56	3	1.8	100	3	1.2	3
	BBA3605(C)	MARKETING MANAGEMENT-I	31	64.52	3	1.8	100	3	1.2	3
	BBA3606(B)	FINANCIAL MANAGEMENT-II	45	55.56	2	1.2	100	3	1.2	2.4
	BBA3606(C)	MARKETING MANAGEMENT-II	31	61.29	3	1.8	100	3	1.2	3
	BBA3607(B)	FINANCIAL PROJECT	45	82.22	3	1.8				1.8

VI	BBA3607(C)	MARKETING PROJECT	31	80.65	3	1.8				1.8
	•	Total	975	1541.24	55	33	1410.4	44	17.6	50.6
		Average	48.75	77.06	2.75	1.65	70.52	2.2	0.88	2.53



	Levels of End Semester Examination					
Level 1	Below 40 % of students scoring more than average marks					
Level 2	40-59.99 % of students scored more than average marks					
Level 3	60 % and above students scoring more than average marks					
	Levels of Continuous Internal Assessment					
Level 1	Below 40 % of students scoring more than average marks					
Level 2	40-59.99 % of students scoring more than average marks					
Level 3	60 % and above students scoring more than average marks					

Average Attainment by Direct Method	Average Attainment by Indirect Method	70% of Average Attainment by direct method	30 % of Average Attainment by indirect method	Average	Attainment Level
2.53	3	1.77	0.9	2.67	5

Program Outcome Level	Target Attainment
Level 1	0.5 - 1.0
Level 2	1.0 - 1.5
Level 3	1.5 - 2.0
Level 4	2.0 - 2.5
Level 5	2.5 - 3.0



Tuljaram Chaturchand College of Arts, Science & Commerce, Baramati (Autonomous) Course and Program Outcome Attainment

Department of BCA

Under Graduate Program: BCA

Sem	Course Code	Course Title	Total No.of Students	% of Students above 60 % in ESE	Level of Attainment ESE	Level in enditerm	% of Students above 60 % in CIA	Level of Attain ment CIA	40 % Attainment Level in CIA exam (II)	Attain ment of Course (I+II)
V	BCA3501	ANDROID APPLICATION PROGRAMMING	72	98.61	3	exam (I) 1.8	98.61	3	1.2	3
	BCA3502	.NET PROGRAMMING	72	98.61	3	1.8	97.22	3	1.2	3
	BCA3503(A)	CLOUD COMPUTING	72	98.61	3	1.8	95.83	3	1.2	3
	BCA3504(B)	MACHINE LEARNING	72	90.28	3	1.8	98.61	3	1.2	3
	BCA3505	PROJECT	72	95.83	3	1.8				1.8
	BCA3506	PRACTICAL - I	72	98.61	3	1.8	98.61	3	1.2	3
	BCA3507	PRACTICAL – II	72	98.61	3	1.8	97.22	3	1.2	3
	BCA3508	PRACTICAL - III	72	98.61	3	1.8	95.83	3	1.2	3
VI	BCA3601	DATA ANALYTICS USING PYTHON	74	36.49	1	0.6	95.95	3	1.2	1.8
	BCA3602	NOSQL DATABASES	74	41.89	2	1.2	90.54	3	1.2	2.4
	BCA3603(A)	BIG DATA	74	59.46	2	1.2	93.24	3	1.2	2.4
	BCA3604(A)	DATA MINING	74	24.32	1	0.6	75.68	3	1.2	1.8
	BCA3605	PROJECT	74	97.3	3	1.8				1.8
	BCA3606	PRACTICAL - I	74	95.95	3	1.8	93.24	3	1.2	3
	BCA3607	PRACTICAL – II	74	90.54	3	1.8	95.95	3	1.2	3
		Total Average	1094	1223.72	39	23.4	226.53	39	15.6	39
		Average	72.93	81.58	2.6	1.56	81.77	2.6	1.04	2.6

	Levels of End Semester Examination					
Level 1	Below 40 % of students scoring more than average marks					
Level 2	40-59.99 % of students scored more than average marks					
Level 3	60 % and above students scoring more than average marks					
	Levels of Continuous Internal Assessment					
Level 1	Below 40 % of students scoring more than average marks					
Level 2	40-59.99 % of students scoring more than average marks					
Level 3	60 % and above students scoring more than average marks					

Average Attainment by Direct Method	Average Attainment by Indirect Method	70% of Average Attainment by direct method	30 % of Average Attainment by indirect method	Average	Attainment Level
2.6	3	1.82	0.9	2.72	5

Program Outcome Level	Target Attainment
Level 1	0.5 - 1.0
Level 2	1.0 - 1.5
Level 3	1.5 - 2.0
Level 4	2.0 - 2.5
Level 5	2.5 - 3.0



Tuljaram Chaturchand College of Arts, Science & Commerce, Baramati (Autonomous)

Course and Program Outcome Attainment

Department of Dairy Technology

Under Graduate Program : B.Voc.Dairy Technology

Sem	Course Code	Course Title	Total No.of Students	% of Students above 60 % in ESE	Level of Attainment ESE	Level in	% of Students above 60 % in CIA	Level of Attain ment CIA	40 % Attainment Level in CIA exam (II)	Attain ment of Course (I+II)
V	DT-501 T	QUALITY ASSURANCE AND WASTE MANAGEMENT	36	100	3	1.8	83.33	3	1.2	3
	DT-502 T	FAT RICH MILK PRODUCTS	12	100	3	1.8	100	3	1.2	3
	DT-503 T	DAIRY PLANT MANAGEMENT	35	91.43	3	1.8	88.57	3	1.2	3
	DT-5.1 P	QUALITY ASSURANCE AND WASTE MANAGEMENT-I	12	91.67	3	1.8				1.8
	DT-5.2 P	FAT RICH MILK PRODUCTS-I	35	40	2	1.2	51.43	2	0.8	2
	DT-5.3 P	PROJECT	12	75	3	1.8	50	2	0.8	2.6
VI	DT-601 T	DAIRY PRODUCT DEVELOPMENT	47	63.83	3	1.8	61.7	3	1.2	3
	DT-602 T	PACKAGING TECHNOLOGY	47	34.04	1	0.6	46.81	2	0.8	1.4
	DT-603 T	ENTREPRENEURSHIP DEVELOPMENT	47	72.34	3	1.8	44.68	2	0.8	2.6
	DT-6.1 P	DAIRY PRODUCT DEVELOPMENT-I	47	68.09	3	1.8	38.3	1	0.4	2.2
	DT-6.2 P	PACKAGING TECHNOLOGY-I	47	65.96	3	1.8	53.19	2	0.8	2.6
	DT-6.3 P	IN-PLANT TRAINING	47	46.81	2	1.2	61.7	3	1.2	2.4
		Total	424	849.17	32	19.2	679.71	26	10.4	29.6
		Average	35.33	70.76	2.67	1.6	56.64	2.17	0.87	2.47



	Levels of End Semester Examination					
Level 1	Below 40 % of students scoring more than average marks					
Level 2	40-59.99 % of students scored more than average marks					
Level 3	60 % and above students scoring more than average marks					
	Levels of Continuous Internal Assessment					
Level 1	Below 40 % of students scoring more than average marks					
Level 2	40-59.99 % of students scoring more than average marks					
Level 3	60 % and above students scoring more than average marks					

Average Attainment by Direct Method	Average Attainment by Indirect Method	70% of Average Attainment by direct method	30 % of Average Attainment by indirect method	Average	Attainment Level
2.47	3	1.73	0.9	2.63	5

Program Outcome Level	Target Attainment
Level 1	0.5 - 1.0
Level 2	1.0 - 1.5
Level 3	1.5 - 2.0
Level 4	2.0 - 2.5
Level 5	2.5 - 3.0



Tuljaram Chaturchand College of Arts, Science & Commerce, Baramati (Autonomous)

Course and Program Outcome Attainment

Department of Defence Studies

Under Graduate Program : B.A. Defence Studies

Sem	Course Code	Course Title	Total No.of Students	% of Students above 60 % in ESE	Level of Attainment ESE	60 % Attainment Level in enditerm exam (I)	% of Students above 60 % in CIA	Level of Attain ment CIA	40 % Attainment Level in CIA exam (II)	Attain ment of Course (I+II)
٧	DEFGEN3501	INDIAS NATIONAL SECURITY IN 21ST CENTURY OR WAR AND CONTEMPORY WARFARE	41	92.68	3	1.8	75.61	3	1.2	3
	DEFSPL3502	INTERNATIONAL AND REGIONAL ORGANIZATIONS	21	61.9	3	1.8	42.86	2	0.8	2.6
	DEFSPL3503	DEFENCE ECONOMICS	21	47.62	2	1.2	80.95	3	1.2	2.4
VI	DEFGEN3601	INDIAS NATIONAL SECURITY IN 21ST CENTURY OR WAR AND CONTEMPORY	42	40.48	2	1.2	92.86	3	1.2	2.4
	DEFSPL3602	INTERNATIONAL AND REGIONAL ORGANIZATIONS	21	4.76	1	0.6	76.19	3	1.2	1.8
	DEFSPL3603	DEFENCE ECONOMICS	21	19.05	1	0.6	66.67	3	1.2	1.8
		Total	167	266.49	12	7.2	435.14	17	6.8	14
		Average	27.83	44.42	2	1.2	72.52	2.83	1.13	2.33



	Levels of End Semester Examination					
Level 1	Below 40 % of students scoring more than average marks					
Level 2	40-59.99 % of students scored more than average marks					
Level 3	60 % and above students scoring more than average marks					
	Levels of Continuous Internal Assessment					
Level 1	Below 40 % of students scoring more than average marks					
Level 2	40-59.99 % of students scoring more than average marks					
Level 3	60 % and above students scoring more than average marks					

Average Attainment by Direct Method	Average Attainment by Indirect Method	70% of Average Attainment by direct method	30 % of Average Attainment by indirect method	Average	Attainment Level
2.33	3	1.63	0.9	2.53	5

Program Outcome Level	Target Attainment
Level 1	0.5 - 1.0
Level 2	1.0 - 1.5
Level 3	1.5 - 2.0
Level 4	2.0 - 2.5
Level 5	2.5 - 3.0



Tuljaram Chaturchand College of Arts, Science & Commerce, Baramati (Autonomous)

Course and Program Outcome Attainment

Department of E-Commerce

Under Graduate Program : B.Voc. E-Commerce

Sem	Course Code	Course Title	Total No.of Students	% of Students above 60 %	Level of Attainment ESE	Level in	% of Students above 60 % in CIA	Level of Attain ment CIA	40 % Attainment Level in CIA	Attain ment of Course (I+II)
				in ESE		exam (I)	70 111 0211		exam (II)	, ,
V	ECDM-501T	ENTREPRENEURSHIP DEVELOPMENT & PROJECT MANAGEMENT	24	91.67	3	1.8	58.33	2	0.8	2.6
	ECDM-502T	MARKETING RESEARCH	24	83.33	3	1.8	66.67	3	1.2	3
	ECDM-503T	HUMAN RESOURCES MANAGEMENT	24	87.5	3	1.8	75	3	1.2	3
	ECDM-504P	SOCIAL MEDIA MARKETING - II	24	62.5	3	1.8	66.67	3	1.2	3
	ECDM-505P	GRAPHICS DESIGNS FOR DIGITAL MARKETING	24	54.17	2	1.2	58.33	2	0.8	2
	ECDM-506P	PROJECT - I PROJECT REPORT ON SOCIAL MEDIA MARKETING	24	58.33	2	1.2	54.17	2	0.8	2
VI	ECDM-601T	DIGITAL MEDIA AND THE LAW	24	41.67	2	1.2	100	3	1.2	2.4
	ECDM-602T	INTEGRATED MARKETING COMMUNICATION	24	70.83	3	1.8	100	3	1.2	3
	ECDM-603T	ADVANCE DIGITAL MARKETING - I	24	66.67	3	1.8	87.5	3	1.2	3
	ECDM-604P	ADVANCE DIGITAL MARKETING - II	24	83.33	3	1.8	58.33	2	0.8	2.6
	ECDM-605P	PROJECT - II PROJECT REPORT ON WEB DEVELOPMENT	24	79.17	3	1.8	87.5	3	1.2	3
	ECDM-606P	PROJECT - III PROJECT REPORT ON ADVANCE DIGITAL MARKETING	24	95.83	3	1.8	58.33	2	0.8	2.6
		Total	288	875	33	19.8	870.83	31	12.4	32.2
		Average	24	72.92	2.75	1.65	72.57	2.58	1.03	2.68



	Levels of End Semester Examination					
Level 1	Below 40 % of students scoring more than average marks					
Level 2	40-59.99 % of students scored more than average marks					
Level 3	60 % and above students scoring more than average marks					
	Levels of Continuous Internal Assessment					
Level 1	Below 40 % of students scoring more than average marks					
Level 2	40-59.99 % of students scoring more than average marks					
Level 3	60 % and above students scoring more than average marks					

Average Attainment by Direct Method	Average Attainment by Indirect Method	70% of Average Attainment by direct method	30 % of Average Attainment by indirect method	Average	Attainment Level
2.68	3	1.88	0.9	2.78	5

Program Outcome Level	Target Attainment
Level 1	0.5 - 1.0
Level 2	1.0 - 1.5
Level 3	1.5 - 2.0
Level 4	2.0 - 2.5
Level 5	2.5 - 3.0



Tuljaram Chaturchand College of Arts, Science & Commerce, Baramati (Autonomous) Course and Program Outcome Attainment

Department of Environment

Under Graduate Program : B.Sc. Environmental Science Attainment of Course Outcomes (Direct Attainment) for Academic Year 2021 - 2022

Sem	Course Code	Course Title	Total No.of Students	% of Students above 60 % in ESE	Level of Attainment ESE	60 % Attainment Level in enditerm exam (I)	% of Students above 60 % in CIA	Level of Attain ment CIA	40 % Attainment Level in CIA exam (II)	Attain ment of Course (I+II)
V	EVS3501	ECOSYSTEM MANAGEMENT	13	100	3	1.8	100	3	1.2	3
	EVS3502	WILDLIFE BIOLOGY	13	100	3	1.8	100	3	1.2	3
	EVS3503	GEOSCIENCE	13	100	3	1.8	84.62	3	1.2	3
	EVS3504	NATURE CONSERVATION	13	100	3	1.8	100	3	1.2	3
	EVS3505	ENVIRONMENTAL GOVERNANCE, LAWS AND ETHICS	13	100	3	1.8	100	3	1.2	3
	EVS3506	ENVIRONMENTAL BIOTECHNOLOGY	13	100	3	1.8	100	3	1.2	3
	EVS3507	ENVIRONMENTAL SCIENCE PRACTICAL - I	13	92.31	3	1.8	100	3	1.2	3
	EVS3508	ENVIRONMENTAL SCIENCE PRACTICAL – II	13	92.31	3	1.8	84.62	3	1.2	3
	EVS3509	ENVIRONMENTAL SCIENCE PRACTICAL – III	13	100	3	1.8	100	3	1.2	3
VI	EVS3601	CLIMATE CHANGE	13	61.54	3	1.8	61.54	3	1.2	3
	EVS3602	ANALYTICAL METHODS	13	46.15	2	1.2	100	3	1.2	2.4
	EVS3603	SUSTAINABLE DEVELOPMENT	13	53.85	2	1.2	92.31	3	1.2	2.4
	EVS3604	ENVIRONMENTAL STATISTICS	13	61.54	3	1.8	92.31	3	1.2	3
	EVS3605	ENVIRONMENTAL RISK AND ASSESSMENT MANAGEMENT	13	69.23	3	1.8	92.31	3	1.2	3
	EVS3606	ENVIRONMENTAL ECONOMICS AND AUDIT	13	69.23	3	1.8	100	3	1.2	3
	EVS3607	ENVIRONMENTAL SCIENCE PRACTICAL - I	13	92.31	3	1.8	61.54	3	1.2	3
	EVS3608	ENVIRONMENTAL SCIENCE PRACTICAL – II	13	92.31	3	1.8	76.92	3	1.2	3
	EVS3609	PROJECT	13	92.31	3	1.8	76.92	3	1.2	3

Total	234	1523.09	52	31.2	623.09	54	21.6	52.8
Average	13	84.62	2.89	1.73	90.17	3	1.2	2.93



	Levels of End Semester Examination					
Level 1	Below 40 % of students scoring more than average marks					
Level 2	40-59.99 % of students scored more than average marks					
Level 3	60 % and above students scoring more than average marks					
	Levels of Continuous Internal Assessment					
Level 1	Below 40 % of students scoring more than average marks					
Level 2	40-59.99 % of students scoring more than average marks					
Level 3	60 % and above students scoring more than average marks					

Average Attainment by Direct Method	Average Attainment by Indirect Method	70% of Average Attainment by direct method	30 % of Average Attainment by indirect method	Average	Attainment Level
2.93	3	2.05	0.9	2.95	5

Program Outcome Level	Target Attainment
Level 1	0.5 - 1.0
Level 2	1.0 - 1.5
Level 3	1.5 - 2.0
Level 4	2.0 - 2.5
Level 5	2.5 - 3.0



Tuljaram Chaturchand College of Arts, Science & Commerce, Baramati (Autonomous)

Course and Program Outcome Attainment

Department of Philosophy

Under Graduate Program : B.A. Philosophy

Sem	Course Code	Course Title	Total No.of Students	% of Students above 60 % in ESE	Level of Attainment ESE	60 % Attainment Level in enditerm exam (I)	% of Students above 60 % in CIA	Level of Attain ment CIA	40 % Attainment Level in CIA exam (II)	Attain ment of Course (I+II)
٧	PHILGEN3501	MODERN INDIAN PHILOSOPHER	25	84	3	1.8	100	3	1.2	3
	PHILSPL3502	INDIAN & WESTERN PHILOSOPHY	15	66.67	3	1.8	93.33	3	1.2	3
	PHILSPL3503	JAIN PHILOSOPHY	15	80	3	1.8	93.33	3	1.2	3
VI	PHILGEN3601	MODERN INDIAN PHILOSOPHER	25	44	2	1.2	84	3	1.2	2.4
	PHILSPL3602	INDIAN & WESTERN PHILOSOPHY	15	40	2	1.2	93.33	3	1.2	2.4
	PHILSPL3603	JAIN PHILOSOPHY	15	60	3	1.8	100	3	1.2	3
		Total	110	374.67	16	9.6	563.99	18	7.2	16.8
		Average	18.33	62.44	2.67	1.6	94	3	1.2	2.8



	Levels of End Semester Examination					
Level 1	Below 40 % of students scoring more than average marks					
Level 2	40-59.99 % of students scored more than average marks					
Level 3	60 % and above students scoring more than average marks					
	Levels of Continuous Internal Assessment					
Level 1	Below 40 % of students scoring more than average marks					
Level 2	40-59.99 % of students scoring more than average marks					
Level 3	60 % and above students scoring more than average marks					

Average Attainment by Direct Method	Average Attainment by Indirect Method	70% of Average Attainment by direct method	30 % of Average Attainment by indirect method	Average	Attainment Level
2.8	3	1.96	0.9	2.86	5

Program Outcome Level	Target Attainment
Level 1	0.5 - 1.0
Level 2	1.0 - 1.5
Level 3	1.5 - 2.0
Level 4	2.0 - 2.5
Level 5	2.5 - 3.0



Tuljaram Chaturchand College of Arts, Science & Commerce, Baramati (Autonomous)

Course and Program Outcome Attainment

Department of Retail

Under Graduate Program : B.Voc. Retail Management

Sem	Course Code	Course Title	Total No.of Students	% of Students above 60 % in ESE	Level of Attainment ESE	60 % Attainment Level in end⊓term exam (I)	% of Students above 60 % in CIA	Level of Attain ment CIA	40 % Attainment Level in CIA exam (II)	Attain ment of Course (I+II)
٧	RM-1501 T	MARKETING RESEARCH	29	82.76	3	1.8	31.03	1	0.4	2.2
	RM-1502 T	BANK FINANCE	29	100	3	1.8	75.86	3	1.2	3
	RM-1503 T	HUMAN RESOURCE MANAGEMENT FOR RETAIL MANAGEMENT	29	100	3	1.8	34.48	1	0.4	2.2
	RM-1504 P	INTERNSHIP	29	100	3	1.8	72.41	3	1.2	3
	RM-1505 P	MATERIAL AND LOGISTICS MANAGEMENT	11	100	3	1.8	18.18	1	0.4	2.2
	RM-1506 P	RETAIL STORE OPERATION-III	29	96.55	3	1.8	93.1	3	1.2	3
VI	RM-1601 T	MARKETING MANAGEMENT	40	27.5	1	0.6	87.5	3	1.2	1.8
	RM-1602 T	RETAIL FINANCIAL SERVICES	40	42.5	2	1.2	92.5	3	1.2	2.4
	RM-1603 T	ENTREPRENEURSHIP DEVELOPMENT	40	60	3	1.8	60	3	1.2	3
	RM-1604 P	INTERNSHIP	40	100	3	1.8	95	3	1.2	3
	RM-1605 P	E-COMMERCE AND DIGITAL MARKETING	40	30	1	0.6	77.5	3	1.2	1.8
	RM-1606 P	RETAIL STORE OPERATION-IV	40	90	3	1.8	62.5	3	1.2	3
		Total	396	929.31	31	18.6	800.06	30	12	30.6
		Average	33	77.44	2.58	1.55	66.67	2.5	1	2.55



	Levels of End Semester Examination					
Level 1	Below 40 % of students scoring more than average marks					
Level 2	40-59.99 % of students scored more than average marks					
Level 3	60 % and above students scoring more than average marks					
	Levels of Continuous Internal Assessment					
Level 1	Below 40 % of students scoring more than average marks					
Level 2	40-59.99 % of students scoring more than average marks					
Level 3	60 % and above students scoring more than average marks					

Average Attainment by Direct Method	Average Attainment by Indirect Method	70% of Average Attainment by direct method	30 % of Average Attainment by indirect method	Average	Attainment Level
2.55	3	1.78	0.9	2.68	5

Program Outcome Level	Target Attainment
Level 1	0.5 - 1.0
Level 2	1.0 - 1.5
Level 3	1.5 - 2.0
Level 4	2.0 - 2.5
Level 5	2.5 - 3.0



Tuljaram Chaturchand College of Arts, Science & Commerce, Baramati (Autonomous)

Course and Program Outcome Attainment

Department of Sociology

Under Graduate Program: B.A. Sociology

Sem	Course Code	Course Title	Total No.of Students	% of Students above 60 % in ESE	Level of Attainment ESE	60 % Attainment Level in enditerm exam (I)	% of Students above 60 % in CIA	Level of Attain ment CIA	40 % Attainment Level in CIA exam (II)	Attain ment of Course (I+II)
V	SOCGEN3501	WORK AND SOCIETY / CRIME AND SOCIETY	19	94.74	3	1.8	84.21	3	1.2	3
	SOCSPL3502	SOCIAL RESEARCH METHODS	5	80	3	1.8	80	3	1.2	3
	SOCSPL3503	CONTEMPORARY INDIAN SOCIETY	5	100	3	1.8	80	3	1.2	3
VI	SOCGEN3601	WORK AND SOCIETY / CRIME AND SOCIETY	20	55	2	1.2	90	3	1.2	2.4
	SOCSPL3602	SOCIAL RESEARCH METHODS	6	33.33	1	0.6	66.67	3	1.2	1.8
	SOCSPL3603	CONTEMPORARY INDIAN SOCIETY	6	33.33	1	0.6	100	3	1.2	1.8
		Total	61	396.4	13	7.8	500.88	18	7.2	15
		Average	10.17	66.07	2.17	1.3	83.48	3	1.2	2.5



	Levels of End Semester Examination					
Level 1	Below 40 % of students scoring more than average marks					
Level 2	40-59.99 % of students scored more than average marks					
Level 3	60 % and above students scoring more than average marks					
	Levels of Continuous Internal Assessment					
Level 1	Below 40 % of students scoring more than average marks					
Level 2	40-59.99 % of students scoring more than average marks					
Level 3	60 % and above students scoring more than average marks					

Average Attainment by Direct Method	Average Attainment by Indirect Method	70% of Average Attainment by direct method	30 % of Average Attainment by indirect method	Average	Attainment Level
2.5	3	1.75	0.9	2.65	5

Program Outcome Level	Target Attainment
Level 1	0.5 - 1.0
Level 2	1.0 - 1.5
Level 3	1.5 - 2.0
Level 4	2.0 - 2.5
Level 5	2.5 - 3.0



Tuljaram Chaturchand College of Arts, Science & Commerce, Baramati (Autonomous)

Course and Program Outcome Attainment

Department of Food Processing

Under Graduate Program : B.Voc. Food Processing

Sem	Course Code	Course Title	Total No.of Students	% of Students above 60 % in ESE	Level of Attainment ESE	60 % Attainment Level in enditerm exam (I)	% of Students above 60 % in CIA	Level of Attain ment CIA	40 % Attainment Level in CIA exam (II)	Attain ment of Course (I+II)
٧	FP-13 T	DAIRY TECHNOLOGY	43	100	3	1.8	100	3	1.2	3
	FP-14 T	FOOD QUALITY, LAWS AND REGULATIONS	4	100	3	1.8	100	3	1.2	3
	FP-15 T	PRINCIPLE OF POST HARVEST TECHNOLOGY	43	100	3	1.8	100	3	1.2	3
	FP-5.1 P	PRACTICAL OF DAIRY TECHNOLOGY	4	75	3	1.8	100	3	1.2	3
	FP-5.2 P	ENTREPRENEURSHIP DEVELOPMENT	43	100	3	1.8	100	3	1.2	3
	FP-5.3 P	PROJECT	4	75	3	1.8	100	3	1.2	3
VI	FP-16 T	ANIMAL PRODUCT TECHNOLOGY	47	55.32	2	1.2	100	3	1.2	2.4
	FP-17 T	FOOD, SAFETY, HYGIENE AND SANITATION	47	51.06	2	1.2	100	3	1.2	2.4
	FP-18 T	PACKAGING TECHNOLOGY	47	38.3	1	0.6	100	3	1.2	1.8
	FP-6.1 P	ANIMAL PRODUCT TECHNOLOGY	47	55.32	2	1.2	100	3	1.2	2.4
	FP-6.2 P	PRACTICAL OF PACKAGING TECHNOLOGY	47	12.77	1	0.6	100	3	1.2	1.8
	FP-6.3 P	INTERNSHIP	47	55.32	2	1.2	100	3	1.2	2.4
		Total	423	818.09	28	16.8	1200	36	14.4	31.2
		Average	35.25	68.17	2.33	1.4	100	3	1.2	2.6



Levels of End Semester Examination							
Level 1	Below 40 % of students scoring more than average marks						
Level 2	40-59.99 % of students scored more than average marks						
Level 3	60 % and above students scoring more than average marks						
	Levels of Continuous Internal Assessment						
Level 1	Below 40 % of students scoring more than average marks						
Level 2	40-59.99 % of students scoring more than average marks						
Level 3	60 % and above students scoring more than average marks						

Average Attainment by Direct Method	Average Attainment by Indirect Method	70% of Average Attainment by direct method	30 % of Average Attainment by indirect method	Average	Attainment Level
2.6	3	1.82	0.9	2.72	5

Program Outcome Level	Target Attainment
Level 1	0.5 - 1.0
Level 2	1.0 - 1.5
Level 3	1.5 - 2.0
Level 4	2.0 - 2.5
Level 5	2.5 - 3.0



Tuljaram Chaturchand College of Arts, Science & Commerce, Baramati (Autonomous)

Course and Program Outcome Attainment

Department of Journalism

Under Graduate Program : B.Voc. Journalism & Mass Communication Attainment of Course Outcomes (Direct Attainment) for Academic Year 2021 - 2022


Sem	Course Code	Course Title	Total No.of Students	% of Students above 60 % in ESE	Level of Attainment ESE	60 % Attainment Level in enditerm exam (I)	% of Students above 60 % in CIA		40 % Attainment Level in CIA exam (II)	Attain ment of Course (I+II)
V	JR-501 T	NEW MEDIA	30	90	3	1.8	76.67	3	1.2	3
	JR-502 T	INTRODUCTION TO MEDIA RESEARCH	30	20	1	0.6	3.33	1	0.4	1
	JR-503 T	MASS COMMUNICATION THEORY	30	76.67	3	1.8	30	1	0.4	2.2
	JR-504 P	NEW MEDIA-V	30	3.33	1	0.6				0.6
	JR-505 P	VIDEO PRODUCTION PROJECT (SHORT FILM/DOCUMENTARY)	30	13.33	1	0.6	10	1	0.4	1
	JR-506 P	INDUSTRY INTERNSHIP	32	71.88	3	1.8				1.8
VI	JR-601 T	BASICS OF ADVERTISING	32	34.38	1	0.6	56.25	2	0.8	1.4
	JR-602 T	BASICS OF PUBLIC RELATIONS	32	37.5	1	0.6	50	2	0.8	1.4
	JR-603 T	MEDIA MANAGEMENT	32	28.12	1	0.6	12.5	1	0.4	1
	JR-604 P	ADVERTISING PRACTICES	32	59.38	2	1.2	81.25	3	1.2	2.4
	JR-605 P	DISSERTATION/IN-DEPTH REPORTING (IDR)	32	9.38	1	0.6	71.88	3	1.2	1.8
	JR-606 P	INTERNSHIP	32	37.5	1	0.6				0.6
		Total	374	481.47	19	11.4	391.88	17	6.8	18.2
		Average	31.17	40.12	1.58	0.95	32.66	1.42	0.57	1.52



Levels of End Semester Examination						
Level 1	Below 40 % of students scoring more than average marks					
Level 2	40-59.99 % of students scored more than average marks					
Level 3	60 % and above students scoring more than average marks					
	Levels of Continuous Internal Assessment					
Level 1	Below 40 % of students scoring more than average marks					
Level 2	40-59.99 % of students scoring more than average marks					
Level 3	60 % and above students scoring more than average marks					

Average Attainment by Direct Method	Average Attainment by Indirect Method	70% of Average Attainment by direct method	30 % of Average Attainment by indirect method	Average	Attainment Level
1.52	3	1.06	0.9	1.96	3

Program Outcome Level	Target Attainment
Level 1	0.5 - 1.0
Level 2	1.0 - 1.5
Level 3	1.5 - 2.0
Level 4	2.0 - 2.5
Level 5	2.5 - 3.0



Tuljaram Chaturchand College of Arts, Science & Commerce, Baramati (Autonomous)

Course and Program Outcome Attainment

Department of Computer Science

Under Graduate Program : B.Sc.Computer Science

Sem	Course Code	Course Title	Total No.of Students	% of Students above 60 % in ESE	Level of Attainment ESE	60 % Attainment Level in endlterm exam (I)	% of Students above 60 % in CIA	Level of Attain ment CIA	40 % Attainment Level in CIA exam (II)	Attain ment of Course (I+II)
V	CSCO3501	SYSTEM PROGRAMMING & OPERATING SYSTEM	143	95.8	3	1.8	88.81	3	1.2	3
	CSCO3502	THEORETICAL COMPUTER SCIENCE	143	100	3	1.8	86.01	3	1.2	3
	CSCO3503	COMPUTER NETWORKS - I	143	99.3	3	1.8	95.8	3	1.2	3
	CSCO3504	WEB DEVELOPMENT – I	143	95.8	3	1.8	86.71	3	1.2	3
	CSCO3505	ADVANCED PROGRAMMING IN JAVA	143	97.9	3	1.8	100	3	1.2	3
	CSCO3506	OBJECT ORIENTED SOFTWARE ENGINEERING	143	100	3	1.8	100	3	1.2	3
	CSCO3507	LAB COURSE I: BASED ON CSCO3501	143	86.01	3	1.8	100	3	1.2	3
	CSCO3508	LAB COURSE II: BASED ON CSCO3505	143	46.15	2	1.2	100	3	1.2	2.4
	CSCO3509	LAB COURSE III: BASED ON CSCO3504	143	57.34	2	1.2	100	3	1.2	2.4
VI	CSCO3601	ADVANCED OPERATING SYSTEM	146	21.23	1	0.6	76.71	3	1.2	1.8
	CSCO3602	COMPILER CONSTRUCTION	146	9.59	1	0.6	58.22	2	0.8	1.4
	CSCO3603	COMPUTER NETWORKS - II	146	6.85	1	0.6	93.15	3	1.2	1.8
	CSCO3604	WEB DEVELOPMENT-II	146	12.33	1	0.6	83.56	3	1.2	1.8
	CSCO3605	ADVANCED JAVA TECHNOLOGIES – FRAMEWORKS	146	13.7	1	0.6	97.95	3	1.2	1.8
	CSCO3606	SOFTWARE METRICS & PROJECT MANAGEMENT	146	32.19	1	0.6	98.63	3	1.2	1.8
	CSCO3607	LAB COURSE I: BASED ON CSCO3601	146	75.34	3	1.8	92.47	3	1.2	3
	CSCO3608	LAB COURSE II: BASED ON CSCO3605 & MINI PROJECT USING JAVA	146	66.44	3	1.8	79.45	3	1.2	3
	CSCO3609	LAB COURSE III: BASED ON CSCO3604 & MINI PROJECT USING PHP.	146	54.79	2	1.2	76.03	3	1.2	2.4
								_		

Total	2601	1070.76	39	23.4	1613.5	53	21.2	44.6
Average	144.5	59.49	2.17	1.3	89.64	2.94	1.18	2.48



	Levels of End Semester Examination					
Level 1	1 Below 40 % of students scoring more than average marks					
Level 2	40-59.99 % of students scored more than average marks					
Level 3	60 % and above students scoring more than average marks					
	Levels of Continuous Internal Assessment					
Level 1	Below 40 % of students scoring more than average marks					
Level 2	40-59.99 % of students scoring more than average marks					
Level 3	60 % and above students scoring more than average marks					

Average Attainment by Direct Method	Average Attainment by Indirect Method	70% of Average Attainment by direct method	30 % of Average Attainment by indirect method	Average	Attainment Level
2.48	3	1.74	0.9	2.64	5

Program Outcome Level	Target Attainment
Level 1	0.5 - 1.0
Level 2	1.0 - 1.5
Level 3	1.5 - 2.0
Level 4	2.0 - 2.5
Level 5	2.5 - 3.0



Tuljaram Chaturchand College of Arts, Science & Commerce, Baramati (Autonomous)

Course and Program Outcome Attainment

Department of Statistics

Under Graduate Program: B.Sc.Statistics

Sem	Course Code	Course Title	Total No.of Students	% of Students above 60 % in ESE	Level of Attainment ESE	60 % Attainment Level in endlterm exam (I)	% of Students above 60 % in CIA	Level of Attain ment CIA	40 % Attainment Level in CIA exam (II)	Attain ment of Course (I+II)
V	STAT3501	DISTRIBUTION THEORY	48	95.83	3	1.8	93.75	3	1.2	3
	STAT3502	STATISTICAL INFERENCE- I	48	95.83	3	1.8	91.67	3	1.2	3
	STAT3503	SAMPLING METHODS	48	97.92	3	1.8	83.33	3	1.2	3
	STAT3504	DESIGN OF EXPERIMENTS	48	100	3	1.8	95.83	3	1.2	3
	STAT3505	C- PROGRAMMING	48	100	3	1.8	97.92	3	1.2	3
	STAT3506(A)	INTRODUCTION TO STOCHASTIC PROCESSES	48	89.58	3	1.8	77.08	3	1.2	3
	STAT3507	STATISTICS PRACTICAL- V	48	93.75	3	1.8	89.58	3	1.2	3
	STAT3508	STATISTICS PRACTICAL- VI	48	97.92	3	1.8	97.92	3	1.2	3
	STAT3509	STATISTICS PRACTICAL- VII	48	83.33	3	1.8	97.92	3	1.2	3
VI	STAT3601	INTRODUCTION TO REGRESSION ANALYSIS	48	47.92	2	1.2	97.92	3	1.2	2.4
	STAT3602	STATISTICAL INFERENCE- II	48	64.58	3	1.8	91.67	3	1.2	3
	STAT3603	STATISTICAL QUALITY CONTROL AND RELIABILITY	48	16.67	1	0.6	89.58	3	1.2	1.8
	STAT3604	OPERATIONS RESEARCH	48	68.75	3	1.8	91.67	3	1.2	3
	STAT3605	STATISTICAL COMPUTING USING R- SOFTWARE	48	50	2	1.2	97.92	3	1.2	2.4
	STAT3606(B)	ACTURIAL STATISTICS	48	39.58	1	0.6	45.83	2	0.8	1.4
	STAT3607	STATISTICS PRACTICAL- VIII	48	95.83	3	1.8	97.92	3	1.2	3
	STAT3608	STATISTICS PRACTICAL- IX	48	77.08	3	1.8	95.83	3	1.2	3
	STAT3609	PROJECT	48	97.92	3	1.8	97.92	3	1.2	3


Total	864	1412.49	48	28.8	1631.26	53	21.2	50
Average	48	78.47	2.67	1.6	90.63	2.94	1.18	2.78



	Levels of End Semester Examination					
Level 1	1 Below 40 % of students scoring more than average marks					
Level 2	40-59.99 % of students scored more than average marks					
Level 3	60 % and above students scoring more than average marks					
	Levels of Continuous Internal Assessment					
Level 1	Below 40 % of students scoring more than average marks					
Level 2	40-59.99 % of students scoring more than average marks					
Level 3	60 % and above students scoring more than average marks					

Average Attainment by Direct Method	Average Attainment by Indirect Method	70% of Average Attainment by direct method	30 % of Average Attainment by indirect method	Average	Attainment Level
2.78	3	1.95	0.9	2.85	5

Program Outcome Level	Target Attainment
Level 1	0.5 - 1.0
Level 2	1.0 - 1.5
Level 3	1.5 - 2.0
Level 4	2.0 - 2.5
Level 5	2.5 - 3.0



Tuljaram Chaturchand College of Arts, Science & Commerce, Baramati (Autonomous) Course and Program Outcome Attainment

Department of Zoology

Under Graduate Program: B.Sc.Zoology

Sem	Course Code	Course Title	Total No.of Students	% of Students above 60 % in ESE	Level of Attainment ESE	60 % Attainment Level in endlterm exam (I)	% of Students above 60 % in CIA	Level of Attain ment CIA	40 % Attainment Level in CIA exam (II)	Attain ment of Course (I+II)
V	ZOO3501	ANIMAL SYSTEMATICS & DIVERSITY-V	18	94.44	3	1.8	83.33	3	1.2	3
	ZOO3502	MAMMALIAN HISTOLOGY	18	88.89	3	1.8	88.89	3	1.2	3
	ZOO3503	BIOCHEMISTRY	18	100	3	1.8	66.67	3	1.2	3
	ZOO3504	ENVIRONMENTAL BIOLOGY & TOXICOLOGY	18	94.44	3	1.8	77.78	3	1.2	3
	ZOO3505	PARASITOLOGY	18	83.33	3	1.8	94.44	3	1.2	3
	ZOO3506	CELL BIOLOGY	18	100	3	1.8	83.33	3	1.2	3
	ZOO3507	ZOOLOGY PRACTICAL-V	18	94.44	3	1.8	100	3	1.2	3
	ZOO3508	ZOOLOGY PRACTICAL-VI	18	55.56	2	1.2	66.67	3	1.2	2.4
	ZOO3509	ZOOLOGY PRACTICAL-VII	18	94.44	3	1.8	66.67	3	1.2	3
VI	ZOO3601	BIOLOGICAL TECHNIQUES	18	38.89	1	0.6	100	3	1.2	1.8
	ZOO3602	MAMMALIAN PHYSIOLOGY & ENDOCRINOLOGY	18	16.67	1	0.6	100	3	1.2	1.8
	ZOO3603	GENETICS & MOLECULAR BIOLOGY	18	44.44	2	1.2	100	3	1.2	2.4
	ZOO3604	ORGANIC EVOLUTION	18	33.33	1	0.6	100	3	1.2	1.8
	ZOO3605	GENERAL EMBRYOLOGY	18	50	2	1.2	100	3	1.2	2.4
	ZOO3606	MEDICAL ENTOMOLOGY	18	66.67	3	1.8	100	3	1.2	3
	ZOO3607	ZOOLOGY PRACTICAL-VIII	18	94.44	3	1.8	94.44	3	1.2	3
	ZOO3608	ZOOLOGY PRACTICAL-IX	18	94.44	3	1.8	94.44	3	1.2	3
	ZOO3609	PROJECT	18	88.89	3	1.8	100	3	1.2	3


Total	324	1333.31	45	27	1616.66	54	21.6	48.6
Average	18	74.07	2.5	1.5	89.81	3	1.2	2.7



	Levels of End Semester Examination					
Level 1	1 Below 40 % of students scoring more than average marks					
Level 2	40-59.99 % of students scored more than average marks					
Level 3	60 % and above students scoring more than average marks					
	Levels of Continuous Internal Assessment					
Level 1	Below 40 % of students scoring more than average marks					
Level 2	40-59.99 % of students scoring more than average marks					
Level 3	60 % and above students scoring more than average marks					

Average Attainment by Direct Method	Average Attainment by Indirect Method	70% of Average Attainment by direct method	30 % of Average Attainment by indirect method	Average	Attainment Level
2.7	3	1.89	0.9	2.79	5

Program Outcome Level	Target Attainment
Level 1	0.5 - 1.0
Level 2	1.0 - 1.5
Level 3	1.5 - 2.0
Level 4	2.0 - 2.5
Level 5	2.5 - 3.0



Tuljaram Chaturchand College of Arts, Science & Commerce, Baramati (Autonomous)

Course and Program Outcome Attainment Department of Botany

Department of Botany

Under Graduate Program : B.Sc.Botany

Sem	Course Code	Course Title	Total No.of Students	% of Students above 60 % in ESE	Level of Attainment ESE	60 % Attainment Level in end⊪term exam (I)	% of Students above 60 % in CIA	Level of Attain ment CIA	40 % Attainment Level in CIA exam (II)	Attain ment of Course (I+II)
٧	BOT3501	CRYPTOGAMIC BOTANY (ALGAE, FUNGI, BRYOPHYTES & PTERIDOPHYTES)	24	95.83	3	1.8	100	3	1.2	3
	BOT3502	SPERMATOPHYTA AND PALAEOBOTANY	24	91.67	3	1.8	70.83	3	1.2	3
	BOT3503	CELL AND MOLECULAR BIOLOGY	24	100	3	1.8	100	3	1.2	3
	BOT3504	INDUSTRIAL BOTANY	24	58.33	2	1.2	91.67	3	1.2	2.4
	BOT3505	BIOSTATISTICS	24	91.67	3	1.8	95.83	3	1.2	3
	BOT3506	RESEARCH METHODOLOGY	24	87.5	3	1.8	95.83	3	1.2	3
	BOT3507	BOTANY PRACTICAL - I	24	91.67	3	1.8	100	3	1.2	3
	BOT3508	BOTANY PRACTICAL - II	24	95.83	3	1.8	100	3	1.2	3
	BOT3509	BOTANY PRACTICAL - III	24	66.67	3	1.8	79.17	3	1.2	3
VI	BOT3601	PLANT PHYSIOLOGY AND BIOCHEMISTRY	24	50	2	1.2	100	3	1.2	2.4
	BOT3602	PLANT BIOTECHNOLOGY	24	29.17	1	0.6	100	3	1.2	1.8
	BOT3603	GENETICS AND PLANT BREEDING	24	41.67	2	1.2	100	3	1.2	2.4
	BOT3604	PLANT PATHOLOGY	24	62.5	3	1.8	100	3	1.2	3
	BOT3605	PHARMACOGNOSY	24	66.67	3	1.8	95.83	3	1.2	3
	BOT3606	BOTANICAL TECHNIQUES	24	8.33	1	0.6	100	3	1.2	1.8
	BOT3607	BOTANY PRACTICAL - I	24	100	3	1.8	75	3	1.2	3
	BOT3608	BOTANY PRACTICAL - II	24	95.83	3	1.8	58.33	2	0.8	2.6
	BOT3609	PROJECT	24	95.83	3	1.8	29.17	1	0.4	2.2

Total	432	1329.17	47	28.2	1591.66	51	20.4	48.6
Average	24	73.84	2.61	1.57	88.43	2.83	1.13	2.7



	Levels of End Semester Examination					
Level 1	vel 1 Below 40 % of students scoring more than average marks					
Level 2	40-59.99 % of students scored more than average marks					
Level 3	60 % and above students scoring more than average marks					
	Levels of Continuous Internal Assessment					
Level 1	Below 40 % of students scoring more than average marks					
Level 2	40-59.99 % of students scoring more than average marks					
Level 3	60 % and above students scoring more than average marks					

Average Attainment by Direct Method	Average Attainment by Indirect Method	70% of Average Attainment by direct method	30 % of Average Attainment by indirect method	Average	Attainment Level
2.7	3	1.89	0.9	2.79	5

Program Outcome Level	Target Attainment
Level 1	0.5 - 1.0
Level 2	1.0 - 1.5
Level 3	1.5 - 2.0
Level 4	2.0 - 2.5
Level 5	2.5 - 3.0



Tuljaram Chaturchand College of Arts, Science & Commerce, Baramati (Autonomous)

Course and Program Outcome Attainment

Department of Chemistry

Under Graduate Program : B.Sc.Chemistry

Sem	Course Code	Course Title	Total No.of Students	% of Students above 60 % in ESE	Level of Attainment ESE	60 % Attainment Level in enditerm exam (I)	% of Students above 60 % in CIA	Level of Attain ment CIA	40 % Attainment Level in CIA exam (II)	Attain ment of Course (I+II)
V	CHEM3501	PHYSICAL CHEMISTRY- I	94	97.87	3	1.8	67.02	3	1.2	3
	CHEM3502	INORGANIC CHEMISTRY-I	94	97.87	3	1.8	90.43	3	1.2	3
	CHEM3503	ORGANIC CHEMISTRY-I	94	92.55	3	1.8	95.74	3	1.2	3
	CHEM3504	ANALYTICAL CHEMISTRY-I	94	92.55	3	1.8	67.02	3	1.2	3
	CHEM3505	INDUSTRIAL CHEMISTRY-I	94	97.87	3	1.8	72.34	3	1.2	3
	CHEM3506(D)	ENVIRONMENTAL AND GREEN CHEMISTRY-I	94	97.87	3	1.8	53.19	2	0.8	2.6
	CHEM3507	PHYSICAL CHEMISTRY PRACTICAL-I	94	87.23	3	1.8	97.87	3	1.2	3
	CHEM3508	INORGANIC CHEMISTRY PRACTICAL- I	94	96.81	3	1.8	87.23	3	1.2	3
	CHEM3509	ORGANIC CHEMISTRY PRACTICAL - I	94	93.62	3	1.8	95.74	3	1.2	3
VI	CHEM3601	PHYSICAL CHEMISTRY- II	94	15.96	1	0.6	92.55	3	1.2	1.8
	CHEM3602	INORGANIC CHEMISTRY-II	94	34.04	1	0.6	88.3	3	1.2	1.8
	CHEM3603	ORGANIC CHEMISTRY-II	94	6.38	1	0.6	90.43	3	1.2	1.8
	CHEM3604	ANALYTICAL CHEMISTRY-II	94	19.15	1	0.6	82.98	3	1.2	1.8
	CHEM3605	INDUSTRIAL CHEMISTRY-II	94	19.15	1	0.6	74.47	3	1.2	1.8
	CHEM3606(D)	ENVIRONMENTAL AND GREEN CHEMISTRY-II	94	4.26	1	0.6	59.57	2	0.8	1.4
	CHEM3607	PHYSICAL CHEMISTRY PRACTICAL-II OR PHYSICAL CHEMISTRY PROJECT	94	80.85	3	1.8	97.87	3	1.2	3
	CHEM3608	INORGANIC CHEMISTRY PRACTICAL- II OR INORGANIC CHEMISTRY PROJECT	94	78.72	3	1.8	90.43	3	1.2	3
	CHEM3609	ORGANIC CHEMISTRY PRACTICAL – II OR ORGANIC CHEMISTRY PROJECT	94	69.15	3	1.8	96.81	3	1.2	3

Total	1692	1181.9	42	25.2	1499.99	52	20.8	46
Average	94	65.66	2.33	1.4	83.33	2.89	1.16	2.56



	Levels of End Semester Examination					
Level 1	1 Below 40 % of students scoring more than average marks					
Level 2	40-59.99 % of students scored more than average marks					
Level 3	60 % and above students scoring more than average marks					
	Levels of Continuous Internal Assessment					
Level 1	Below 40 % of students scoring more than average marks					
Level 2	40-59.99 % of students scoring more than average marks					
Level 3	60 % and above students scoring more than average marks					

Average Attainment by Direct Method	Average Attainment by Indirect Method	70% of Average Attainment by direct method	30 % of Average Attainment by indirect method	Average	Attainment Level
2.56	3	1.79	0.9	2.69	5

Program Outcome Level	Target Attainment
Level 1	0.5 - 1.0
Level 2	1.0 - 1.5
Level 3	1.5 - 2.0
Level 4	2.0 - 2.5
Level 5	2.5 - 3.0



Tuljaram Chaturchand College of Arts, Science & Commerce, Baramati (Autonomous)

Course and Program Outcome Attainment

Department of Commerce

Under Graduate Program: B.Com.

Sem	Course Code	Course Title	Total No.of Students	% of Students above 60 % in ESE	Level of Attainment ESE	60 % Attainment Level in enditerm exam (I)	% of Students above 60 % in CIA	Level of Attain ment CIA	40 % Attainment Level in CIA exam (II)	Attain ment of Course (I+II)
V	COMBRF3501	BUSINESS REGULATORY FRAMEWORK-I	422	86.97	3	1.8	65.4	3	1.2	3
	COMAA3502	ADVANCED ACCOUNTING - I	422	96.21	3	1.8	88.15	3	1.2	3
	COMIE3503	INTERNATIONAL ECONOMICS - I	422	93.84	3	1.8	92.42	3	1.2	3
	COMA3504	AUDITING	422	75.59	3	1.8	63.03	3	1.2	3
	COMMM3505A	MARKETING MANAGEMENT - III	135	46.67	2	1.2	84.44	3	1.2	2.4
	COMCWA3505	COST AND WORKS ACCOUNTING - III	144	97.22	3	1.8	85.42	3	1.2	3
	COMBF3505C	BANKING AND FINANCE - III	119	90.76	3	1.8	67.23	3	1.2	3
	COMBS3505D	BUSINESS STATISTICS - III	24	29.17	1	0.6	8.33	1	0.4	1
	COMMM3506A	MARKETING MANAGEMENT - IV	135	91.85	3	1.8	87.41	3	1.2	3
	COMCWA3506	COST AND WORKS ACCOUNTING - IV	144	95.14	3	1.8	93.75	3	1.2	3
	COMBF3506C	BANKING AND FINANCE - IV	119	83.19	3	1.8	45.38	2	0.8	2.6
	COMBS3506D	BUSINESS STATISTICS - IV	24	45.83	2	1.2	33.33	1	0.4	1.6
VI	COMAA3602	ADVANCED ACCOUNTING - II	422	10.9	1	0.6	91.71	3	1.2	1.8
	COMBRF3601	BUSINESS REGULATORY FRAMEWORK-II	422	20.85	1	0.6	93.6	3	1.2	1.8
	COMBRF3601	BUSINESS REGULATORY FRAMEWORK-II	422	20.85	1	0.6	93.6	3	1.2	1.8
	COMAA3602	ADVANCED ACCOUNTING - II	422	10.9	1	0.6	91.71	3	1.2	1.8
	COMIE3603	INTERNATIONAL ECONOMICS - II	422	28.44	1	0.6	90.28	3	1.2	1.8
	COMT3604	TAXATION	422	17.54	1	0.6	93.13	3	1.2	1.8
	COMMM3605A	MARKETING MANAGEMENT - V	135	20	1	0.6	94.81	3	1.2	1.8
				İ						

VI	COMCWA3605	COST AND WORKS ACCOUNTING - V	144	18.75	1	0.6	97.22	3	1.2	1.8
	COMBF3605C	BANKING AND FINANCE - V	119	22.69	1	0.6	87.39	3	1.2	1.8
	COMBS3605D	BUSINESS STATISTICS - V	24	4.17	1	0.6	91.67	3	1.2	1.8
	COMMM3606A	MARKETING MANAGEMENT - VI	135	8.15	1	0.6	86.67	3	1.2	1.8
	COMCWA3606	COST AND WORKS ACCOUNTING- VI	144	36.81	1	0.6	84.03	3	1.2	1.8
	COMBF3606C	BANKING AND FINANCE – VI	119	25.21	1	0.6	88.24	3	1.2	1.8
	COMBS3606D	BUSINESS STATISTICS - VI	24	20.83	1	0.6	100	3	1.2	1.8
		Total	5908	1198.53	46	27.6	2098.35	73	29.2	56.8
		Average	227.23	46.1	1.77	1.06	80.71	2.81	1.12	2.18





	Levels of End Semester Examination					
Level 1	1 Below 40 % of students scoring more than average marks					
Level 2	40-59.99 % of students scored more than average marks					
Level 3	60 % and above students scoring more than average marks					
	Levels of Continuous Internal Assessment					
Level 1	Below 40 % of students scoring more than average marks					
Level 2	40-59.99 % of students scoring more than average marks					
Level 3	60 % and above students scoring more than average marks					

Average Attainment by Direct Method	Average Attainment by Indirect Method	70% of Average Attainment by direct method	30 % of Average Attainment by indirect method	Average	Attainment Level
2.18	3	1.53	0.9	2.43	4

Program Outcome Level	Target Attainment
Level 1	0.5 - 1.0
Level 2	1.0 - 1.5
Level 3	1.5 - 2.0
Level 4	2.0 - 2.5
Level 5	2.5 - 3.0



Tuljaram Chaturchand College of Arts, Science & Commerce, Baramati (Autonomous)

Course and Program Outcome Attainment

Department of Economics

Under Graduate Program : B.A. Economics

Sem	Course Code	Course Title	Total No.of Students	% of Students above 60 % in ESE	Level of Attainment ESE		% of Students above 60 % in CIA	Level of Attain ment CIA	40 % Attainment Level in CIA exam (II)	Attain ment of Course (I+II)
٧	ECOGEN3501	ECONOMIC DEVELOPMENT AND PLANNING-I	71	100	3	1.8	94.37	3	1.2	3
	ECOSPL3502	INTERNATIONAL ECONOMICS-I	37	100	3	1.8	89.19	3	1.2	3
	ECOSPL3503	ELEMENTARY QUANTITATIVE TECHNIQUE-I	37				97.3	3	1.2	1.2
VI	ECOGEN3601	ECONOMIC DEVELOPMENT AND PLANNING-II	71	15.49	1	0.6	91.55	3	1.2	1.8
	ECOSPL3602	INTERNATIONAL ECONOMICS-II	37	40.54	2	1.2	91.89	3	1.2	2.4
	ECOSPL3603	ELEMENTARY QUANTITATIVE TECHNIQUE-II	37	35.14	1	0.6	67.57	3	1.2	1.8
		Total	290	291.17	10	6	531.87	18	7.2	13.2
		Average	48.33	48.53	1.67	1	88.64	3	1.2	2.2



	Levels of End Semester Examination
Level 1	Below 40 % of students scoring more than average marks
Level 2	40-59.99 % of students scored more than average marks
Level 3	60 % and above students scoring more than average marks
	Levels of Continuous Internal Assessment
Level 1	Below 40 % of students scoring more than average marks
Level 2	40-59.99 % of students scoring more than average marks
Level 3	60 % and above students scoring more than average marks

Average Attainment by Direct Method	Average Attainment by Indirect Method	70% of Average Attainment by direct method	30 % of Average Attainment by indirect method	Average	Attainment Level
2.2	3	1.54	0.9	2.44	4

Program Outcome Level	Target Attainment
Level 1	0.5 - 1.0
Level 2	1.0 - 1.5
Level 3	1.5 - 2.0
Level 4	2.0 - 2.5
Level 5	2.5 - 3.0



Tuljaram Chaturchand College of Arts, Science & Commerce, Baramati (Autonomous)

Course and Program Outcome Attainment

Department of Electronics

Under Graduate Program : B.Sc.Electronics

Sem	Course Code	Course Title	Total No.of Students	% of Students above 60 % in ESE	Level of Attainment ESE	60 % Attainment Level in end⊪term exam (I)	% of Students above 60 % in CIA	Level of Attain ment CIA	40 % Attainment Level in CIA exam (II)	Attain ment of Course (I+II)
٧	ELE3501	ADVANCED DIGITAL SYSTEM DESIGN USING VERILOG	13	92.31	3	1.8	100	3	1.2	3
	ELE3502	8051 MICROCONTROLLER	13	92.31	3	1.8	100	3	1.2	3
	ELE3503	ANALOG CIRCUIT DESIGN AND APPLICATIONS OF LINEAR ICS	13	100	3	1.8	92.31	3	1.2	3
	ELE3504	PRINCIPLES OF SEMICONDUCTOR DEVICES	13	100	3	1.8	100	3	1.2	3
	ELE3505	FUNDAMENTALS OF 'C' PROGRAMMING	13	100	3	1.8	100	3	1.2	3
	ELE3506	OPTICAL FIBER COMMUNICATION	13	100	3	1.8	100	3	1.2	3
	ELE3507	ELECTRONICS PRACTICAL - I	13	100	3	1.8	92.31	3	1.2	3
	ELE3508	ELECTRONICS PRACTICAL – II	13	100	3	1.8	100	3	1.2	3
	ELE3509	ELECTRONICS PRACTICAL – III (PROJECT)	13	100	3	1.8	100	3	1.2	3
VI	ELE3601	ADVANCED COMMUNICATION SYSTEMS	13	7.69	1	0.6	100	3	1.2	1.8
	ELE3602	8051 'C' PROGRAMMING AND EMBEDDED SYSTEMS	13	7.69	1	0.6	100	3	1.2	1.8
	ELE3603	POWER DEVICES AND CIRCUITS	13	7.69	1	0.6	100	3	1.2	1.8
	ELE3604	FOUNDATION OF NANO ELECTRONICS	13	23.08	1	0.6	100	3	1.2	1.8
	ELE3605	MATHEMATICAL METHODS AND CIRCUIT SIMULATION USING MATLAB	13	7.69	1	0.6	100	3	1.2	1.8
	ELE3606	INDUSTRIAL AUTOMATION	13	7.69	1	0.6	100	3	1.2	1.8
	ELE3607	ELECTRONICS PRACTICAL - I	13	92.31	3	1.8	100	3	1.2	3
	ELE3608	ELECTRONICS PRACTICAL – II	13	92.31	3	1.8	100	3	1.2	3
	ELE3609	ELECTRONICS PRACTICAL – III (PROJECT)	13	92.31	3	1.8	100	3	1.2	3

Total	234	1223.08	42	25.2	784.62	54	21.6	46.8
Average	13	67.95	2.33	1.4	99.15	3	1.2	2.6



	Levels of End Semester Examination					
Level 1	Below 40 % of students scoring more than average marks					
Level 2	40-59.99 % of students scored more than average marks					
Level 3	60 % and above students scoring more than average marks					
	Levels of Continuous Internal Assessment					
Level 1	Below 40 % of students scoring more than average marks					
Level 2	40-59.99 % of students scoring more than average marks					
Level 3	60 % and above students scoring more than average marks					

Average Attainment by Direct Method	Average Attainment by Indirect Method	70% of Average Attainment by direct method	30 % of Average Attainment by indirect method	Average	Attainment Level
2.6	3	1.82	0.9	2.72	5

Program Outcome Level	Target Attainment
Level 1	0.5 - 1.0
Level 2	1.0 - 1.5
Level 3	1.5 - 2.0
Level 4	2.0 - 2.5
Level 5	2.5 - 3.0



Tuljaram Chaturchand College of Arts, Science & Commerce, Baramati (Autonomous)

Course and Program Outcome Attainment Department of English

Under Graduate Program : B.A. English

Sem	Course Code	Course Title	Total No.of Students	% of Students above 60 % in ESE	Level of Attainment ESE	60 % Attainment Level in endlterm exam (I)	% of Students above 60 % in CIA	Level of Attain ment CIA	40 % Attainment Level in CIA exam (II)	Attain ment of Course (I+II)
V	ENGCO3501	COMPULSORY ENGLISH	188	83.51	3	1.8	61.17	3	1.2	3
	ENGGEN3502	ADVANCED STUDY OF ENGLISH LANGUAGE AND LITERATURE	14	85.71	3	1.8	71.43	3	1.2	3
	ENGSPL3503	APPRECIATING NOVEL	11	100	3	1.8	90.91	3	1.2	3
	ENGSPL3504	INTRODUCTION TO LITERARY CRITICISM	11	54.55	2	1.2	54.55	2	0.8	2
	ENGFE3505	INTRODUCTION TO PRINT MEDIA AND WRITING FOR MASS MEDIA & KEY	5	80	3	1.8	80	3	1.2	3
	ENGFE3506	COMPETENCY MODULES ENTREPRENEURSHIP DEVELOPMENT, PROJECT REPORT AND ORAL COMMUNICATION IN ENGLISH.	5	80	3	1.8				1.8
VI	ENGCO3601	COMPULSORY ENGLISH	190	10	1	0.6	80.53	3	1.2	1.8
	ENGGE3602	ADVANCED STUDY OF ENGLISHLANGUAGE AND LITERATURE	16	25	1	0.6	81.25	3	1.2	1.8
	ENGSPL3603	APPRECIATING NOVEL	11	54.55	2	1.2	63.64	3	1.2	2.4
	ENGSPL3604	INTRODUCTION TO LITERARY CRITICISM	11	45.45	2	1.2	81.82	3	1.2	2.4
	ENGFE3605	INTRODUCTION TO PRINT MEDIA AND WRITING FOR MASS MEDIA & KEY COMPETENCY MODULES	5	80	3	1.8	100	3	1.2	3
	ENGFE3606	ENTREPRENEURSHIP DEVELOPMENT, PROJECT REPORT AND ORAL COMMUNICATION IN	5	100	3	1.8	60	3	1.2	3
		Total	472	798.77	29	17.4	825.3	32	12.8	30.2
		Average	39.33	66.56	2.42	1.45	68.77	2.67	1.07	2.52

	Levels of End Semester Examination					
Level 1	Below 40 % of students scoring more than average marks					
Level 2	40-59.99 % of students scored more than average marks					
Level 3	60 % and above students scoring more than average marks					
	Levels of Continuous Internal Assessment					
Level 1	Below 40 % of students scoring more than average marks					
Level 2	40-59.99 % of students scoring more than average marks					
Level 3	60 % and above students scoring more than average marks					

Average Attainment by Direct Method	Average Attainment by Indirect Method	70% of Average Attainment by direct method	30 % of Average Attainment by indirect method	Average	Attainment Level
2.52	3	1.76	0.9	2.66	5

Program Outcome Level	Target Attainment
Level 1	0.5 - 1.0
Level 2	1.0 - 1.5
Level 3	1.5 - 2.0
Level 4	2.0 - 2.5
Level 5	2.5 - 3.0



Tuljaram Chaturchand College of Arts, Science & Commerce, Baramati (Autonomous)

Course and Program Outcome Attainment

Department of Geography

Under Graduate Program : B.A. Geography

Sem	Course Code	Course Title	Total No.of Students	% of Students above 60 % in ESE	Level of Attainment ESE	Level in	% of Students above 60 % in CIA	ment	40 % Attainment Level in CIA exam (II)	Attain ment of Course (I+II)
٧	GEOGEN3501	GEOGRAPHY OF TOURISM-I	64	75	3	1.8	67.19	3	1.2	3
	GEOSPL3502	PHYSICAL GEOGRAPHY OF INDIA	24	41.67	2	1.2	58.33	2	0.8	2
	GEOSPL3503	PRACTICAL IN MAP READING AND MAP MAKING	24	54.17	2	1.2	45.83	2	0.8	2
VI	GEOGEN3601	GEOGRAPHY OF TOURISM-II	65	63.08	3	1.8	76.92	3	1.2	3
	GEOSPL3602	HUMAN GEOGRAPHY OF INDIA	25	64	3	1.8	72	3	1.2	3
	GEOSPL3603	PRACTICAL IN STATISTICAL TECHNIQUES	25	36	1	0.6	64	3	1.2	1.8
		Total	227	333.92	14	8.4	384.27	16	6.4	14.8
		Average	37.83	55.65	2.33	1.4	64.04	2.67	1.07	2.47



	Levels of End Semester Examination					
Level 1	Below 40 % of students scoring more than average marks					
Level 2	40-59.99 % of students scored more than average marks					
Level 3	60 % and above students scoring more than average marks					
	Levels of Continuous Internal Assessment					
Level 1	Below 40 % of students scoring more than average marks					
Level 2	40-59.99 % of students scoring more than average marks					
Level 3	60 % and above students scoring more than average marks					

Average Attainment by Direct Method	Average Attainment by Indirect Method	70% of Average Attainment by direct method	30 % of Average Attainment by indirect method	Average	Attainment Level
2.47	3	1.73	0.9	2.63	5

Program Outcome Level	Target Attainment
Level 1	0.5 - 1.0
Level 2	1.0 - 1.5
Level 3	1.5 - 2.0
Level 4	2.0 - 2.5
Level 5	2.5 - 3.0



Tuljaram Chaturchand College of Arts, Science & Commerce, Baramati (Autonomous)

Course and Program Outcome Attainment

Department of Hindi

Under Graduate Program : B.A. Hindi

Sem	Course Code	Course Title	Total No.of Students	% of Students above 60 % in ESE	Level of Attainment ESE		% of Students above 60 % in CIA	,	40 % Attainment Level in CIA exam (II)	Attain ment of Course (I+II)
٧	HINGEN3501	HINDI SAMANYA	28	75	3	1.8	96.43	3	1.2	3
	HINSPL3502	HINDI SAHITYA KA ITIHAS	8	62.5	3	1.8	100	3	1.2	3
	HINSPL3503	HINDI BHASHA KA VIKAS	8	87.5	3	1.8	100	3	1.2	3
VI	HINGEN3601	HINDI SAMANYA	28	25	1	0.6	78.57	3	1.2	1.8
	HINSPL3602	HINDI SAHITYA KA ITIHAS	8				100	3	1.2	1.2
	HINSPL3603	HINDI BHASHA KA VIKAS	8	37.5	1	0.6	87.5	3	1.2	1.8
		Total	88	287.5	11	6.6	562.5	18	7.2	13.8
		Average	14.67	47.92	1.83	1.1	93.75	3	1.2	2.3



	Levels of End Semester Examination					
Level 1	Below 40 % of students scoring more than average marks					
Level 2	40-59.99 % of students scored more than average marks					
Level 3	60 % and above students scoring more than average marks					
	Levels of Continuous Internal Assessment					
Level 1	Below 40 % of students scoring more than average marks					
Level 2	40-59.99 % of students scoring more than average marks					
Level 3	60 % and above students scoring more than average marks					

Average Attainment by Direct Method	Average Attainment by Indirect Method	70% of Average Attainment by direct method	30 % of Average Attainment by indirect method	Average	Attainment Level
2.3	3	1.61	0.9	2.51	5

Program Outcome Level	Target Attainment
Level 1	0.5 - 1.0
Level 2	1.0 - 1.5
Level 3	1.5 - 2.0
Level 4	2.0 - 2.5
Level 5	2.5 - 3.0



Tuljaram Chaturchand College of Arts, Science & Commerce, Baramati (Autonomous)

Course and Program Outcome Attainment Department of History

Under Graduate Program : B.A. History

Sem	Course Code	Course Title	Total No.of Students	% of Students above 60 % in ESE	Level of Attainment ESE		% of Students above 60 % in CIA	ment	40 % Attainment Level in CIA exam (II)	Attain ment of Course (I+II)
٧	HISGEN3501	HISTORY OF THE WORLD IN 20TH CENTURY (1914-1992) PART I	54	85.19	3	1.8	85.19	3	1.2	3
	HISSPL3502	INTRODUCTION TO HISTORY PART I	14	35.71	1	0.6	71.43	3	1.2	1.8
	HISSPL3503	HISTORY OF ASIA IN 20TH CENTURY (1914-1992) PART I	14	78.57	3	1.8	78.57	3	1.2	3
VI	HISGEN3601	HISTORY OF THE WORLD IN 20TH CENTURY (1914-1992) PART II	54	24.07	1	0.6	81.48	3	1.2	1.8
	HISSPL3602	INTRODUCTION TO HISTORY PART II	14	21.43	1	0.6	64.29	3	1.2	1.8
	HISSPL3603	HISTORY OF ASIA IN 20TH CENTURY (1914-1992) PART II	14	28.57	1	0.6	71.43	3	1.2	1.8
		Total	164	273.54	10	6	452.39	18	7.2	13.2
		Average	27.33	45.59	1.67	1	75.4	3	1.2	2.2



	Levels of End Semester Examination					
Level 1	Below 40 % of students scoring more than average marks					
Level 2	40-59.99 % of students scored more than average marks					
Level 3	60 % and above students scoring more than average marks					
	Levels of Continuous Internal Assessment					
Level 1	Below 40 % of students scoring more than average marks					
Level 2	40-59.99 % of students scoring more than average marks					
Level 3	60 % and above students scoring more than average marks					

Average Attainment by Direct Method	Average Attainment by Indirect Method	70% of Average Attainment by direct method	30 % of Average Attainment by indirect method	Average	Attainment Level
2.2	3	1.54	0.9	2.44	4

Program Outcome Level	Target Attainment
Level 1	0.5 - 1.0
Level 2	1.0 - 1.5
Level 3	1.5 - 2.0
Level 4	2.0 - 2.5
Level 5	2.5 - 3.0



Tuljaram Chaturchand College of Arts, Science & Commerce, Baramati (Autonomous)

Course and Program Outcome Attainment

Department of Marathi

Under Graduate Program : B.A. Marathi

Sem	Course Code	Course Title	Total No.of Students	% of Students above 60 % in ESE	Level of Attainment ESE		% of Students above 60 % in CIA		40 % Attainment Level in CIA exam (II)	Attain ment of Course (I+II)
V	MARGEN3501	ADHUNIK MARATHI SAHITYA PRAKARANCHA ABHYAS	58	70.69	3	1.8	43.1	2	0.8	2.6
	MARSPL3502	SAHITYAVICHAR	7	42.86	2	1.2	85.71	3	1.2	2.4
	MARSPL3503	MARATHICHA BHASHIK ABHYAS (ETIHASIK)	7				85.71	3	1.2	1.2
VI	MARGEN3601	ADHUNIK MARATHI SAHITYA PRAKARANCHA ABHYAS	58	25.86	1	0.6	89.66	3	1.2	1.8
	MARSPL3602	SAHITYAVICHAR	7	28.57	1	0.6	71.43	3	1.2	1.8
	MARSPL3603	MARATHICHA BHASHIK ABHYAS (ETIHASIK)	7	28.57	1	0.6	28.57	1	0.4	1
		Total	144	196.55	8	4.8	404.18	15	6	10.8
		Average	24	32.76	1.33	0.8	67.36	2.5	1	1.8



Levels of End Semester Examination					
Level 1	Below 40 % of students scoring more than average marks				
Level 2	40-59.99 % of students scored more than average marks				
Level 3	60 % and above students scoring more than average marks				
	Levels of Continuous Internal Assessment				
Level 1	Below 40 % of students scoring more than average marks				
Level 2	40-59.99 % of students scoring more than average marks				
Level 3	60 % and above students scoring more than average marks				

Average Attainment by Direct Method	Average Attainment by Indirect Method	70% of Average Attainment by direct method	30 % of Average Attainment by indirect method	Average	Attainment Level
1.8	3	1.26	0.9	2.16	4

Program Outcome Level	Target Attainment
Level 1	0.5 - 1.0
Level 2	1.0 - 1.5
Level 3	1.5 - 2.0
Level 4	2.0 - 2.5
Level 5	2.5 - 3.0



Tuljaram Chaturchand College of Arts, Science & Commerce, Baramati (Autonomous)

Course and Program Outcome Attainment

Department of Mathematics

Under Graduate Program : B.Sc.Mathematics

Sem	Course Code	Course Title	Total No.of Students	% of Students above 60 % in ESE	Level of Attainment ESE	60 % Attainment Level in endīterm exam (I)	% of Students above 60 % in CIA	Level of Attain ment CIA	40 % Attainment Level in CIA exam (II)	Attain ment of Course (I+II)
V	MAT3501	METRIC SPACES	15	40	2	1.2	33.33	1	0.4	1.6
	MAT3502	REAL ANALYSIS I	15	66.67	3	1.8	100	3	1.2	3
	MAT3503	GROUP THEORY	15	46.67	2	1.2	100	3	1.2	2.4
	MAT3504	ORDINARY DIFFERENTIAL EQUATION	15	66.67	3	1.8	100	3	1.2	3
	MAT3505	OPERATION RESEARCH	15	100	3	1.8	100	3	1.2	3
	MAT3506	NUMBER THEORY	15	53.33	2	1.2	46.67	2	0.8	2
	MAT3507	MATHEMATICS PRACTICAL - I	15	100	3	1.8	66.67	3	1.2	3
	MAT3508	MATHEMATICS PRACTICAL – II	15	80	3	1.8	40	2	0.8	2.6
	MAT3509	MATHEMATICS PRACTICAL - III	15	100	3	1.8	100	3	1.2	3
VI	MAT3601	COMPLEX ANALYSIS	15	46.67	2	1.2	100	3	1.2	2.4
	MAT3602	REAL ANALYSIS II	15	20	1	0.6	100	3	1.2	1.8
	MAT3603	RING THEORY	15	20	1	0.6	93.33	3	1.2	1.8
	MAT3604	PARTIAL DIFFERENTIAL EQUATION	15	40	2	1.2	86.67	3	1.2	2.4
	MAT3605	OPTIMIZATION TECHNIQUES	15	33.33	1	0.6	100	3	1.2	1.8
	MAT3606	LEBESGUE INTEGRATION	15	33.33	1	0.6	100	3	1.2	1.8
	MAT3607	MATHEMATICS PRACTICAL - I	15	53.33	2	1.2	100	3	1.2	2.4
	MAT3608	MATHEMATICS PRACTICAL – II	15	73.33	3	1.8	93.33	3	1.2	3
	MAT3609	PROJECT	15	100	3	1.8	100	3	1.2	3

Total	270	1073.33	40	24	1560	50	20	44
Average	15	59.63	2.22	1.33	86.67	2.78	1.11	2.44



	Levels of End Semester Examination						
Level 1	Below 40 % of students scoring more than average marks						
Level 2	40-59.99 % of students scored more than average marks						
Level 3	60 % and above students scoring more than average marks						
	Levels of Continuous Internal Assessment						
Level 1	Below 40 % of students scoring more than average marks						
Level 2	40-59.99 % of students scoring more than average marks						
Level 3	60 % and above students scoring more than average marks						

Average Attainment by Direct Method	Average Attainment by Indirect Method	70% of Average Attainment by direct method	30 % of Average Attainment by indirect method	Average	Attainment Level
2.44	3	1.71	0.9	2.61	5

Program Outcome Level	Target Attainment
Level 1	0.5 - 1.0
Level 2	1.0 - 1.5
Level 3	1.5 - 2.0
Level 4	2.0 - 2.5
Level 5	2.5 - 3.0



Tuljaram Chaturchand College of Arts, Science & Commerce, Baramati (Autonomous)

Course and Program Outcome Attainment

Department of Microbiology

Under Graduate Program : B.Sc.Microbiology

Sem	Course Code	Course Title	Total No.of Students	% of Students above 60 % in ESE	Level of Attainment ESE	60 % Attainment Level in endlterm exam (I)	% of Students above 60 % in CIA	Level of Attain ment CIA	40 % Attainment Level in CIA exam (II)	Attain ment of Course (I+II)
V	MICRO3501	MEDICAL MICROBIOLOGY-I	43	100	3	1.8	100	3	1.2	3
	MICRO3502	GENETICS AND MOLECULAR BIOLOGY- I	43	72.09	3	1.8	100	3	1.2	3
	MICRO3503	ENZYMOLOGY	43	100	3	1.8	100	3	1.2	3
	MICRO3504	IMMUNOLOGY – I	43	100	3	1.8	93.02	3	1.2	3
	MICRO3505	FERMENTATION TECHNOLOGY-I	43	88.37	3	1.8	100	3	1.2	3
	MICRO3506	FOOD AND DAIRY MICROBIOLOGY	43	100	3	1.8	100	3	1.2	3
	MICRO3507	MICROBIOLOGY PRACTICAL - I	43	32.56	1	0.6	100	3	1.2	1.8
	MICRO3508	MICROBIOLOGY PRACTICAL - II	43	39.53	1	0.6	100	3	1.2	1.8
	MICRO3509	MICROBIOLOGY PRACTICAL - III	43	41.86	2	1.2	100	3	1.2	2.4
VI	MICRO3601	MEDICAL MICROBIOLOGY-II	43	55.81	2	1.2	100	3	1.2	2.4
	MICRO3602	GENETICS AND MOLECULAR BIOLOGY- II	43	67.44	3	1.8	100	3	1.2	3
	MICRO3603	METABOLISM	43	37.21	1	0.6	100	3	1.2	1.8
	MICRO3604	IMMUNOLOGY – II	43	9.3	1	0.6	100	3	1.2	1.8
	MICRO3605	FERMENTATION TECHNOLOGY-II	43	30.23	1	0.6	100	3	1.2	1.8
	MICRO3606	AGRICULTURAL AND ENVIRONMENTAL MICROBIOLOGY	43	30.23	1	0.6	62.79	3	1.2	1.8
	MICRO3607	MICROBIOLOGY PRACTICAL - IV	43	100	3	1.8	100	3	1.2	3
	MICRO3608	MICROBIOLOGY PRACTICAL - V	43	100	3	1.8	100	3	1.2	3
	MICRO3609	PROJECT	43	100	3	1.8	100	3	1.2	3

Total	774	1204.63	40	24	755.81	54	21.6	45.6
Average	43	66.92	2.22	1.33	97.54	3	1.2	2.53



Levels of End Semester Examination						
Level 1	Below 40 % of students scoring more than average marks					
Level 2	40-59.99 % of students scored more than average marks					
Level 3	60 % and above students scoring more than average marks					
	Levels of Continuous Internal Assessment					
Level 1	Below 40 % of students scoring more than average marks					
Level 2	40-59.99 % of students scoring more than average marks					
Level 3	60 % and above students scoring more than average marks					

Average Attainment by Direct Method	Average Attainment by Indirect Method	70% of Average Attainment by direct method	30 % of Average Attainment by indirect method	Average	Attainment Level
2.53	3	1.77	0.9	2.67	5

Program Outcome Level	Target Attainment
Level 1	0.5 - 1.0
Level 2	1.0 - 1.5
Level 3	1.5 - 2.0
Level 4	2.0 - 2.5
Level 5	2.5 - 3.0



Tuljaram Chaturchand College of Arts, Science & Commerce, Baramati (Autonomous)

Course and Program Outcome Attainment Department of Physics

Under Graduate Program : B.Sc.Physics

Sem	Course Code	Course Title	Total No.of Students	% of Students above 60 % in ESE	Level of Attainment ESE	60 % Attainment Level in end⊓term exam (I)	% of Students above 60 % in CIA	Level of Attain ment CIA	40 % Attainment Level in CIA exam (II)	Attain ment of Course (I+II)
V	PHY3501	MATHEMATICAL METHODS OF PHYSICS-II	22	100	3	1.8	95.45	3	1.2	3
	PHY3502	CLASSICAL MECHANICS	22	95.45	3	1.8	90.91	3	1.2	3
	PHY3503	OPTICS	22	95.45	3	1.8	100	3	1.2	3
	PHY3504	SOLID STATE PHYSICS	22	95.45	3	1.8	95.45	3	1.2	3
	PHY3505	ATOMIC AND MOLECULAR PHYSICS	22	100	3	1.8	100	3	1.2	3
	PHY3507	PHYSICS PRACTICAL -I	22	100	3	1.8	100	3	1.2	3
	PHY3508	PHYSICS PRACTICAL -II	22	95.45	3	1.8	100	3	1.2	3
	PHY3509	PHYSICS PROJECT -I	22	100	3	1.8	100	3	1.2	3
VI	PHY3601	ELECTRODYNAMICS	22	50	2	1.2	95.45	3	1.2	2.4
	PHY3602	QUANTUM MECHANICS	22	36.36	1	0.6	95.45	3	1.2	1.8
	PHY3603	STATISTICAL PHYSICS	22	40.91	2	1.2	81.82	3	1.2	2.4
	PHY3604	NUCLEAR PHYSICS	22	45.45	2	1.2	63.64	3	1.2	2.4
	PHY3605(A)	ELECTRONICS II	15	46.67	2	1.2	60	3	1.2	2.4
	PHY3605(B)	ADVANCED ELECTRONICS	7	28.57	1	0.6	57.14	2	0.8	1.4
	PHY3606	PHYSICS OF NANOMATERIALS	22	36.36	1	0.6	77.27	3	1.2	1.8
	PHY3607	PHYSICS PRACTICAL -III	22	100	3	1.8	100	3	1.2	3
	PHY3608	PHYSICS PRACTICAL -IV	22	59.09	2	1.2	40.91	2	0.8	2
	PHY3609	PHYSICS PROJECT - II	22	90.91	3	1.8	95.45	3	1.2	3


Total	374	1316.12	43	25.8	1548.94	52	20.8	46.6
Average	20.78	73.12	2.39	1.43	86.05	2.89	1.16	2.59



Levels of End Semester Examination						
Level 1	Below 40 % of students scoring more than average marks					
Level 2	40-59.99 % of students scored more than average marks					
Level 3	60 % and above students scoring more than average marks					
	Levels of Continuous Internal Assessment					
Level 1	Below 40 % of students scoring more than average marks					
Level 2	40-59.99 % of students scoring more than average marks					
Level 3	60 % and above students scoring more than average marks					

Average Attainment by Direct Method	Average Attainment by Indirect Method	70% of Average Attainment by direct method	30 % of Average Attainment by indirect method	Average	Attainment Level
2.59	3	1.81	0.9	2.71	5

Program Outcome Level	Target Attainment
Level 1	0.5 - 1.0
Level 2	1.0 - 1.5
Level 3	1.5 - 2.0
Level 4	2.0 - 2.5
Level 5	2.5 - 3.0



Tuljaram Chaturchand College of Arts, Science & Commerce, Baramati (Autonomous)

Course and Program Outcome Attainment

Department of Politics

Under Graduate Program : B.A. Politics


Sem	Course Code	Course Title	Total No.of Students	% of Students above 60 % in ESE	Level of Attainment ESE	60 % Attainment Level in end∄term exam (I)	% of Students above 60 % in CIA	Level of Attain ment CIA	40 % Attainment Level in CIA exam (II)	Attain ment of Course (I+II)
V	POLGEN3501	POLITICAL IDEOLOGIES	90	76.67	3	1.8	57.78	2	0.8	2.6
	POLSPL3502	PUBLIC ADMINISTRATION	41	75.61	3	1.8	51.22	2	0.8	2.6
	POLSPL3503	INTERNATIONAL POLITICS	41	53.66	2	1.2	34.15	1	0.4	1.6
VI	POLGEN 3601	POLITICAL IDEOLOGIES	91	28.57	1	0.6	84.62	3	1.2	1.8
	POLSPL 3602	PUBLIC ADMINISTRATION	41	17.07	1	0.6	75.61	3	1.2	1.8
	POLSPL 3603	INTERNATIONAL POLITICS	41	17.07	1	0.6	85.37	3	1.2	1.8
		Total	345	268.65	11	6.6	388.75	14	5.6	12.2
		Average	57.5	44.78	1.83	1.1	64.79	2.33	0.93	2.03



Levels of End Semester Examination						
Level 1	Below 40 % of students scoring more than average marks					
Level 2	40-59.99 % of students scored more than average marks					
Level 3	60 % and above students scoring more than average marks					
	Levels of Continuous Internal Assessment					
Level 1	Below 40 % of students scoring more than average marks					
Level 2	40-59.99 % of students scoring more than average marks					
Level 3	60 % and above students scoring more than average marks					

Average Attainment by Direct Method	Average Attainment by Indirect Method	70% of Average Attainment by direct method	30 % of Average Attainment by indirect method	Average	Attainment Level
2.03	3	1.42	0.9	2.32	4

Program Outcome Level	Target Attainment
Level 1	0.5 - 1.0
Level 2	1.0 - 1.5
Level 3	1.5 - 2.0
Level 4	2.0 - 2.5
Level 5	2.5 - 3.0



Tuljaram Chaturchand College of Arts, Science & Commerce, Baramati (Autonomous)

Course and Program Outcome Attainment

Department of Psychology

Under Graduate Program : B.A. Psychology

Sem	Course Code	Course Title	Total No.of Students	% of Students above 60 % in ESE	Level of Attainment ESE	60 % Attainment Level in endliterm exam (I)	% of Students above 60 % in CIA	Level of Attain ment CIA	40 % Attainment Level in CIA exam (II)	Attain ment of Course (I+II)
V	PSYGEN3501(ORGANIZATIONAL PSYCHOLOGY	23	78.26	3	1.8	91.3	3	1.2	3
	PSYSPL3502	PSYCHOLOGICAL REASEARCH	5	60	3	1.8	100	3	1.2	3
	PSYSPL3503	PSYCHOLOGY PRACTICAL: TEST	5	100	3	1.8	100	3	1.2	3
VI	PSYGEN3601(ORGANIZATIONAL PSYCHOLOGY	23	8.7	1	0.6	56.52	2	0.8	1.4
	PSYSPL3602	EXPERIMENTAL PSYCHOLOGY	5	80	3	1.8	100	3	1.2	3
	PSYSPL3603	PSYCHOLOGY PRACTICAL: EXPERIMENTS	5	60	3	1.8	100	3	1.2	3
		Total	66	386.96	16	9.6	547.82	17	6.8	16.4
		Average	11	64.49	2.67	1.6	91.3	2.83	1.13	2.73



Levels of End Semester Examination						
Level 1	Below 40 % of students scoring more than average marks					
Level 2	40-59.99 % of students scored more than average marks					
Level 3	60 % and above students scoring more than average marks					
Levels of Continuous Internal Assessment						
Level 1	Below 40 % of students scoring more than average marks					
Level 2	40-59.99 % of students scoring more than average marks					
Level 3	60 % and above students scoring more than average marks					

Average Attainment by Direct Method	Average Attainment by Indirect Method	70% of Average Attainment by direct method	30 % of Average Attainment by indirect method	Average	Attainment Level
2.73	3	1.91	0.9	2.81	5

Program Outcome Level	Target Attainment
Level 1	0.5 - 1.0
Level 2	1.0 - 1.5
Level 3	1.5 - 2.0
Level 4	2.0 - 2.5
Level 5	2.5 - 3.0



Tuljaram Chaturchand College of Arts, Science & Commerce, Baramati (Autonomous)

Course and Program Outcome Attainment

Department of Economics

Post Graduate Program : M.A.Economics

Sem	Course Code	Course Title		% of Students above 60 % in ESE	Level of Attainment ESE	60 % Attainment Level in endīterm exam (I)	% of Students above 60 % in CIA	Level of Attain ment CIA	40 % Attainment Level in CIA exam (II)	Attain ment of Course (I+II)
Ш	ECO5301	MACRO ECONOMICS - I	45	66.67	3	1.8	91.11	3	1.2	3
	ECO5302	ECONOMICS OF GROWTH AND DEVELOPMENT - I	45	84.44	3	1.8	86.67	3	1.2	3
	ECO5303	AGRIBUSINESS ECONOMICS - I	45	82.22	3	1.8	73.33	3	1.2	3
	ECO5304	RESEARCH METHODOLOGY	45	80	3	1.8	57.78	2	0.8	2.6
IV	ECO5401	MACRO ECONOMICS - II	45	20	1	0.6	51.11	2	0.8	1.4
	ECO5402	ECONOMICS OF GROWTH AND DEVELOPMENT -II	45	8.89	1	0.6	75.56	3	1.2	1.8
	ECO5403	AGRIBUSINESS ECONOMICS - II	45	22.22	1	0.6	100	3	1.2	1.8
	ECO5404	MODERN BANKING	45	33.33	1	0.6	93.33	3	1.2	1.8
		Total	360	397.77	16	9.6	628.89	22	8.8	18.4
		Average	45	49.72	2	1.2	78.61	2.75	1.1	2.3

	Levels of End Semester Examination					
Level 1	Below 40 % of students scoring more than average marks					
Level 2	40-59.99 % of students scored more than average marks					
Level 3	60 % and above students scoring more than average marks					
	Levels of Continuous Internal Assessment					
Level 1	Below 40 % of students scoring more than average marks					
Level 2	40-59.99 % of students scoring more than average marks					
Level 3	60 % and above students scoring more than average marks					

Average Attainment by Direct Method	Average Attainment by Indirect Method	70% of Average Attainment by direct method	30 % of Average Attainment by indirect method	Average	Attainment Level
2.3	3	1.61	0.9	2.51	5

Program Outcome Level	Target Attainment
Level 1	0.5 - 1.0
Level 2	1.0 - 1.5
Level 3	1.5 - 2.0
Level 4	2.0 - 2.5
Level 5	2.5 - 3.0



Tuljaram Chaturchand College of Arts, Science & Commerce, Baramati (Autonomous)

Course and Program Outcome Attainment

Department of English

Post Graduate Program : M.A.English

Sem	Course Code	Course Title	Total No.of Students	% of Students above 60 % in ESE	Level of Attainment ESE		% of Students above 60 % in CIA	Level of Attain ment CIA	40 % Attainment Level in CIA exam (II)	Attain ment of Course (I+II)
Ш	ENG 5301	INDIAN WRITING IN ENGLISH (CORE PAPER)	35	91.43	3	1.8	31.43	1	0.4	2.2
	ENG 5302	ENGLISH LANGUAGE AND LITERATURE TEACHING	35	77.14	3	1.8	97.14	3	1.2	3
	ENG 5303	DRAMA IN ENGLISH	35	94.29	3	1.8	11.43	1	0.4	2.2
	ENG 5304	AMERICAN LITERATURE	35	94.29	3	1.8	71.43	3	1.2	3
IV	ENG 5401	INDIAN WRITING IN ENGLISH (CORE PAPER)	35	2.86	1	0.6	42.86	2	0.8	1.4
	ENG 5402	ENGLISH LANGUAGE AND LITERATURE TEACHING	35	40	2	1.2	65.71	3	1.2	2.4
	ENG 5403	DRAMA IN ENGLISH	35	11.43	1	0.6	11.43	1	0.4	1
	ENG 5404	AMERICAN LITERATURE	35	8.57	1	0.6	48.57	2	0.8	1.4
		Total	280	420.01	17	10.2	380	16	6.4	16.6
		Average	35	52.5	2.12	1.27	47.5	2	0.8	2.08

	Levels of End Semester Examination					
Level 1	Below 40 % of students scoring more than average marks					
Level 2	40-59.99 % of students scored more than average marks					
Level 3	60 % and above students scoring more than average marks					
	Levels of Continuous Internal Assessment					
Level 1	Below 40 % of students scoring more than average marks					
Level 2	40-59.99 % of students scoring more than average marks					
Level 3	60 % and above students scoring more than average marks					

Average Attainment by Direct Method	Average Attainment by Indirect Method	70% of Average Attainment by direct method	30 % of Average Attainment by indirect method	Average	Attainment Level
2.08	3	1.46	0.9	2.36	4

Program Outcome Level	Target Attainment
Level 1	0.5 - 1.0
Level 2	1.0 - 1.5
Level 3	1.5 - 2.0
Level 4	2.0 - 2.5
Level 5	2.5 - 3.0



Tuljaram Chaturchand College of Arts, Science & Commerce, Baramati (Autonomous)

Course and Program Outcome Attainment

Department of Hindi

Post Graduate Program : M.A.Hindi

Sem	Course Code	Course Title	i Students	% of Students above 60 % in ESE	Level of Attainment ESE	60 % Attainment Level in endlterm exam (I)	% of Students above 60 % in CIA		40 % Attainment Level in CIA exam (II)	Attain ment of Course (I+II)
III	HIN5301	SAMANYA STAR : ADHUNIK KAVYA-1	9	100	3	1.8	100	3	1.2	3
	HIN5302	VISHESH STAR : BHASHA VIDNYAN	9	100	3	1.8	100	3	1.2	3
	HIN5303	VISHESH STAR : HINDI SAHITYA KA ITIHAS	9	100	3	1.8	100	3	1.2	3
	HIN5304	VISHESH STAR : ADHUNIK HINDI ALOCHANA	9	77.78	3	1.8	77.78	3	1.2	3
IV	HIN5401	SAMANYA STAR : ADHUNIK KAVYA-2	9	66.67	3	1.8	100	3	1.2	3
	HIN5402	VISHESH STAR : BHASHA VIDNYAN	9	66.67	3	1.8	100	3	1.2	3
	HIN5403	VISHESH STAR : HINDI SAHITYA KA ITIHAS	9	66.67	3	1.8	100	3	1.2	3
	HIN5404	VISHESH STAR : LOKSAHITY	9	77.78	3	1.8	100	3	1.2	3
		Total	72	655.57	24	14.4	777.78	24	9.6	24
		Average	9	81.95	3	1.8	97.22	3	1.2	3

	Levels of End Semester Examination					
Level 1	Below 40 % of students scoring more than average marks					
Level 2	40-59.99 % of students scored more than average marks					
Level 3	60 % and above students scoring more than average marks					
	Levels of Continuous Internal Assessment					
Level 1	Below 40 % of students scoring more than average marks					
Level 2	40-59.99 % of students scoring more than average marks					
Level 3	60 % and above students scoring more than average marks					

Average Attainment by Direct Method	Average Attainment by Indirect Method	70% of Average Attainment by direct method	30 % of Average Attainment by indirect method	Average	Attainment Level
3	3	2.1	0.9	3	5

Program Outcome Level	Target Attainment
Level 1	0.5 - 1.0
Level 2	1.0 - 1.5
Level 3	1.5 - 2.0
Level 4	2.0 - 2.5
Level 5	2.5 - 3.0



Tuljaram Chaturchand College of Arts, Science & Commerce, Baramati (Autonomous)

Course and Program Outcome Attainment

Department of History


Post Graduate Program : M.A.History

Sem	Course Code	Course Title	Total No.of Students	% of Students above 60 % in ESE	Level of Attainment ESE	60 % Attainment Level in enditerm exam (I)	% of Students above 60 % in CIA	Level of Attain ment CIA	40 % Attainment Level in CIA exam (II)	Attain ment of Course (I+II)
III	HIS 5301	ANCIENT AND MEDIEVAL CIVILIZATION OF THE WORLD	38	86.84	3	1.8	78.95	3	1.2	3
	HIS 5302	DEBATES IN THE INDIAN HISTORY	38	84.21	3	1.8	84.21	3	1.2	3
	HIS 5303	ECONOMIC HISTORY OF MODERN INDIA	38	76.32	3	1.8	73.68	3	1.2	3
	HIS 5304	HISTORY OF MAHARASHTRA IN THE 19TH CENTURY	38	89.47	3	1.8	89.47	3	1.2	3
IV	HIS 5401	HISTORY OF MODERN INDIA (1857 – 1971)	39	7.69	1	0.6	23.08	1	0.4	1
	HIS 5402	INTELLECTUAL HISTORY OF MODERN WEST	39	28.21	1	0.6	76.92	3	1.2	1.8
	HIS 5403	WORLD AFTER WORLD WAR II (1945 – 2000)	39	23.08	1	0.6	35.9	1	0.4	1
	HIS 5404	HISTORY OF MAHARASHTRA IN THE 20TH CENTURY	39	17.95	1	0.6	38.46	1	0.4	1
		Total	308	413.77	16	9.6	500.67	18	7.2	16.8
		Average	38.5	51.72	2	1.2	62.58	2.25	0.9	2.1

	Levels of End Semester Examination					
Level 1	Below 40 % of students scoring more than average marks					
Level 2	40-59.99 % of students scored more than average marks					
Level 3	60 % and above students scoring more than average marks					
	Levels of Continuous Internal Assessment					
Level 1	Below 40 % of students scoring more than average marks					
Level 2	40-59.99 % of students scoring more than average marks					
Level 3	60 % and above students scoring more than average marks					

Average Attainment by Direct Method	Average Attainment by Indirect Method	70% of Average Attainment by direct method	30 % of Average Attainment by indirect method	Average	Attainment Level
2.1	3	1.47	0.9	2.37	4

Program Outcome Level	Target Attainment
Level 1	0.5 - 1.0
Level 2	1.0 - 1.5
Level 3	1.5 - 2.0
Level 4	2.0 - 2.5
Level 5	2.5 - 3.0



Tuljaram Chaturchand College of Arts, Science & Commerce, Baramati (Autonomous)

Course and Program Outcome Attainment

Department of Marathi


Post Graduate Program : M.A.Marathi

Sem	Course Code	Course Title	Total No.of Students	% of Students above 60 % in ESE	Level of Attainment ESE	60 % Attainment Level in enditerm exam (I)	% of Students above 60 % in CIA	Level of Attain ment CIA	40 % Attainment Level in CIA exam (II)	Attain ment of Course (I+II)
Ш	MAR5301	PRASAR MADHYAME AANI SAHITYA VYAVHAR	38	47.37	2	1.2	39.47	1	0.4	1.6
	MAR5302	SAHITYA : SAMIKSHA AANI SANSHODHAN	38	63.16	3	1.8	55.26	2	0.8	2.6
	MAR5303	VISHESH LEKHAKACHA ABHYAS (MADHYUGIN)	38	86.84	3	1.8	81.58	3	1.2	3
	MAR5304	MARATHITIL VAICHARIK SAHITYA	38	94.74	3	1.8	55.26	2	0.8	2.6
	MAR5302	SAHITYA : SAMIKSHA AANI SANSHODHAN	38	63.16	3	1.8	55.26	2	0.8	2.6
	MAR5303	VISHESH LEKHAKACHA ABHYAS (MADHYUGIN)	38	86.84	3	1.8	81.58	3	1.2	3
	MAR5304	MARATHITIL VAICHARIK SAHITYA	38	94.74	3	1.8	55.26	2	0.8	2.6
IV	MAR5401	PRASAR MADHYAME AANI SAHITYA VYAVHAR	38	26.32	1	0.6	57.89	2	0.8	1.4
	MAR5402	SAHITYA : SAMIKSHA AANI SANSHODHAN	38	68.42	3	1.8	84.21	3	1.2	3
	MAR5403	VISHESH LEKHAKACHA ABHYAS (MADHYUGIN)	38	60.53	3	1.8	86.84	3	1.2	3
	MAR5404	SAHITYACHA SAMAJIK DRUSHTINE ABHYAS	38	63.16	3	1.8	34.21	1	0.4	2.2
		Total	418	755.28	30	18	686.82	24	9.6	27.6
		Average	38	68.66	2.73	1.64	62.44	2.18	0.87	2.51

	Levels of End Semester Examination					
Level 1	Below 40 % of students scoring more than average marks					
Level 2	40-59.99 % of students scored more than average marks					
Level 3	60 % and above students scoring more than average marks					
	Levels of Continuous Internal Assessment					
Level 1	Below 40 % of students scoring more than average marks					
Level 2	40-59.99 % of students scoring more than average marks					
Level 3	60 % and above students scoring more than average marks					

Average Attainment by Direct Method	Average Attainment by Indirect Method	70% of Average Attainment by direct method	30 % of Average Attainment by indirect method	Average	Attainment Level
2.51	3	1.76	0.9	2.66	5

Program Outcome Level	Target Attainment
Level 1	0.5 - 1.0
Level 2	1.0 - 1.5
Level 3	1.5 - 2.0
Level 4	2.0 - 2.5
Level 5	2.5 - 3.0



Tuljaram Chaturchand College of Arts, Science & Commerce, Baramati (Autonomous)

Course and Program Outcome Attainment

Department of Politics


Post Graduate Program : M.A.Politics

Sem	Course Code	Course Title		% of Students above 60 % in ESE	Level of Attainment ESE	60 % Attainment Level in enditerm exam (I)	% of Students above 60 % in CIA	Level of Attain ment CIA	40 % Attainment Level in CIA exam (II)	Attain ment of Course (I+II)
Ш	POL5301	POLITICAL THINKING IN MODERN INDIA	39	94.87	3	1.8	92.31	3	1.2	3
	POL5302	POLITICAL SOCIOLOGY	39	89.74	3	1.8	76.92	3	1.2	3
	POL5303	THEORY OF INTERNATIONAL RELATIONS	39	92.31	3	1.8	79.49	3	1.2	3
	POL5304	INDIAN ADMINISTRATION	39	97.44	3	1.8	89.74	3	1.2	3
IV	POL5401	TRADITIONS OF POLITICAL THOUGHT	40	15	1	0.6	60	3	1.2	1.8
	POL5402	POLITICAL PROCESS IN INDIA	40	42.5	2	1.2	85	3	1.2	2.4
	POL5403	POLITICAL PARTICIPATION	40	42.5	2	1.2	82.5	3	1.2	2.4
	POL5404	PARTY SYSTEM IN INDIA	40	50	2	1.2	90	3	1.2	2.4
		Total	316	524.36	19	11.4	655.96	24	9.6	21
		Average	39.5	65.54	2.38	1.42	82	3	1.2	2.62

	Levels of End Semester Examination					
Level 1	Below 40 % of students scoring more than average marks					
Level 2	40-59.99 % of students scored more than average marks					
Level 3	60 % and above students scoring more than average marks					
	Levels of Continuous Internal Assessment					
Level 1	Below 40 % of students scoring more than average marks					
Level 2	40-59.99 % of students scoring more than average marks					
Level 3	60 % and above students scoring more than average marks					

Average Attainment by Direct Method	Average Attainment by Indirect Method	70% of Average Attainment by direct method	30 % of Average Attainment by indirect method	Average	Attainment Level
2.62	3	1.83	0.9	2.73	5

Program Outcome Level	Target Attainment
Level 1	0.5 - 1.0
Level 2	1.0 - 1.5
Level 3	1.5 - 2.0
Level 4	2.0 - 2.5
Level 5	2.5 - 3.0



Tuljaram Chaturchand College of Arts, Science & Commerce, Baramati (Autonomous)

Course and Program Outcome Attainment

Department of Psychology

Post Graduate Program : M.A.Psychology

Sem	Course Code	Course Title	Total No.of Students	% of Students above 60 % in ESE	Level of Attainment ESE	60 % Attainment Level in enditerm exam (I)	% of Students above 60 % in CIA	Level of Attain ment CIA	40 % Attainment Level in CIA exam (II)	Attain ment of Course (I+II)
III	PSY5301	PERSONALITY	19	84.21	3	1.8	100	3	1.2	3
	PSY5302	PSYCHOPATHOLOGY - I	19	100	3	1.8	100	3	1.2	3
	PSY5303	PSYCH DIAGNOSTIC PROCEDURE AND TECHNIQUE	19	84.21	3	1.8	100	3	1.2	3
	PSY5304	PROJECT	19	36.84	1	0.6	63.16	3	1.2	1.8
IV	PSY5402	PSYCHOPATHOLOGY - II	19	68.42	3	1.8	63.16	3	1.2	3
	PSY5403	PSYCHOTHERAPIES	19	21.05	1	0.6	57.89	2	0.8	1.4
	PSY5404	PRACTICUM	19	31.58	1	0.6	78.95	3	1.2	1.8
	PSY5401	MOTIVATION AND EMOTIONS	19	15.79	1	0.6	63.16	3	1.2	1.8
		Total	152	442.1	16	9.6	626.32	23	9.2	18.8
		Average	19	55.26	2	1.2	78.29	2.88	1.15	2.35

	Levels of End Semester Examination					
Level 1	Below 40 % of students scoring more than average marks					
Level 2	40-59.99 % of students scored more than average marks					
Level 3	60 % and above students scoring more than average marks					
	Levels of Continuous Internal Assessment					
Level 1	Below 40 % of students scoring more than average marks					
Level 2	40-59.99 % of students scoring more than average marks					
Level 3	60 % and above students scoring more than average marks					

Average Attainment by Direct Method	Average Attainment by Indirect Method	70% of Average Attainment by direct method	30 % of Average Attainment by indirect method	Average	Attainment Level
2.35	3	1.64	0.9	2.54	5

Program Outcome Level	Target Attainment
Level 1	0.5 - 1.0
Level 2	1.0 - 1.5
Level 3	1.5 - 2.0
Level 4	2.0 - 2.5
Level 5	2.5 - 3.0



Tuljaram Chaturchand College of Arts, Science & Commerce, Baramati (Autonomous)

Course and Program Outcome Attainment

Department of Commerce


Post Graduate Program: M.Com.

Sem	Course Code	Course Title	Total No.of Students	% of Students above 60 % in ESE	Level of Attainment ESE	60 % Attainment Level in enditerm exam (I)	% of Students above 60 % in CIA		40 % Attainment Level in CIA exam (II)	Attain ment of Course (I+II)
III	COMBF 5301	BUSINESS FINANCE	88	57.95	2	1.2	27.27	1	0.4	1.6
	COMRMB 5302	RESEARCH METHODOLOGY FOR BUSINESS	88	93.18	3	1.8	78.41	3	1.2	3
	COMAA 5303	ADVANCED AUDITING	88	90.91	3	1.8	89.77	3	1.2	3
	COMSAA 5304	SPECIALIZED AREAS IN AUDITING	88	90.91	3	1.8	71.59	3	1.2	3
IV	COMCMFS 540	CAPITAL MARKET &FINANCIAL SERVICES	88	13.64	1	0.6	27.27	1	0.4	1
	COMIEE 5402	INDUSTRIAL ECONOMIC ENVIRONMENT	88	12.5	1	0.6	81.82	3	1.2	1.8
	COMPW 5404	PROJECT WORK	88	4.55	1	0.6				0.6
	COMRAATA 5	RECENT ADVANCES IN ACCOUNTING, TAXATION & AUDITING	88	4.55	1	0.6	32.95	1	0.4	1
		Total	704	368.19	15	9	409.08	15	6	15
		Average	88	46.02	1.88	1.12	51.13	1.88	0.75	1.87

	Levels of End Semester Examination					
Level 1	Below 40 % of students scoring more than average marks					
Level 2	40-59.99 % of students scored more than average marks					
Level 3	60 % and above students scoring more than average marks					
	Levels of Continuous Internal Assessment					
Level 1	Below 40 % of students scoring more than average marks					
Level 2	40-59.99 % of students scoring more than average marks					
Level 3	60 % and above students scoring more than average marks					

Average Attainment by Direct Method	Average Attainment by Indirect Method	70% of Average Attainment by direct method	30 % of Average Attainment by indirect method	Average	Attainment Level
1.87	3	1.31	0.9	2.21	4

Program Outcome Level	Target Attainment
Level 1	0.5 - 1.0
Level 2	1.0 - 1.5
Level 3	1.5 - 2.0
Level 4	2.0 - 2.5
Level 5	2.5 - 3.0



Tuljaram Chaturchand College of Arts, Science & Commerce, Baramati (Autonomous)

Course and Program Outcome Attainment

Department of Library Science

Post Graduate Program : M.Lib. Library Science

Sem	Course Code	Course Title	Total No.of Students	% of Students above 60 % in ESE	Level of Attainment ESE	60 % Attainment Level in enditerm exam (I)	% of Students above 60 % in CIA	Level of Attain ment CIA	40 % Attainment Level in CIA exam (II)	Attain ment of Course (I+II)
ı	MLIS 101	INFORMATION, COMMUNICATION & SOCIETY	20	60	3	1.8	100	3	1.2	3
	MLIS 102	INTRODUCTION TO RESEARCH METHODOLOGY	20	80	3	1.8	90	3	1.2	3
	MLIS 103	INFORMATION RETRIEVAL	20	70	3	1.8	100	3	1.2	3
	MLIS 104	MANAGEMENT OF LIBRARIES & INFORMATION CENTRES -A	20	85	3	1.8	85	3	1.2	3
	MLIS 105	INFORMATION TECHNOLOGY: (THEORY)	20	65	3	1.8	90	3	1.2	3
	HR-101	HUMAN RIGHTS	460	95	3	1.8				1.8
II	MLIS 201	MANAGEMENT OF LIBRARIES & INFORMATION CENTRES-B	20	70	3	1.8	95	3	1.2	3
	MLIS 202	STATISTICAL TECHNIQUES OF RESEARCH BIBLIOMETRICS	20	75	3	1.8	95	3	1.2	3
	MLIS 203	BIBLIOGRAPHIC CONTROL & INFORMATION SYSTEMS	20	45	2	1.2	95	3	1.2	2.4
	MLIS 204	PROJECT	20	75	3	1.8				1.8
	MLIS 205	INFORMATION TECHNOLOGY APPLICATIONS : PRACTICAL	20	95	3	1.8	90	3	1.2	3
		Total	660	815	32	19.2	840	27	10.8	30
		Average	60	74.09	2.91	1.75	76.36	2.45	0.98	2.73

	Levels of End Semester Examination					
Level 1	Below 40 % of students scoring more than average marks					
Level 2	40-59.99 % of students scored more than average marks					
Level 3	60 % and above students scoring more than average marks					
	Levels of Continuous Internal Assessment					
Level 1	Below 40 % of students scoring more than average marks					
Level 2	40-59.99 % of students scoring more than average marks					
Level 3	60 % and above students scoring more than average marks					

Average Attainment by Direct Method	Average Attainment by Indirect Method	70% of Average Attainment by direct method	30 % of Average Attainment by indirect method	Average	Attainment Level
2.73	3	1.91	0.9	2.81	5

Program Outcome Level	Target Attainment
Level 1	0.5 - 1.0
Level 2	1.0 - 1.5
Level 3	1.5 - 2.0
Level 4	2.0 - 2.5
Level 5	2.5 - 3.0



Tuljaram Chaturchand College of Arts, Science & Commerce, Baramati (Autonomous)

Course and Program Outcome Attainment

Department of Chemistry


Post Graduate Program : M.Sc.Analytical Chemistry

Sem	Course Code	Course Title	Total No.of Students	% of Students above 60 % in ESE	Level of Attainment ESE	60 % Attainment Level in enditerm exam (I)	% of Students above 60 % in CIA	Level of Attain ment CIA	40 % Attainment Level in CIA exam (II)	Attain ment of Course (I+II)
III	CHA- 5301	ANALYTICAL METHOD DEVELOPMENT AND VALIDATION, NANOTECHNOLOGY	39	100	3	1.8	28.21	1	0.4	2.2
	CHA- 5302	ELECTROCHEMICAL METHODS AND FOOD ANALYSIS	39	100	3	1.8	41.03	2	0.8	2.6
	CHA- 5303	PHARMACEUTICAL ANALYSIS	39	100	3	1.8	41.03	2	0.8	2.6
	CHA- 5304	ANALYTICAL SPECTROSCOPY	39	100	3	1.8	30.77	1	0.4	2.2
	CHA- 5305	ANALYSIS OF MATERIALS	39	100	3	1.8	97.44	3	1.2	3
	CHA- 5306	INSTRUMENTAL ANALYSIS	39	94.87	3	1.8	97.44	3	1.2	3
IV	CHA- 5401	FORENSIC SCIENCE	39	74.36	3	1.8	53.85	2	0.8	2.6
	CHA- 5402	ADVANCES IN ANALYTICAL TECHNIQUES	39	58.97	2	1.2	69.23	3	1.2	2.4
	CHA- 5403	ANALYTICAL METHODS FOR ANALYSIS OF FERTILIZERS, DETERGENTS, WATER, POLYMER, PAINT AND PIGMENT	39	58.97	2	1.2	58.97	2	0.8	2
	CHA- 5404	METHODS OF ANALYSIS AND APPLICATIONS	39	51.28	2	1.2	66.67	3	1.2	2.4
	CHA- 5405	ANALYSIS OF PHARMACEUTICAL, FOOD AND BIO-ANALYTICAL SAMPLES	39	94.87	3	1.8	97.44	3	1.2	3
	CHA- 5406	PROJECT WORK	39	84.62	3	1.8	89.74	3	1.2	3
		Total	468	1017.94	33	19.8	771.82	28	11.2	31
		Average	39	84.83	2.75	1.65	64.32	2.33	0.93	2.58

	Levels of End Semester Examination				
Level 1	Below 40 % of students scoring more than average marks				
Level 2	40-59.99 % of students scored more than average marks				
Level 3	60 % and above students scoring more than average marks				
	Levels of Continuous Internal Assessment				
Level 1 Below 40 % of students scoring more than average marks					
Level 2	evel 2 40-59.99 % of students scoring more than average marks				
Level 3	60 % and above students scoring more than average marks				

Average Attainment by Direct Method	Average Attainment by Indirect Method	70% of Average Attainment by direct method	30 % of Average Attainment by indirect method	Average	Attainment Level
2.58	3	1.81	0.9	2.71	5

Program Outcome Level	Target Attainment
Level 1	0.5 - 1.0
Level 2	1.0 - 1.5
Level 3	1.5 - 2.0
Level 4	2.0 - 2.5
Level 5	2.5 - 3.0



Tuljaram Chaturchand College of Arts, Science & Commerce, Baramati (Autonomous)

Course and Program Outcome Attainment Department of Botany

Post Graduate Program : M.Sc.Botany

Sem	Course Code	Course Title		% of Students above 60 % in ESE	Level of Attainment ESE	60 % Attainment Level in enditerm exam (I)	% of Students above 60 % in CIA	Level of Attain ment CIA	40 % Attainment Level in CIA exam (II)	Attain ment of Course (I+II)
III	BOT5301	ANGIOSPERMS AND EVOLUTION	43	97.67	3	1.8	44.19	2	0.8	2.6
	BOT5302	DEVELOPMENTAL BOTANY	43	100	3	1.8	81.4	3	1.2	3
	BOT5303	COMPUTATIONAL BOTANY	43	95.35	3	1.8	60.47	3	1.2	3
	BOT5304(A)	ADVANCED PLANT PHYSIOLOGY OR	11	100	3	1.8	81.82	3	1.2	3
	BOT5304(B)	ADVANCED MYCOLOGY AND PLANT PATHOLOGY OR	12	100	3	1.8	91.67	3	1.2	3
	BOT5304(C)	BRYOLOGY OR	10	100	3	1.8	50	2	0.8	2.6
	BOT5304(D)	ANGIOSPERM TAXONOMY	10	100	3	1.8	90	3	1.2	3
	BOT5305	PRACTICAL'S BASED ON BOT 5301,5302 AND 5303	43	90.7	3	1.8	90.7	3	1.2	3
	BOT5306(A)	PRACTICAL'S BASED ON SPECIAL PAPER ADVANCED PLANT. PHYSIOLOGY OR	11	100	3	1.8	81.82	3	1.2	3
	BOT5306(B)	PRACTICAL'S BASED ON SPECIAL PAPER ADVANCED MYCOLOGY AND PLANT	12	100	3	1.8	100	3	1.2	3
	BOT5306(C)	PATHOLOGY OR PRACTICAL'S BASED ON SPECIAL PAPER BRYOLOGY OR	10	100	3	1.8	100	3	1.2	3
	BOT5306(D)	PRACTICAL'S BASED ON SPECIAL PAPER ANGIOSPERM TAXONOMY	10	100	3	1.8	100	3	1.2	3
IV	BOT5401	PLANT PATHOLOGY	43	11.63	1	0.6	25.58	1	0.4	1
	BOT5404(A)	ADVANCED PHYSIOLOGY OR	11	45.45	2	1.2	54.55	2	0.8	2
	BOT5402	INDUSTRIAL BOTANY	43	65.12	3	1.8	72.09	3	1.2	3
	BOT5404(B)	ADVANCED MYCOLOGY AND PLANT PATHOLOGY OR	12	83.33	3	1.8	83.33	3	1.2	3
	BOT5403	PLANT BIOTECHNOLOGY	43	32.56	1	0.6	86.05	3	1.2	1.8
	BOT5404(C)	BRYOLOGY OR	10	10	1	0.6	70	3	1.2	1.8
	BOT5404(D)	ANGIOSPERM TAXONOMY	10	80	3	1.8	50	2	0.8	2.6

IV	BOT5405	PRACTICAL'S BASED ON 5401, 5402 AND 5403	43	86.05	3	1.8	69.77	3	1.2	3
	BOT5406	RESEARCH PROJECTS, REVIEW OF LITERATURE & SUMMER TRAINING	43	93.02	3	1.8	58.14	2	0.8	2.6
	Total			1690.88	56	33.6	1541.58	56	22.4	56
	Average				2.67	1.6	73.41	2.67	1.07	2.67

	Levels of End Semester Examination				
Level 1	Below 40 % of students scoring more than average marks				
Level 2	40-59.99 % of students scored more than average marks				
Level 3	60 % and above students scoring more than average marks				
	Levels of Continuous Internal Assessment				
Level 1 Below 40 % of students scoring more than average marks					
Level 2	evel 2 40-59.99 % of students scoring more than average marks				
Level 3	60 % and above students scoring more than average marks				

Average Attainment by Direct Method	Average Attainment by Indirect Method	70% of Average Attainment by direct method	30 % of Average Attainment by indirect method	Average	Attainment Level
2.67	3	1.87	0.9	2.77	5

Program Outcome Level	Target Attainment
Level 1	0.5 - 1.0
Level 2	1.0 - 1.5
Level 3	1.5 - 2.0
Level 4	2.0 - 2.5
Level 5	2.5 - 3.0



Tuljaram Chaturchand College of Arts, Science & Commerce, Baramati (Autonomous)

Course and Program Outcome Attainment

Department of Computer Science

Post Graduate Program : M.Sc.Computer Science

Sem	Course Code	Course Title	Total No.of Students	% of Students above 60 % in ESE	Level of Attainment ESE	60 % Attainment Level in enditerm exam (I)	% of Students above 60 % in CIA	Level of Attain ment CIA	40 % Attainment Level in CIA exam (II)	Attain ment of Course (I+II)
III	COMP5301	MOBILE TECHNOLOGIES	58	100	3	1.8	62.07	3	1.2	3
	COMP5302	SOFT COMPUTING	58	89.66	3	1.8	93.1	3	1.2	3
	COMP5303	WEB SERVICES	58	96.55	3	1.8	51.72	2	0.8	2.6
	COMP5304	SOFTWARE ARCHITECTURE AND DESIGN PATTERN	58	100	3	1.8	89.66	3	1.2	3
	COMP5305	LAB COURSE-ON MOBILE TECHNOLOGY AND WEB SERVICES	58	36.21	1	0.6	15.52	1	0.4	1
	COMP5306	PROJECT	58	100	3	1.8	100	3	1.2	3
	COMP5307	RECENT TRENDS IN IT (INTERNET OF THINGS)	58	100	3	1.8	87.93	3	1.2	3
IV	COMP5401	INDUSTRIAL TRAINING/ INSTITUTIONAL PROJECT (IT) (CORE)	58	98.28	3	1.8	96.55	3	1.2	3
		Total	464	720.7	22	13.2	596.55	21	8.4	21.6
		Average	58	90.09	2.75	1.65	74.57	2.62	1.05	2.7

	Levels of End Semester Examination				
Level 1	Below 40 % of students scoring more than average marks				
Level 2	40-59.99 % of students scored more than average marks				
Level 3	60 % and above students scoring more than average marks				
	Levels of Continuous Internal Assessment				
Level 1	Below 40 % of students scoring more than average marks				
Level 2	evel 2 40-59.99 % of students scoring more than average marks				
Level 3	60 % and above students scoring more than average marks				

Average Attainment by Direct Method	Average Attainment by Indirect Method	70% of Average Attainment by direct method	30 % of Average Attainment by indirect method	Average	Attainment Level
2.7	3	1.89	0.9	2.79	5

Program Outcome Level	Target Attainment
Level 1	0.5 - 1.0
Level 2	1.0 - 1.5
Level 3	1.5 - 2.0
Level 4	2.0 - 2.5
Level 5	2.5 - 3.0



Tuljaram Chaturchand College of Arts, Science & Commerce, Baramati (Autonomous)

Course and Program Outcome Attainment

Department of Electronics


Post Graduate Program : M.Sc.Electronics

Sem	Course Code	Course Title	Total No.of Students	% of Students above 60 % in ESE	Level of Attainment ESE	60 % Attainment Level in endīterm exam (I)	% of Students above 60 % in CIA	Level of Attain ment CIA	40 % Attainment Level in CIA exam (II)	Attain ment of Course (I+II)
III	ELE5301	ADVANCED COMMUNICATION ELECTRONICS	16	100	3	1.8	62.5	3	1.2	3
	ELE5302	ADVANCED EMBEDDED SYSTEMS	16	100	3	1.8	68.75	3	1.2	3
	ELE5303	DIGITAL SIGNAL PROCESSING	16	50	2	1.2	93.75	3	1.2	2.4
	ELE5304	PROGRAMMABLE LOGIC CONTROLLERS AND APPLICATIONS	16	93.75	3	1.8	43.75	2	0.8	2.6
	ELE5305	PRACTICAL COURSE -V	16	68.75	3	1.8	68.75	3	1.2	3
	ELE5306	PRACTICAL COURSE -VI	16	62.5	3	1.8	75	3	1.2	3
IV	ELE 5402	ADVANCED POWER ELECTRONICS	16	6.25	1	0.6	81.25	3	1.2	1.8
	ELE 5403	MECHATRONICS AND ROBOTICS	16	12.5	1	0.6	75	3	1.2	1.8
	ELE5401	CONTROL SYSTEMS	16				87.5	3	1.2	1.2
	ELE5404	WIRELESS SENSOR NETWORKS	16	6.25	1	0.6	62.5	3	1.2	1.8
	ELE5405	PROJECT	16				87.5	3	1.2	1.2
		Total	176	500		12	806.25	32	12.8	24.8
		Average	16	45.45	1.82	1.09	73.3	2.91	1.16	2.25

Levels of End Semester Examination				
Level 1	Below 40 % of students scoring more than average marks			
Level 2	40-59.99 % of students scored more than average marks			
Level 3	60 % and above students scoring more than average marks			
	Levels of Continuous Internal Assessment			
Level 1 Below 40 % of students scoring more than average marks				
Level 2	40-59.99 % of students scoring more than average marks			
Level 3	60 % and above students scoring more than average marks			

Average Attainment by Direct Method	Average Attainment by Indirect Method	70% of Average Attainment by direct method	30 % of Average Attainment by indirect method	Average	Attainment Level
2.25	3	1.58	0.9	2.48	4

Program Outcome Level	Target Attainment
Level 1	0.5 - 1.0
Level 2	1.0 - 1.5
Level 3	1.5 - 2.0
Level 4	2.0 - 2.5
Level 5	2.5 - 3.0



Tuljaram Chaturchand College of Arts, Science & Commerce, Baramati (Autonomous)

Course and Program Outcome Attainment

Department of Geography


Post Graduate Program : M.A.Geography

Sem	Course Code	Course Title	Total No.of Students	% of Students above 60 % in ESE	Level of Attainment ESE	60 % Attainment Level in endlterm exam (I)	% of Students above 60 % in CIA	Level of Attain ment CIA	40 % Attainment Level in CIA exam (II)	Attain ment of Course (I+II)
III	GEO5301	TROPICAL GEOMORPHOLOGY	19	89.47	3	1.8	47.37	2	0.8	2.6
	GEO5302	PRACTICAL IN GEOMORPHOLOGY	19	84.21	3	1.8	89.47	3	1.2	3
	GEO5311	GEOINFORMATICS-II	19	84.21	3	1.8	63.16	3	1.2	3
	GEO5312	PRACTICAL IN GEOINFORMATICS	19	89.47	3	1.8	63.16	3	1.2	3
	GEO5313	GEOGRAPHICAL THOUGHTS	19	94.74	3	1.8	26.32	1	0.4	2.2
	GEO5314	WATERSHED MANAGEMENT	19	73.68	3	1.8	15.79	1	0.4	2.2
IV	GEO5401	GEOGRAPHY OF INDIA	19	36.84	1	0.6	42.11	2	0.8	1.4
	GEO5402	OCEANOGRAPHY	19	42.11	2	1.2	10.53	1	0.4	1.6
	GEO5403	RESEARCH METHODOLOGY	19	42.11	2	1.2	21.05	1	0.4	1.6
	GEO5404	SOIL GEOGRAPHY	19	63.16	3	1.8	15.79	1	0.4	2.2
	GEO5405	INTERPRETATION OF TOPOGRAPHICAL MAPS AND VILLAGE SURVEY	19	68.42	3	1.8	36.84	1	0.4	2.2
	GEO5406	INDIVIDUAL DISSERTATION/ RESEARCH PROJECT	19	84.21	3	1.8				1.8
		Total	228	852.63	32	19.2	431.59	19	7.6	26.8
		Average	19	71.05	2.67	1.6	35.97	1.58	0.63	2.23

Levels of End Semester Examination				
Level 1	Below 40 % of students scoring more than average marks			
Level 2	40-59.99 % of students scored more than average marks			
Level 3	60 % and above students scoring more than average marks			
	Levels of Continuous Internal Assessment			
Level 1 Below 40 % of students scoring more than average marks				
Level 2	40-59.99 % of students scoring more than average marks			
Level 3	60 % and above students scoring more than average marks			

Average Attainment by Direct Method	Average Attainment by Indirect Method	70% of Average Attainment by direct method	30 % of Average Attainment by indirect method	Average	Attainment Level
2.23	3	1.56	0.9	2.46	4

Program Outcome Level	Target Attainment
Level 1	0.5 - 1.0
Level 2	1.0 - 1.5
Level 3	1.5 - 2.0
Level 4	2.0 - 2.5
Level 5	2.5 - 3.0



Tuljaram Chaturchand College of Arts, Science & Commerce, Baramati (Autonomous)

Course and Program Outcome Attainment

Department of Chemistry

Post Graduate Program : M.Sc.Inorganic Chemistry

Sem	Course Code	Course Title	Total No.of Students	% of Students above 60 % in ESE	Level of Attainment ESE	Level in	% of Students above 60 % in CIA	Level of Attain ment CIA	40 % Attainment Level in CIA exam (II)	Attain ment of Course (I+II)
III	CHI- 5301	ORGANOMETALLIC CHEMISTRY & HOMOGENOUS CATALYSIS	30	53.33	2	1.2	63.33	3	1.2	2.4
	CHI- 5302	INORGANIC REACTION MECHANISM AND PHOTOCHEMISTRY	30	96.67	3	1.8	20	1	0.4	2.2
	CHI- 5303	PHYSICAL METHODS I INORGANIC CHEMISTRY	30	100	3	1.8	76.67	3	1.2	3
	CHI- 5304	BIOINORGANIC AND INORGANIC MEDICINAL CHEMISTRY	30	100	3	1.8	20	1	0.4	2.2
	CHI- 5305	ANALYSIS, ESTIMATIONS AND COMPUTER APPLICATIONS	30	100	3	1.8	96.67	3	1.2	3
	CHI- 5306	INORGANIC PREPARATIONS AND INSTRUMENTAL ANALYSIS	30	100	3	1.8	93.33	3	1.2	3
IV	CHI- 5401	HETEROGENEOUS CATALYSIS AND INORGANIC POLYMERS	30	60	3	1.8	60	3	1.2	3
	CHI- 5402	MATERIAL SCIENCE I: INORGANIC MATERIALS AND SOLID STATE CHEMISTRY	30	46.67	2	1.2	73.33	3	1.2	2.4
	CHI- 5403	MATERIAL SCIENCE II: NANOMATERIALS	30	60	3	1.8	56.67	2	0.8	2.6
	CHI- 5404	INORGANIC APPLICATIONS IN INDUSTRIAL AND ENVIRONMENTAL CHEMISTRY	30	53.33	2	1.2	83.33	3	1.2	2.4
	CHI- 5405	EXTENDED PRACTICALS IN INORGANIC CHEMISTRY	30	93.33	3	1.8	80	3	1.2	3
	CHI- 5406	PROJECT WORK	30	80	3	1.8	73.33	3	1.2	3
		Total	360	943.33	33	19.8	796.66	31	12.4	32.2
		Average	30	78.61	2.75	1.65	66.39	2.58	1.03	2.68

Levels of End Semester Examination				
Level 1	Below 40 % of students scoring more than average marks			
Level 2	40-59.99 % of students scored more than average marks			
Level 3	60 % and above students scoring more than average marks			
	Levels of Continuous Internal Assessment			
Level 1 Below 40 % of students scoring more than average marks				
Level 2	40-59.99 % of students scoring more than average marks			
Level 3	60 % and above students scoring more than average marks			

Average Attainment by Direct Method	Average Attainment by Indirect Method	70% of Average Attainment by direct method	30 % of Average Attainment by indirect method	Average	Attainment Level
2.68	3	1.88	0.9	2.78	5

Program Outcome Level	Target Attainment
Level 1	0.5 - 1.0
Level 2	1.0 - 1.5
Level 3	1.5 - 2.0
Level 4	2.0 - 2.5
Level 5	2.5 - 3.0



Tuljaram Chaturchand College of Arts, Science & Commerce, Baramati (Autonomous)

Course and Program Outcome Attainment

Department of Mathematics

Post Graduate Program : M.Sc.Mathematics

Sem	Course Code	Course Title	Total No.of Students	% of Students above 60 % in ESE	Level of Attainment ESE	60 % Attainment Level in endlterm exam (I)	% of Students above 60 % in CIA	Level of Attain ment CIA	40 % Attainment Level in CIA exam (II)	Attain ment of Course (I+II)
Ш	MAT5301	COMBINATORICS	70	98.57	3	1.8	92.86	3	1.2	3
	MAT5302	FIELD THEORY	70	90	3	1.8	100	3	1.2	3
	MAT5303	FUNCTIONAL ANALYSIS	70	91.43	3	1.8	98.57	3	1.2	3
	MAT5304	GRAPH THEORY	70	87.14	3	1.8	98.57	3	1.2	3
	MAT5305	APPLIED MATHEMATICS I	70	98.57	3	1.8	100	3	1.2	3
	MAT5306	PRACTICAL:PYTHON	70	98.57	3	1.8	71.43	3	1.2	3
IV	MAT5401	NUMBER THEORY	70	68.57	3	1.8	61.43	3	1.2	3
	MAT5402	DIFFERENTIAL GEOMETRY	70	41.43	2	1.2	70	3	1.2	2.4
	MAT5403	FOURIER ANALYSIS	70	75.71	3	1.8	57.14	2	0.8	2.6
	MAT5404	LATTICE THEORY	70	67.14	3	1.8	80	3	1.2	3
	MAT5405	APPLIED MATHEMATICS II	70	81.43	3	1.8	84.29	3	1.2	3
	MAT5406	MAT5406	70	97.14	3	1.8	97.14	3	1.2	3
		Total	840	995.7	35	21	1011.43	35	14	35
		Average	70	82.98	2.92	1.75	84.29	2.92	1.17	2.92

Levels of End Semester Examination				
Level 1	Below 40 % of students scoring more than average marks			
Level 2	2 40-59.99 % of students scored more than average marks			
Level 3	60 % and above students scoring more than average marks			
	Levels of Continuous Internal Assessment			
Level 1	Below 40 % of students scoring more than average marks			
Level 2	40-59.99 % of students scoring more than average marks			
Level 3	60 % and above students scoring more than average marks			

Average Attainment by Direct Method	Average Attainment by Indirect Method	70% of Average Attainment by direct method	30 % of Average Attainment by indirect method	Average	Attainment Level
2.92	3	2.04	0.9	2.94	5

Program Outcome Level	Target Attainment
Level 1	0.5 - 1.0
Level 2	1.0 - 1.5
Level 3	1.5 - 2.0
Level 4	2.0 - 2.5
Level 5	2.5 - 3.0



Tuljaram Chaturchand College of Arts, Science & Commerce, Baramati (Autonomous)

Course and Program Outcome Attainment

Department of Microbiology

Post Graduate Program : M.Sc.Microbiology

Sem	Course Code	Course Title	Total No.of Students	% of Students above 60 % in ESE	Level of Attainment ESE	60 % Attainment Level in enditerm exam (I)	% of Students above 60 % in CIA	Level of Attain ment CIA	40 % Attainment Level in CIA exam (II)	Attain ment of Course (I+II)
III	MICRO5301	IMMUNOLOGY	35	100	3	1.8	100	3	1.2	3
	MICRO5302	MOLECULAR BIOLOGY I	35	100	3	1.8	60	3	1.2	3
	MICRO5303	INDUSTRIAL WASTE WATER TREATMENT	35	100	3	1.8	91.43	3	1.2	3
	MICRO5304	BIOPHYSICAL TECHNIQUES	35	100	3	1.8	100	3	1.2	3
	MICRO5305	PRACTICAL COURSE: PRACTICAL COURSE BASED ON IMMUNOLOGY, PHARMACEUTICAL MICROBIOLOGY AND INDUSTRIAL WASTE WATER TREATMENT	35	97.14	3	1.8	100	3	1.2	3
	MICRO5306	PRACTICAL COURSE: PRACTICAL COURSE BASED ON MOLECULAR BIOLOGY (I AND II) AND MICROBIAL TECHNOLOGY	35	100	3	1.8	100	3	1.2	3
IV	MICRO5401	PHARMACEUTICAL MICROBIOLOGY	35	20	1	0.6	97.14	3	1.2	1.8
	MICRO5402	MOLECULAR BIOLOGY II	35	20	1	0.6	97.14	3	1.2	1.8
	MICRO5403	MICROBIAL TECHNOLOGY	35	48.57	2	1.2	97.14	3	1.2	2.4
	MICRO5404	MEDICAL MICROBIOLOGY	35	20	1	0.6	97.14	3	1.2	1.8
	MICRO5405	DISSERTATION I	35	97.14	3	1.8	100	3	1.2	3
	MICRO5406	DISSERTATION II	35	97.14	3	1.8	100	3	1.2	3
		Total	420	899.99	29	17.4	139.99	36	14.4	31.8
		Average	35	75	2.42	1.45	95	3	1.2	2.65

Levels of End Semester Examination				
Level 1	Below 40 % of students scoring more than average marks			
Level 2	el 2 40-59.99 % of students scored more than average marks			
Level 3	60 % and above students scoring more than average marks			
Levels of Continuous Internal Assessment				
Level 1	Below 40 % of students scoring more than average marks			
Level 2	40-59.99 % of students scoring more than average marks			
Level 3	60 % and above students scoring more than average marks			

Average Attainment by Direct Method	Average Attainment by Indirect Method	70% of Average Attainment by direct method	30 % of Average Attainment by indirect method	Average	Attainment Level
2.65	3	1.86	0.9	2.76	5

Program Outcome Level	Target Attainment
Level 1	0.5 - 1.0
Level 2	1.0 - 1.5
Level 3	1.5 - 2.0
Level 4	2.0 - 2.5
Level 5	2.5 - 3.0



Tuljaram Chaturchand College of Arts, Science & Commerce, Baramati (Autonomous)

Course and Program Outcome Attainment

Department of Chemistry

Post Graduate Program : M.Sc.Organic Chemistry

Sem	Course Code	Course Title	Total No.of Students	% of Students above 60	Level of Attainment ESE	Level in	above 60		40 % Attainment Level in	Attain ment of Course
				% in ESE		enditerm exam (I)	% in CIA	CIA	CIA exam (II)	(I+II)
III	CHO- 5305	SINGLE STAGE PREPARATIONS	38	97.37	3	1.8	92.11	3	1.2	3
	CHO- 5306	DOUBLE AND MULTI STAGE PREPARATIONS	38	97.37	3	1.8	84.21	3	1.2	3
	CHO- 5301	DESIGNING OF ORGANIC SYNTHESIS AND HETEROCYCLIC CHEMISTRY	38	100	3	1.8	39.47	1	0.4	2.2
	CHO- 5302	SPECTROSCOPIC METHODS IN STRUCTURE DETERMINATION	38	100	3	1.8	78.95	3	1.2	3
	CHO- 5303	ORGANIC STEREOCHEMISTRY – I AND ORGANIC REACTION MECHANISM	38	73.68	3	1.8	36.84	1	0.4	2.2
	CHO- 5304	PHOTOCHEMISTRY, FREE RADICALS AND PERICYCLIC REACTIONS	38	97.37	3	1.8	68.42	3	1.2	3
IV	CHO- 5401	CHEMISTRY OF NATURAL PRODUCTS- I	38	39.47	1	0.6	73.68	3	1.2	1.8
	CHO- 5402	ADVANCED SYNTHETIC ORGANIC CHEMISTRY	38	84.21	3	1.8	63.16	3	1.2	3
	CHO- 5403	BIOMOLECULES, ORGANIC CHEMISTRY OF DRUG DESIGN AND CHIRAL DRUGS	38	60.53	3	1.8	63.16	3	1.2	3
	CHO- 5404	ORGANIC STEREOCHEMISTRY – II AND ASYMMETRIC SYNTHESIS	38	42.11	2	1.2	78.95	3	1.2	2.4
	CHO- 5405	INNOVATIVE EXPERIMENTS IN ORGANIC CHEMISTRY	38	100	3	1.8	86.84	3	1.2	3
	CHO- 5406	PROJECT WORK	38	78.95	3	1.8	94.74	3	1.2	3
		Total	456	971.06	33	19.8	860.53	32	12.8	32.6
		Average	38	80.92	2.75	1.65	71.71	2.67	1.07	2.72

Levels of End Semester Examination				
Level 1	Below 40 % of students scoring more than average marks			
Level 2	2 40-59.99 % of students scored more than average marks			
Level 3	60 % and above students scoring more than average marks			
	Levels of Continuous Internal Assessment			
Level 1	Below 40 % of students scoring more than average marks			
Level 2	40-59.99 % of students scoring more than average marks			
Level 3	60 % and above students scoring more than average marks			

Average Attainment by Direct Method	Average Attainment by Indirect Method	70% of Average Attainment by direct method	30 % of Average Attainment by indirect method	Average	Attainment Level
2.72	3	1.9	0.9	2.8	5

Program Outcome Level	Target Attainment
Level 1	0.5 - 1.0
Level 2	1.0 - 1.5
Level 3	1.5 - 2.0
Level 4	2.0 - 2.5
Level 5	2.5 - 3.0



Tuljaram Chaturchand College of Arts, Science & Commerce, Baramati (Autonomous)

Course and Program Outcome Attainment

Department of Physics

Post Graduate Program : M.Sc.Physics

Sem	Course Code	Course Title	Total No.of Students	% of Students above 60 % in ESE	Level of Attainment ESE	60 % Attainment Level in endlterm exam (I)	% of Students above 60 % in CIA	Level of Attain ment CIA	40 % Attainment Level in CIA exam (II)	Attain ment of Course (I+II)
III	PHY5301	STATISTICAL PHYSICS	38	92.11	3	1.8	84.21	3	1.2	3
	PHY5302	SOLID STATE PHYSICS	38	97.37	3	1.8	86.84	3	1.2	3
	PHY5303(A)	PHYSICS OF THIN FILMS-I	38	100	3	1.8	92.11	3	1.2	3
	PHY5304(A)	ELECTRONIC INSTRUMENTATION-I	38	100	3	1.8	73.68	3	1.2	3
	PHY5305	SPECIAL LAB-I	38	94.74	3	1.8	92.11	3	1.2	3
	PHY5306	PROJECT-I	38	100	3	1.8	94.74	3	1.2	3
IV	PHY5401	NUCLEAR & PARTICLE PHYSICS	39	38.46	1	0.6	69.23	3	1.2	1.8
	PHY5402	MATERIAL SCIENCE	39	84.62	3	1.8	87.18	3	1.2	3
	PHY5403(A)	PHYSICS OF THIN FILMS-II	39	58.97	2	1.2	87.18	3	1.2	2.4
	PHY5404(A)	ELECTRONIC INSTRUMENTATION-II	39	69.23	3	1.8	82.05	3	1.2	3
	PHY5405	SPECIAL LAB-II	39	82.05	3	1.8	87.18	3	1.2	3
	PHY5406	PROJECT-II	39	84.62	3	1.8	87.18	3	1.2	3
		Total	462	1002.17	33	19.8	1023.69	36	14.4	34.2
		Average	38.5	83.51	2.75	1.65	85.31	3	1.2	2.85

	Levels of End Semester Examination				
Level 1	Below 40 % of students scoring more than average marks				
Level 2	40-59.99 % of students scored more than average marks				
Level 3	60 % and above students scoring more than average marks				
	Levels of Continuous Internal Assessment				
Level 1 Below 40 % of students scoring more than average marks					
Level 2	40-59.99 % of students scoring more than average marks				
Level 3	60 % and above students scoring more than average marks				

Average Attainment by Direct Method	Average Attainment by Indirect Method	70% of Average Attainment by direct method	30 % of Average Attainment by indirect method	Average	Attainment Level
2.85	3	2	0.9	2.9	5

Program Outcome Level	Target Attainment
Level 1	0.5 - 1.0
Level 2	1.0 - 1.5
Level 3	1.5 - 2.0
Level 4	2.0 - 2.5
Level 5	2.5 - 3.0



Tuljaram Chaturchand College of Arts, Science & Commerce, Baramati (Autonomous)

Course and Program Outcome Attainment

Department of Statistics


Post Graduate Program : M.Sc.Statistics

Sem	Course Code	Course Title	Total No.of Students	% of Students above 60 % in ESE	Level of Attainment ESE	60 % Attainment Level in endlterm exam (I)	% of Students above 60 % in CIA	Level of Attain ment CIA	40 % Attainment Level in CIA exam (II)	Attain ment of Course (I+II)
Ш	STAT5301	ASYMPTOTIC INFERENCE	47	57.45	2	1.2	23.4	1	0.4	1.6
	STAT5302	DESIGN AND ANALYSIS OF EXPERIMENTS	47	100	3	1.8	31.91	1	0.4	2.2
	STAT5303	TIME SERIES ANALYSIS	47	100	3	1.8	51.06	2	0.8	2.6
	STAT5304(A)	DATA MINING	47	100	3	1.8	65.96	3	1.2	3
	STAT5305	STATISTICS PRACTICAL-V	47	82.98	3	1.8	82.98	3	1.2	3
	STAT5306	STATISTICS PRACTICAL-VI	47	100	3	1.8	100	3	1.2	3
IV	STAT 5402	STATISTICAL PROCESS CONTROL	47	34.04	1	0.6	34.04	1	0.4	1
	STAT 5403	SURVIVAL ANALYSIS	47	53.19	2	1.2	74.47	3	1.2	2.4
	STAT5401	STOCHASTIC PROCESSES	47	51.06	2	1.2	95.74	3	1.2	2.4
	STAT5404(A)	ACTUARIAL STATISTICS	47	51.06	2	1.2	42.55	2	0.8	2
	STAT5405	STATISTICS PRACTICAL-VII	47	61.7	3	1.8	97.87	3	1.2	3
	STAT5406	PROJECT	47	100	3	1.8	100	3	1.2	3
		Total	564	891.48	30	18	799.98	28	11.2	29.2
		Average	47	74.29	2.5	1.5	66.67	2.33	0.93	2.43

	Levels of End Semester Examination				
Level 1	Below 40 % of students scoring more than average marks				
Level 2	40-59.99 % of students scored more than average marks				
Level 3	60 % and above students scoring more than average marks				
	Levels of Continuous Internal Assessment				
Level 1 Below 40 % of students scoring more than average marks					
Level 2	40-59.99 % of students scoring more than average marks				
Level 3	60 % and above students scoring more than average marks				

Average Attainment by Direct Method	Average Attainment by Indirect Method	70% of Average Attainment by direct method	30 % of Average Attainment by indirect method	Average	Attainment Level
2.43	3	1.7	0.9	2.6	5

Program Outcome Level	Target Attainment
Level 1	0.5 - 1.0
Level 2	1.0 - 1.5
Level 3	1.5 - 2.0
Level 4	2.0 - 2.5
Level 5	2.5 - 3.0



Tuljaram Chaturchand College of Arts, Science & Commerce, Baramati (Autonomous) Course and Program Outcome Attainment

Department of Zoology

Post Graduate Program : M.Sc.Zoology

Sem	Course Code	Course Title	Total No.of Students	% of Students above 60 % in ESE	Level of Attainment ESE	60 % Attainment Level in endīterm exam (I)	% of Students above 60 % in CIA	Level of Attain ment CIA	40 % Attainment Level in CIA exam (II)	Attain ment of Course (I+II)
III	ZOO5301A	ENTOMOLOGY-I	7	100	3	1.8	85.71	3	1.2	3
	Z005301B	ANIMAL PHYSIOLOGY-I	10	90	3	1.8	100	3	1.2	3
	ZOO5302	INSECT PHYSIOLOGY, BIOCHEMISTRY AND ECOLOGY	17	47.06	2	1.2	70.59	3	1.2	2.4
	ZOO5303	MAMMALIAN REPRODUCTIVE PHYSIOLOGY AND HISTOLOGY & HISTOCHEMISTRY	17	100	3	1.8	100	3	1.2	3
	ZOO5304	ECONOMIC ZOOLOGY	17	94.12	3	1.8	76.47	3	1.2	3
	ZOO5305A	ZOOLOGY PRACTICALS-1(BASED ON ZOO:5301A, ZOO:5302)	7	85.71	3	1.8	85.71	3	1.2	3
	ZOO5305B	ZOOLOGY PRACTICALS-1(BASED ON ZOO:5301B, ZOO:5302)	10	80	3	1.8	60	3	1.2	3
	ZOO5306	ZOOLOGY PRACTICALS-2(BASED ON ZOO:5303, ZOO:5304)	17	76.47	3	1.8	100	3	1.2	3
IV	ZOO 5402	IMMUNOLOGY & PARASITOLOGY	17	64.71	3	1.8	58.82	2	0.8	2.6
	ZOO 5403	PEST CONTROL & TOXICOLOGY	17	64.71	3	1.8	76.47	3	1.2	3
	ZOO5401A	ENTOMOLOGY-II	7	57.14	2	1.2	57.14	2	0.8	2
	ZOO5401B	ANIMAL PHYSIOLOGY-II	10	60	3	1.8	70	3	1.2	3
	ZOO5404	ENVIRONMENTAL BIOLOGY AND ANIMAL SYSTEMATICS & DIVERSITY	17	29.41	1	0.6	41.18	2	0.8	1.4
	ZOO5405A	ZOOLOGY PRACTICALS-1 (BASED ON ZOO:5401A, ZOO:5402,ZOO:5403, ZOO:5404)	7				42.86	2	0.8	0.8
	ZOO5405B	ZOOLOGY PRACTICALS-1 (BASED ON ZOO:5401B, ZOO:5402,ZOO:5403, ZOO:5404)	10	50	2	1.2	80	3	1.2	2.4
	ZOO5406	RESEARCH PROJECT, REVIEW OF LITERATURE AND SUMMER	17	11.76	1	0.6	23.53	1	0.4	1
		TRAINING/INDUSTRIAL TRAINING Total	204	1011.09	38	22.8	1128.48	42	16.8	39.6
		Average	12.75	63.19	2.38	1.43	70.53	2.62	1.05	2.47

	Levels of End Semester Examination				
Level 1	Below 40 % of students scoring more than average marks				
Level 2	2 40-59.99 % of students scored more than average marks				
Level 3	60 % and above students scoring more than average marks				
Levels of Continuous Internal Assessment					
Level 1	Below 40 % of students scoring more than average marks				
Level 2	Level 2 40-59.99 % of students scoring more than average marks				
Level 3	60 % and above students scoring more than average marks				

Average Attainment by Direct Method	Average Attainment by Indirect Method	70% of Average Attainment by direct method	30 % of Average Attainment by indirect method	Average	Attainment Level
2.47	3	1.73	0.9	2.63	5

Program Outcome Level	Target Attainment
Level 1	0.5 - 1.0
Level 2	1.0 - 1.5
Level 3	1.5 - 2.0
Level 4	2.0 - 2.5
Level 5	2.5 - 3.0



Tuljaram Chaturchand College of Arts, Science & Commerce, Baramati (Autonomous)

Course and Program Outcome Attainment

Department of Food Processing

Post Graduate Program: M.Voc. Food Processing

Sem	Course Code	Course Title	Total No.of Students	% of Students above 60 % in ESE	Level of Attainment ESE	60 % Attainment Level in enditerm exam (I)	% of Students above 60 % in CIA	Level of Attain ment CIA	40 % Attainment Level in CIA exam (II)	Attain ment of Course (I+II)
III	FPT-3.1 P	DAIRY PROCESSING TECHNOLOGY	19	100	3	1.8	100	3	1.2	3
	FPT-3.2 P	POST-HARVEST TECHNOLOGY	19	100	3	1.8	100	3	1.2	3
	FPT-3.3 P	STATISTICS AND RESEARCH METHODOLOGY	19	100	3	1.8	89.47	3	1.2	3
	FPT-3.4 P	INDUSTRIAL TRAINING/DISSERTATION PART-1	19	100	3	1.8				1.8
	FPT-301 T(A)	ELECTIVE-1: DAIRY PROCESSING TECHNOLOGY OR	19	100	3	1.8	100	3	1.2	3
	FPT-302 T	POST-HARVEST TECHNOLOGY	19	100	3	1.8	100	3	1.2	3
	FPT-303 T	FOOD SAFETY AND QUALITY MANAGEMENT	19	100	3	1.8	100	3	1.2	3
IV	FPT-4.1 P	SEMINAR BASED ON CASE STUDY	19	100	3	1.8	100	3	1.2	3
	FPT-4.2 P	INDUSTRIAL VISIT	19	100	3	1.8	100	3	1.2	3
	FPT-4.3 P	INDUSTRIAL TRAINING/DISSERTATION PART-2	19	100	3	1.8	100	3	1.2	3
		Total	190	1000	30	18	889.47	27	10.8	28.8
		Average	19	100	3	1.8	88.95	2.7	1.08	2.88

	Levels of End Semester Examination					
Level 1	Below 40 % of students scoring more than average marks					
Level 2	40-59.99 % of students scored more than average marks					
Level 3	el 3 60 % and above students scoring more than average marks					
Levels of Continuous Internal Assessment						
Level 1 Below 40 % of students scoring more than average marks						
Level 2	Level 2 40-59.99 % of students scoring more than average marks					
Level 3	60 % and above students scoring more than average marks					

Average Attainment by Direct Method	Average Attainment by Indirect Method	70% of Average Attainment by direct method	30 % of Average Attainment by indirect method	Average	Attainment Level
2.88	3	2.02	0.9	2.92	5

Program Outcome Level	Target Attainment
Level 1	0.5 - 1.0
Level 2	1.0 - 1.5
Level 3	1.5 - 2.0
Level 4	2.0 - 2.5
Level 5	2.5 - 3.0



Tuljaram Chaturchand College of Arts, Science & Commerce, Baramati (Autonomous)

Course and Program Outcome Attainment

Department of Journalism

Post Graduate Program: M.Voc. Journalism

Sem	Course Code	Course Title	Total No.of Students	% of Students above 60 % in ESE	Level of Attainment ESE	60 % Attainment Level in endlterm exam (I)	% of Students above 60 % in CIA	Level of Attain ment CIA	40 % Attainment Level in CIA exam (II)	Attain ment of Course (I+II)
III	MS 301B	DIGITAL JOURNALISM	5	100	3	1.8	100	3	1.2	3
	MS 302B	SOCIAL MEDIA MARKETING	5	40	2	1.2	100	3	1.2	2.4
	MS 303B	ADVERTISING	5	100	3	1.8	40	2	0.8	2.6
	MS 304B	GROUP PROJECT	5	100	3	1.8	80	3	1.2	3
	MS 305B	BROADCAST JOURNALISM	5	100	3	1.8	100	3	1.2	3
	MS 306B	DIGITAL CONTENT DEVELOPMENT	5	100	3	1.8	100	3	1.2	3
IV	MS 404B	INDUSTRIAL INTERNSHIP	5	100	3	1.8	100	3	1.2	3
	MS 405B	STUDY VISITS AND REPORT	5	100	3	1.8	20	1	0.4	2.2
	MS 406B	RESEARCH PROJECT/IN-DEPTH REPORTING	5	100	3	1.8	100	3	1.2	3
		Total	45	840	26	15.6	740	24	9.6	25.2
		Average	5	93.33	2.89	1.73	82.22	2.67	1.07	2.8

	Levels of End Semester Examination					
Level 1	Below 40 % of students scoring more than average marks					
Level 2	40-59.99 % of students scored more than average marks					
Level 3	el 3 60 % and above students scoring more than average marks					
Levels of Continuous Internal Assessment						
Level 1 Below 40 % of students scoring more than average marks						
Level 2	Level 2 40-59.99 % of students scoring more than average marks					
Level 3	60 % and above students scoring more than average marks					

Average Attainment by Direct Method	Average Attainment by Indirect Method	70% of Average Attainment by direct method	30 % of Average Attainment by indirect method	Average	Attainment Level
2.8	3	1.96	0.9	2.86	5

Program Outcome Level	Target Attainment
Level 1	0.5 - 1.0
Level 2	1.0 - 1.5
Level 3	1.5 - 2.0
Level 4	2.0 - 2.5
Level 5	2.5 - 3.0

